

LOKSABHA ANALYSIS 2019

Total winners

539

Total Votes

594,240,703

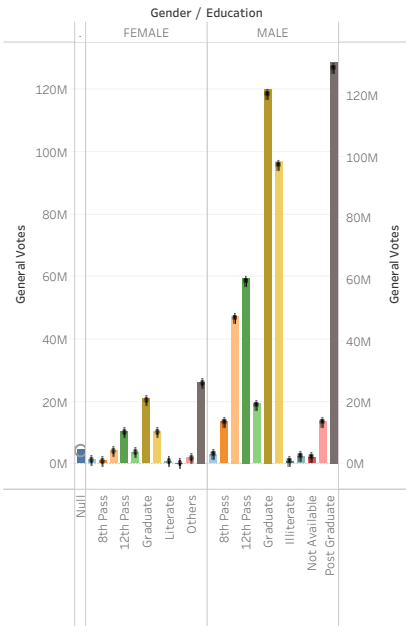
Total Criminal Cases

2,018

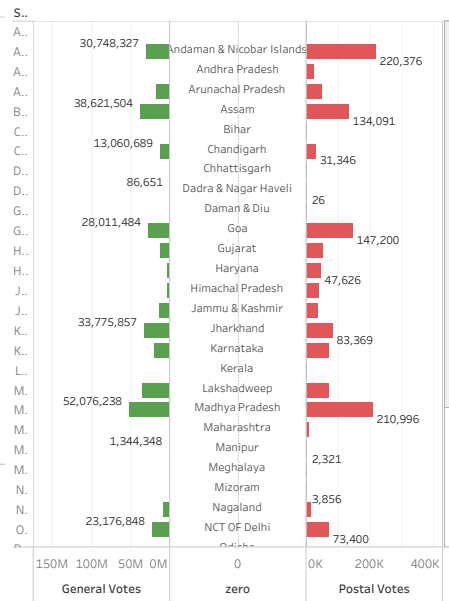
WINNERS BY CATEGORY AND EDUCATIONAL QUALIFICATIONS

Category	Null	5th Pass	8th Pass	10th Pa..	12th Pa..	Doctora..	Gradua..	Gradua..	Illiterate	Literate	Not Ava..	Others	Post Gr.
GENERAL	0	2	8	35	49	17	103	73	1	1	0	14	9
SC		1	3	8	10	6	18	12	0	1	0	1	2

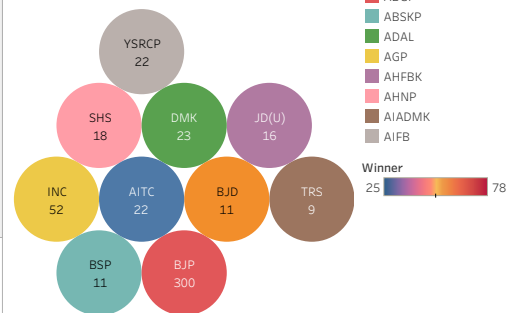
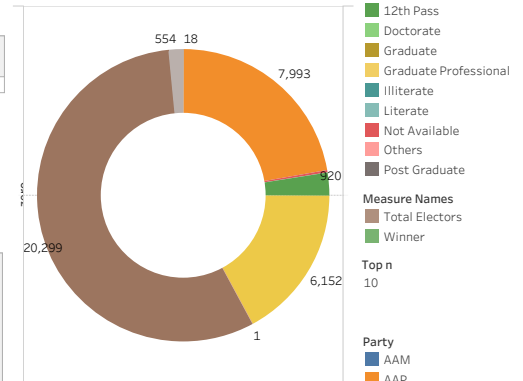
GENERAL VOTES WITH RESPECT TO QUALIFICATIONS AND GENDER



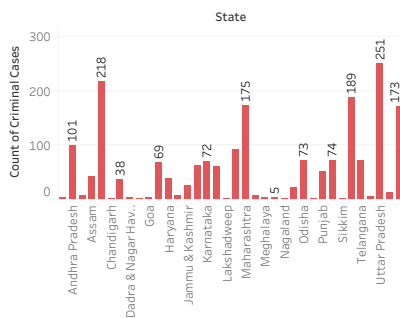
TOTAL POSTAL VOTES AND GENERAL VOTES BY STATE WISE



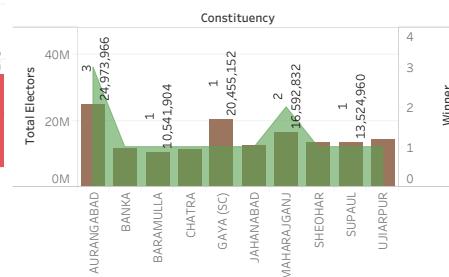
TOTAL POSTAL VOTES IN EACH PARTY



CRIMINAL CASES BY STATE WISE



TOTAL ELECTORALS AND TOTAL WINNERS IN EACH CONSTITUENCY



TOP 10 WINNER STATES

