

Cucumber Report

06-Aug-2025, 11:26:05 am

Start : Aug 06, 11:17:22.751 am

End : Aug 06, 11:26:05.667 am

Duration : 8 m 42.916 s

Features

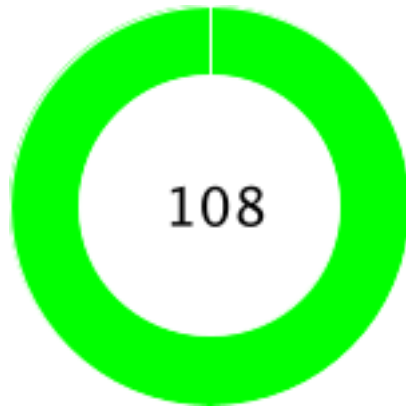
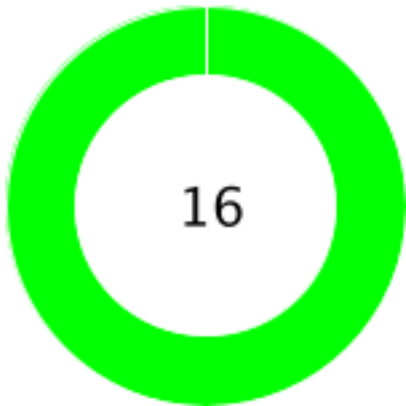
Scenarios

Steps

PASSED - 1
FAILED - 0
SKIPPED - 0

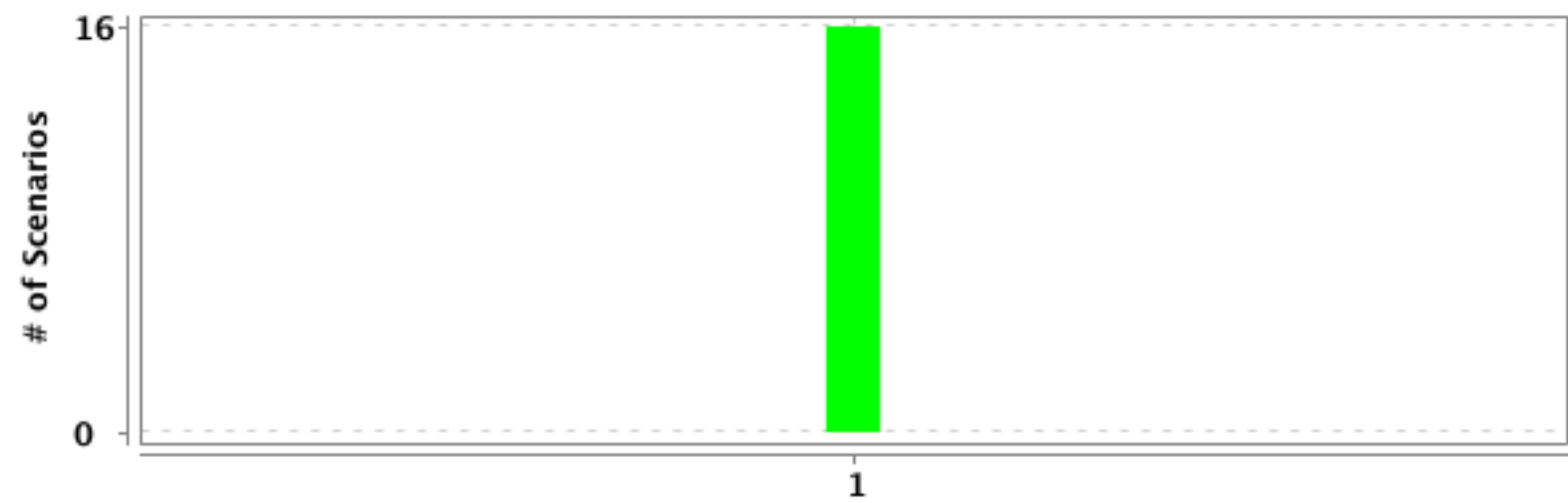
PASSED - 16
FAILED - 0
SKIPPED - 0

PASSED - 108
FAILED - 0
SKIPPED - 0

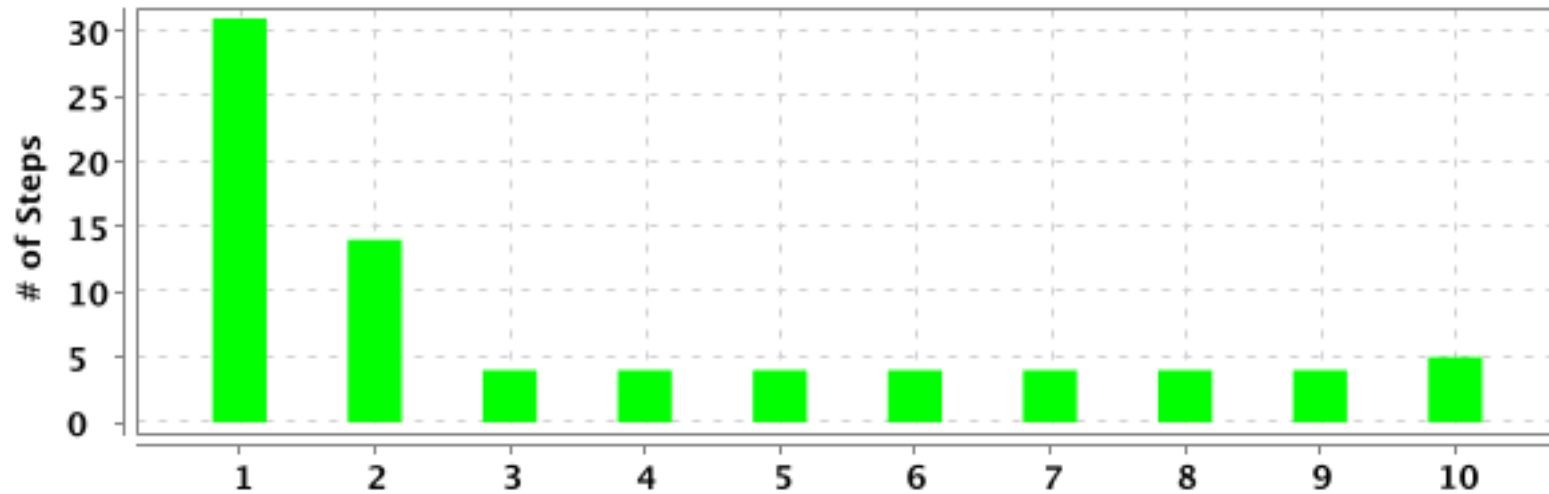


Feature		Scenario				Step			
Name	Duration	T	P	F	S	T	P	F	S
<u>Smoke Test for Role creation, Event creation, Stage Creation and Candidate Invite</u>	8 m 42.916 s	16	16	0	0	108	108	0	0

<i>TAG</i>	<i>Scenario</i>				<i>Feature</i>			
<i>Name</i>	<i>T</i>	<i>P</i>	<i>F</i>	<i>S</i>	<i>T</i>	<i>P</i>	<i>F</i>	<i>S</i>
@smoke	16	16	0	0	1	1	0	0

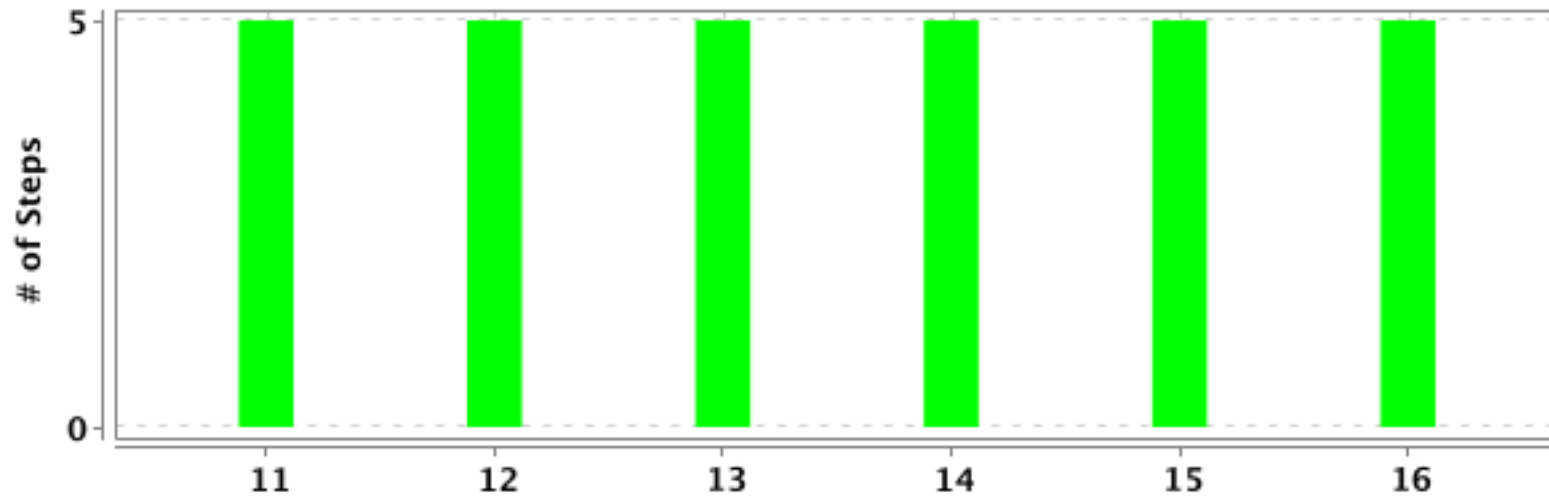


#	Feature Name	T	P	F	S	Duration
1	<u>Smoke Test for Role creation, Event creation, Stage Creation and Candidate Invite</u>	16	16	0	0	8 m 42.916 s



#	Feature Name	Scenario Name	T	P	F	S	Duration
1	<u>Smoke Test for Role creation, Event creation, Stage Creation and Candid *</u>	<u>Create a new role and event successfully</u>	31	31	0	0	1 m 13.473 s
2		<u>Invite candidate to the created event</u>	14	14	0	0	25.758 s
3		<u>Create "Screening" stage</u>	4	4	0	0	23.696 s
4		<u>Create "Test" stage</u>	4	4	0	0	25.727 s
5		<u>Create "Interview" stage</u>	4	4	0	0	25.444 s
6		<u>Create "Offline Interview" stage</u>	4	4	0	0	25.699 s
7		<u>Create "Offer" stage</u>	4	4	0	0	24.677 s
8		<u>Create "Onboarding" stage</u>	4	4	0	0	23.127 s
9		<u>Create "Others" stage</u>	4	4	0	0	23.338 s
10		<u>Create rule for "Eligibility Check" stage</u>	5	5	0	0	36.155 s

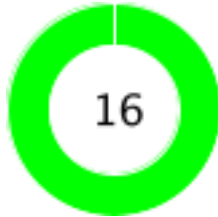

* The feature name and/or scenario name has been cropped to fit in the available space.



#	Feature Name	Scenario Name	T	P	F	S	Duration
11	<u>Smoke Test for Role creation, Event creation, Stage Creation and Candid *</u>	<u>Create rule for "Screening" stage</u>	5	5	0	0	35.890 s
12		<u>Create rule for "Test" stage</u>	5	5	0	0	35.700 s
13		<u>Create rule for "Interview" stage</u>	5	5	0	0	35.791 s
14		<u>Create rule for "Offline Interview" stage</u>	5	5	0	0	36.066 s
15		<u>Create rule for "Offer" stage</u>	5	5	0	0	35.817 s
16		<u>Create rule for "Onboarding" stage</u>	5	5	0	0	36.505 s

* The feature name and/or scenario name has been cropped to fit in the available space.

Smoke Test for Role creation, Event creation, Stage Creation and Candidate Invite

PASSED	DURATION - 8 m 42.916 s	Scenarios Total - 16 Pass - 16 Fail - 0 Skip - 0		Steps Total - 108 Pass - 108 Fail - 0 Skip - 0	
/ 11:17:22.751 am // 11:26:05.667 am /					

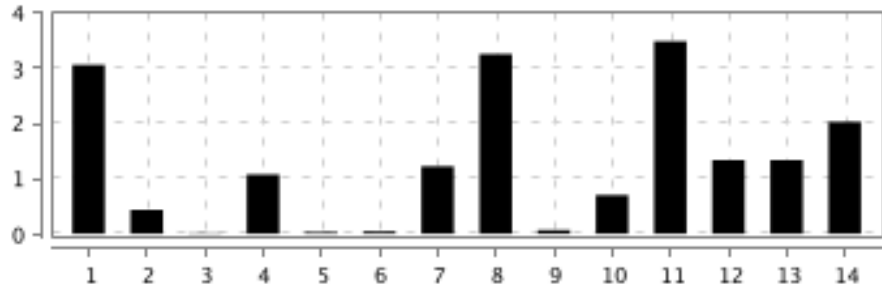

Create a new role and event successfully

<div><div>PASSED</div><div>DURATION - 1 m 13.473 s</div></div>	<div><div><div></div><div></div><div></div><div></div><div></div><div></div><div></div><div></div><div></div><div></div><div></div><div></div><div></div><div></div><div></div></div><div><div>1</div><div>2</div><div>3</div><div>4</div><div>5</div><div>6</div><div>7</div><div>8</div><div>9</div><div>10</div><div>11</div><div>12</div><div>13</div><div>14</div><div>15</div></div></div>	<div><div>Steps</div><div>Total - 31</div><div>Pass - 31</div><div>Fail - 0</div><div>Skip - 0</div></div> <div><div></div><div>31</div></div>
<div>/ 11:17:22.753 am // 11:18:36.226 am /</div>		
<div>Smoke Test for Role creation, Event creation, Stage Creation and Candidate Invite</div>		
<div>@smoke</div>		

#	Step / Hook Details	Status	Duration
1	Given I am on the Roles page	PASSED	1.354 s
2	When I click on the "New role" button	PASSED	0.404 s
3	And I enter role name "RRR Engineer"	PASSED	2.104 s
4	And I enter role type "Full Time"	PASSED	0.726 s
5	And I enter work mode as "Hybrid"	PASSED	0.720 s
6	And I enter country as "India"	PASSED	0.732 s
7	And I enter state as "Tamil Nadu"	PASSED	0.743 s
8	And I enter city as "Coimbatore"	PASSED	1.141 s
9	And I enter business unit as "uuhhd"	PASSED	0.573 s
10	And I click the "Save" button	PASSED	0.720 s
11	Then I should see a success message "Role created successfully"	PASSED	3.574 s
12	Then I am on the Event page	PASSED	3.397 s
13	When I click on the "New Event" button on Event page	PASSED	0.434 s
14	And I enter event title as "GG Campus Drive 0508202502"	PASSED	0.154 s
15	And I select event start date as "2026-08-28 12:30 PM"	PASSED	4.594 s

#	Step / Hook Details	Status	Duration
16	And I select event end date as "2026-08-29 12:00 PM"	PASSED	4.897 s
17	And I select registration start date as "2026-08-26 12:00 PM"	PASSED	4.886 s
18	And I select registration end date as "2026-08-27 12:00 PM"	PASSED	4.943 s
19	And I select job role as "RRR Engineer"	PASSED	1.229 s
20	And I enter work experience as "2"	PASSED	0.025 s
21	And I enter minimum salary as "300000"	PASSED	0.025 s
22	And I enter maximum salary as "600000"	PASSED	0.024 s
23	And I select event type as "In-Campus"	PASSED	2.003 s
24	And I select event category as "Technical"	PASSED	1.974 s
25	And I select email template as "Test Link"	PASSED	2.573 s
26	And I select registration form as "demo Copy"	PASSED	1.993 s
27	And I select institution Name as "AAA COLLEGE OF ENGINEERING AND TECHNOLOGY, SIR VISHVESHWARIAH INSTITUE OF SCIENCE AND TECHNOLOGY"	PASSED	14.731 s
28	And I enter institution address as "AddreRRRRRRRRRs"	PASSED	0.060 s
29	And I submit the event	PASSED	0.236 s
30	Then I should see event created successfully message	PASSED	1.552 s
31	Then I search and verify event "GG Campus Drive 0508202502" is visible	PASSED	2.284 s

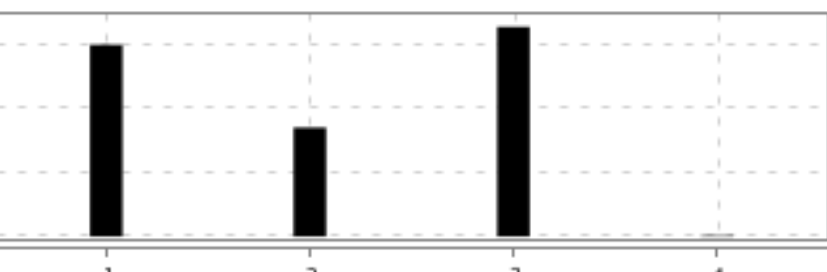

Invite candidate to the created event

PASSED	DURATION - 25.758 s		<div>Steps</div> <div>Total - 14</div> <div>Pass - 14</div> <div>Fail - 0</div> <div>Skip - 0</div>	
/ 11:18:36.233 am // 11:19:01.991 am /				
Smoke Test for Role creation, Event creation, Stage Creation and Candidate Invite				
@smoke				

#	Step / Hook Details	Status	Duration
1	Given I am on the Canditate page	PASSED	3.064 s
2	And I click on Invite Candidate button	PASSED	0.435 s
3	And I select "Single-Invite" as option	PASSED	0.011 s
4	And I enter First name as "Naveen Kumar"	PASSED	1.072 s
5	And I enter Last name as "S"	PASSED	0.032 s

#	Step / Hook Details	Status	Duration
6	And I enter Email Id as "naveen+02@examly.in"	PASSED	0.045 s
7	And I select Gender as "Male"	PASSED	1.225 s
8	And I enter Date of birth as "24-02-2003"	PASSED	3.256 s
9	And I enter mobile number as "8855885548"	PASSED	0.068 s
10	And I select Event category as "Technical"	PASSED	0.699 s
11	And I select Event name as "GG Campus Drive 0508202502"	PASSED	3.491 s
12	And I select Source type as "Data"	PASSED	1.337 s
13	And I select Source name as "Linkedin"	PASSED	1.336 s
14	Then I click Send Invite button	PASSED	2.029 s

Create "Screening" stage

PASSED	DURATION - 23.696 s		<div>Steps</div> <div>Total - 4</div> <div>Pass - 4</div> <div>Fail - 0</div> <div>Skip - 0</div>	
/ 11:19:01.996 am // 11:19:25.692 am /				
Smoke Test for Role creation, Event creation, Stage Creation and Candidate Invite				
@smoke				

#	Step / Hook Details	Status	Duration
1	Given I am inside the event page for "GG Campus Drive 0508202502"	PASSED	6.037 s
2	And I navigate to "Stages" tab in the event	PASSED	3.428 s
3	And I create a "Screening" stage named "Screening" with dropdown "Document form"	PASSED	6.604 s
4	Then I should see a success message for stage creation	PASSED	0.028 s

Create "Test" stage

<div>PASSED</div> <div>DURATION - 25.727 s</div>	<div><table><thead><tr><th>Step</th><th>Duration (s)</th></tr></thead><tbody><tr><td>1</td><td>6.037</td></tr><tr><td>2</td><td>3.536</td></tr><tr><td>3</td><td>8.507</td></tr><tr><td>4</td><td>0.014</td></tr></tbody></table></div>	Step	Duration (s)	1	6.037	2	3.536	3	8.507	4	0.014	<div>Steps</div> <div>Total - 4</div> <div>Pass - 4</div> <div>Fail - 0</div> <div>Skip - 0</div>	<div><div>4</div></div>
Step		Duration (s)											
1		6.037											
2		3.536											
3	8.507												
4	0.014												
<div>/ 11:19:25.696 am // 11:19:51.423 am /</div>													
<div>Smoke Test for Role creation, Event creation, Stage Creation and Candidate Invite</div>													
<div>@smoke</div>													

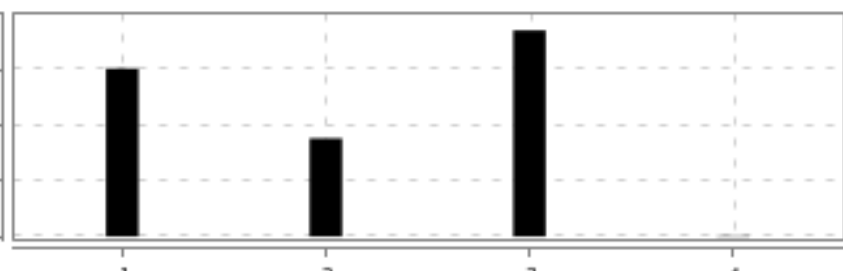

#	Step / Hook Details	Status	Duration
1	Given I am inside the event page for "GG Campus Drive 0508202502"	PASSED	6.037 s
2	And I navigate to "Stages" tab in the event	PASSED	3.536 s
3	And I create a "Test" stage named "Test" with dropdown "Aptitude Assessment" and link "Test 1"	PASSED	8.507 s
4	Then I should see a success message for stage creation	PASSED	0.014 s

Create "Interview" stage

<div>PASSED</div> <div>DURATION - 25.444 s</div>	<table border="1"><thead><tr><th>Step</th><th>Duration (s)</th></tr></thead><tbody><tr><td>1</td><td>6.085</td></tr><tr><td>2</td><td>3.502</td></tr><tr><td>3</td><td>7.426</td></tr><tr><td>4</td><td>0.028</td></tr></tbody></table>	Step	Duration (s)	1	6.085	2	3.502	3	7.426	4	0.028	<div>Steps</div> <div>Total - 4</div> <div>Pass - 4</div> <div>Fail - 0</div> <div>Skip - 0</div>	
Step		Duration (s)											
1		6.085											
2		3.502											
3	7.426												
4	0.028												
<div>/ 11:19:51.427 am // 11:20:16.871 am /</div>													
<div>Smoke Test for Role creation, Event creation, Stage Creation and Candidate Invite</div>													
<div>@smoke</div>													

#	Step / Hook Details	Status	Duration
1	Given I am inside the event page for "GG Campus Drive 0508202502"	PASSED	6.085 s
2	And I navigate to "Stages" tab in the event	PASSED	3.502 s
3	And I create a "Interview" stage named "Interview" with dropdown "Feed back form" and link "Interview -1"	PASSED	7.426 s
4	Then I should see a success message for stage creation	PASSED	0.028 s

Create "Offline Interview" stage

<div>PASSED</div>	<div>DURATION - 25.699 s</div>	<div><table><thead><tr><th>Step</th><th>Duration (s)</th></tr></thead><tbody><tr><td>1</td><td>6.042</td></tr><tr><td>2</td><td>3.533</td></tr><tr><td>3</td><td>7.418</td></tr><tr><td>4</td><td>0.026</td></tr></tbody></table></div>	Step	Duration (s)	1	6.042	2	3.533	3	7.418	4	0.026	<div>Steps</div> <div>Total - 4</div> <div>Pass - 4</div> <div>Fail - 0</div> <div>Skip - 0</div>	<div></div>
Step	Duration (s)													
1	6.042													
2	3.533													
3	7.418													
4	0.026													
<div>/ 11:20:16.875 am // 11:20:42.574 am /</div>														
<div>Smoke Test for Role creation, Event creation, Stage Creation and Candidate Invite</div>														
<div>@smoke</div>														

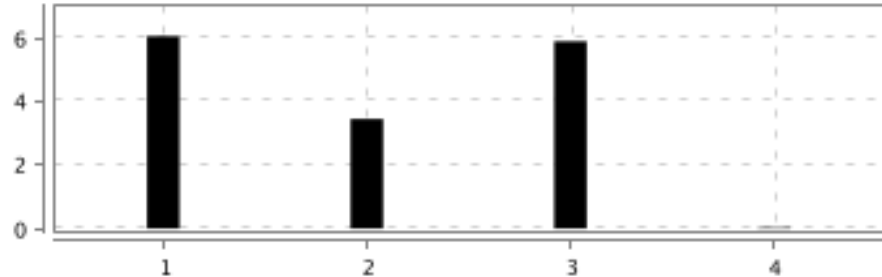

#	Step / Hook Details	Status	Duration
1	Given I am inside the event page for "GG Campus Drive 0508202502"	PASSED	6.042 s
2	And I navigate to "Stages" tab in the event	PASSED	3.533 s
3	And I create a "Offline Interview" stage named "Offline Interview" with dropdown "Feed back form" and link "Offline interview"	PASSED	7.418 s
4	Then I should see a success message for stage creation	PASSED	0.026 s

Create "Offer" stage

<div>PASSED</div>	<div>DURATION - 24.677 s</div>	<div><table><thead><tr><th>Step</th><th>Duration (s)</th></tr></thead><tbody><tr><td>1</td><td>6.011</td></tr><tr><td>2</td><td>3.452</td></tr><tr><td>3</td><td>7.418</td></tr><tr><td>4</td><td>0.028</td></tr></tbody></table></div>	Step	Duration (s)	1	6.011	2	3.452	3	7.418	4	0.028	<div>Steps</div> <div>Total - 4</div> <div>Pass - 4</div> <div>Fail - 0</div> <div>Skip - 0</div>	<div><div>4</div></div>
Step	Duration (s)													
1	6.011													
2	3.452													
3	7.418													
4	0.028													
<div>/ 11:20:42.577 am // 11:21:07.254 am /</div>														
<div>Smoke Test for Role creation, Event creation, Stage Creation and Candidate Invite</div>														
<div>@smoke</div>														

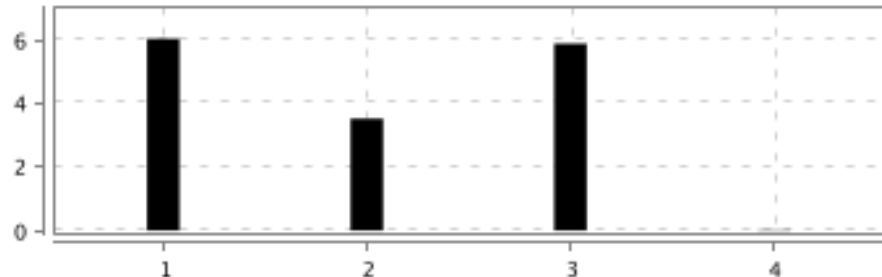

#	Step / Hook Details	Status	Duration
1	Given I am inside the event page for "GG Campus Drive 0508202502"	PASSED	6.011 s
2	And I navigate to "Stages" tab in the event	PASSED	3.452 s
3	And I create a "Offer" stage named "Offer" with dropdown "offer_form" and link "Job Offer Mail"	PASSED	7.418 s
4	Then I should see a success message for stage creation	PASSED	0.028 s

Create "Onboarding" stage

PASSED	DURATION - 23.127 s		Steps Total - 4 Pass - 4 Fail - 0 Skip - 0				
/ 11:21:07.258 am // 11:21:30.385 am /							
Smoke Test for Role creation, Event creation, Stage Creation and Candidate Invite							
@smoke							

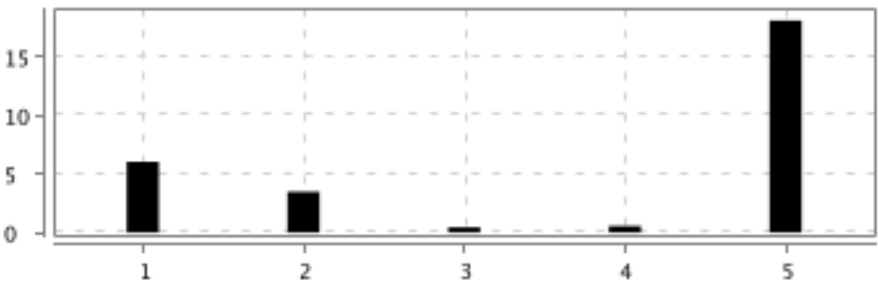

#	Step / Hook Details	Status	Duration
1	Given I am inside the event page for "GG Campus Drive 0508202502"	PASSED	6.052 s
2	And I navigate to "Stages" tab in the event	PASSED	3.446 s
3	And I create a "Onboarding" stage named "Onboarding"	PASSED	5.892 s
4	Then I should see a success message for stage creation	PASSED	0.029 s

Create "Others" stage

<div>PASSED</div>	<div>DURATION - 23.338 s</div>	<div></div>	<div><div>Steps</div><div>Total - 4</div><div>Pass - 4</div><div>Fail - 0</div><div>Skip - 0</div></div>	<div></div>
<div>/ 11:21:30.388 am // 11:21:53.726 am /</div>				
<div>Smoke Test for Role creation, Event creation, Stage Creation and Candidate Invite</div>				
<div>@smoke</div>				

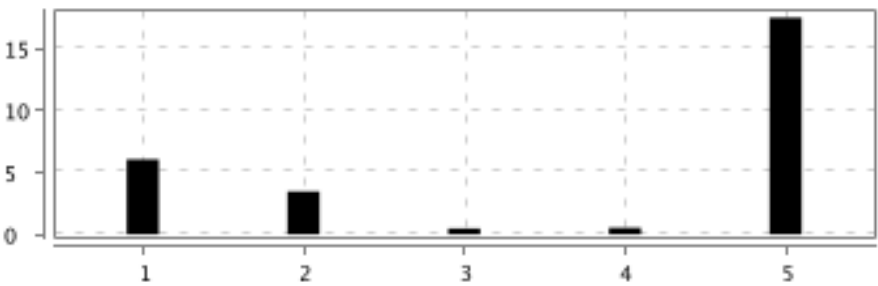

#	Step / Hook Details	Status	Duration
1	Given I am inside the event page for "GG Campus Drive 0508202502"	PASSED	6.033 s
2	And I navigate to "Stages" tab in the event	PASSED	3.524 s
3	And I create a "Others" stage named "Others"	PASSED	5.878 s
4	Then I should see a success message for stage creation	PASSED	0.026 s

Create rule for "Eligibility Check" stage

<div>PASSED</div>	<div>DURATION - 36.155 s</div>	<div></div>	<div>Steps</div> <div>Total - 5</div> <div>Pass - 5</div> <div>Fail - 0</div> <div>Skip - 0</div>	<div></div>
<div>/ 11:21:53.730 am // 11:22:29.885 am /</div>				
<div>Smoke Test for Role creation, Event creation, Stage Creation and Candidate Invite</div>				
<div>@smoke</div>				

#	Step / Hook Details	Status	Duration
1	Given I am inside the event page for "GG Campus Drive 0508202502"	PASSED	6.046 s
2	And I navigate to "Stages" tab in the event	PASSED	3.484 s
3	And I click on "Eligibility Check" stage	PASSED	0.454 s
4	And I click on "Rules" tab button	PASSED	0.551 s
5	When I create a rule with the following parameters:	PASSED	18.098 s
	when Candidate Form Submit		
	conditionType all		
	positiveActions Send Email		
	positiveTemplate Interview -2		

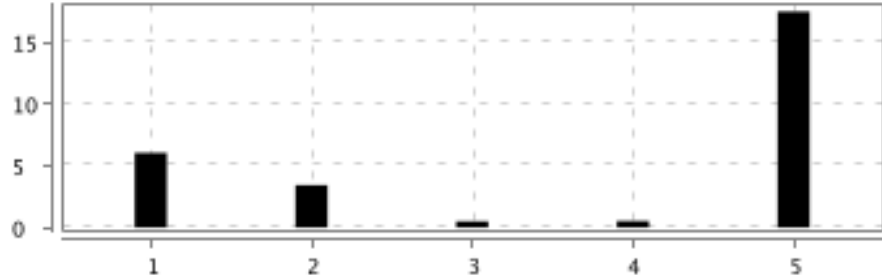

Create rule for "Screening" stage

<div>PASSED</div> <div>DURATION - 35.890 s</div>	<div></div>	<div>Steps</div> <div>Total - 5</div> <div>Pass - 5</div> <div>Fail - 0</div> <div>Skip - 0</div>	<div></div>
<div>/ 11:22:29.887 am // 11:23:05.777 am /</div>			
<div>Smoke Test for Role creation, Event creation, Stage Creation and Candidate Invite</div>			
<div>@smoke</div>			

#	Step / Hook Details	Status	Duration
1	Given I am inside the event page for "GG Campus Drive 0508202502"	PASSED	6.045 s
2	And I navigate to "Stages" tab in the event	PASSED	3.453 s
3	And I click on "Screening" stage	PASSED	0.482 s
4	And I click on "Rules" tab button	PASSED	0.539 s

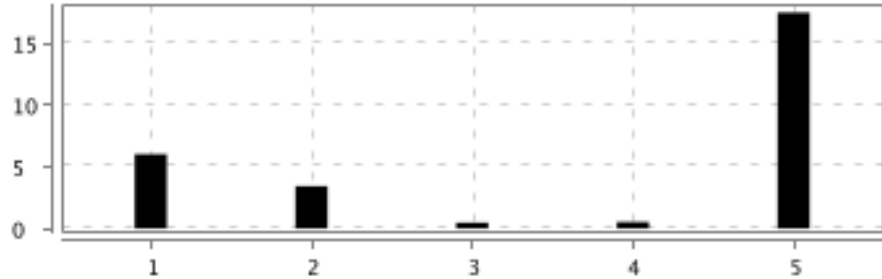

#	Step / Hook Details	Status	Duration
5	When I create a rule with the following parameters:		PASSED 17.481 s
	when	Candidate Document Submit	
	conditionType	all	
	positiveActions	Send Email	
	positiveTemplate	Documentation Submit Request Mail -dev	

Create rule for "Test" stage

PASSED	DURATION - 35.700 s		Steps Total - 5 Pass - 5 Fail - 0 Skip - 0	
/ 11:23:05.779 am // 11:23:41.479 am /				
Smoke Test for Role creation, Event creation, Stage Creation and Candidate Invite				
@smoke				

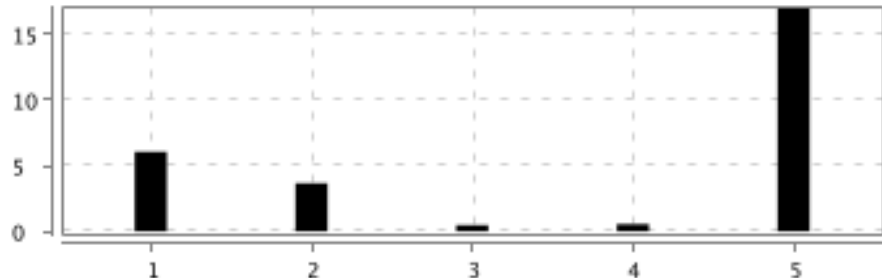

#	Step / Hook Details	Status	Duration	
1	Given I am inside the event page for "GG Campus Drive 0508202502"	PASSED	6.047 s	
2	And I navigate to "Stages" tab in the event	PASSED	3.440 s	
3	And I click on "Test" stage	PASSED	0.491 s	
4	And I click on "Rules" tab button	PASSED	0.537 s	
5	When I create a rule with the following parameters:	PASSED	17.471 s	
	when			Candidate Test Submit
	conditionType			all
	positiveActions			Send Email
	positiveTemplate			Test Link Mail -dev

Create rule for "Interview" stage

<div>PASSED</div> <div>DURATION - 35.791 s</div>		<div>Steps</div> <div>Total - 5</div> <div>Pass - 5</div> <div>Fail - 0</div> <div>Skip - 0</div>	
<div>/ 11:23:41.481 am // 11:24:17.272 am /</div>			
<div>Smoke Test for Role creation, Event creation, Stage Creation and Candidate Invite</div>			
<div>@smoke</div>			

#	Step / Hook Details	Status	Duration
1	Given I am inside the event page for "GG Campus Drive 0508202502"	PASSED	6.027 s
2	And I navigate to "Stages" tab in the event	PASSED	3.421 s
3	And I click on "Interview" stage	PASSED	0.481 s
4	And I click on "Rules" tab button	PASSED	0.539 s
5	When I create a rule with the following parameters:	PASSED	17.468 s
	when		
	conditionType		
	positiveActions		
	positiveTemplate		

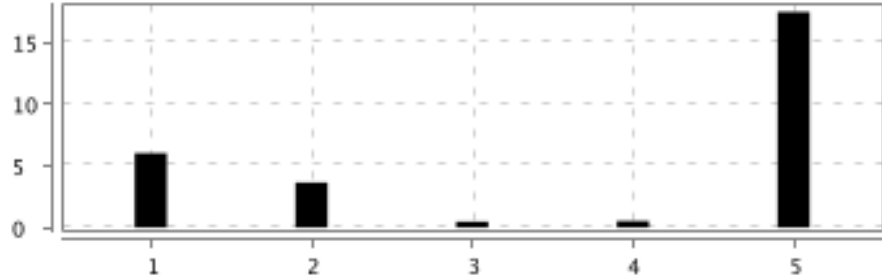

Create rule for "Offline Interview" stage

<div>PASSED</div>	<div>DURATION - 36.066 s</div>		<div>Steps</div> <div>Total - 5</div> <div>Pass - 5</div> <div>Fail - 0</div> <div>Skip - 0</div>	
/ 11:24:17.274 am // 11:24:53.340 am /				
Smoke Test for Role creation, Event creation, Stage Creation and Candidate Invite				
@smoke				

#	Step / Hook Details	Status	Duration
1	Given I am inside the event page for "GG Campus Drive 0508202502"	PASSED	6.054 s
2	And I navigate to "Stages" tab in the event	PASSED	3.677 s
3	And I click on "Offline Interview" stage	PASSED	0.480 s
4	And I click on "Rules" tab button	PASSED	0.537 s

#	Step / Hook Details	Status	Duration	
5	When I create a rule with the following parameters:	PASSED	16.966 s	
	when			Candidate Feedback Submit
	conditionType			all
	positiveActions			Send Email
	positiveTemplate			Offline Interview Invitation Mail -dev

Create rule for "Offer" stage

PASSED	DURATION - 35.817 s		Steps Total - 5 Pass - 5 Fail - 0 Skip - 0	
/ 11:24:53.342 am // 11:25:29.159 am /				
Smoke Test for Role creation, Event creation, Stage Creation and Candidate Invite				
@smoke				

#	Step / Hook Details	Status	Duration	
1	Given I am inside the event page for "GG Campus Drive 0508202502"	PASSED	6.025 s	
2	And I navigate to "Stages" tab in the event	PASSED	3.639 s	
3	And I click on "Offer" stage	PASSED	0.482 s	
4	And I click on "Rules" tab button	PASSED	0.537 s	
5	When I create a rule with the following parameters:	PASSED	17.446 s	
	when			Candidate Move Stage
	conditionType			all
	positiveActions			Send Email
	positiveTemplate			Job Offer Mail -dev

Create rule for "Onboarding" stage

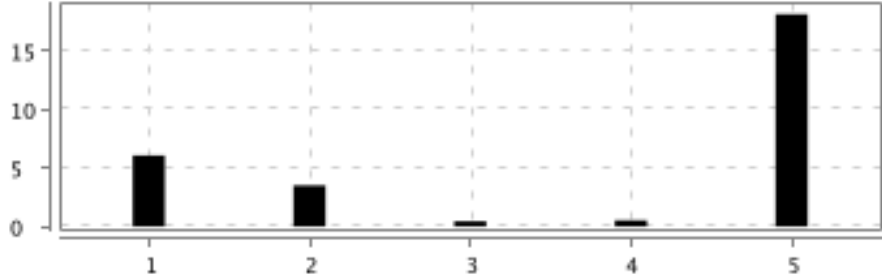
PASSED

DURATION - 36.505 s

/ 11:25:29.162 am // 11:26:05.667 am /

Smoke Test for Role creation, Event creation, Stage Creation and Candidate Invite

@smoke



Step	Duration (s)
1	6.062
2	3.512
3	0.458
4	0.537
5	18.131


Steps

Total - 5

Pass - 5

Fail - 0

Skip - 0



#	Step / Hook Details	Status	Duration
1	Given I am inside the event page for "GG Campus Drive 0508202502"	PASSED	6.062 s
2	And I navigate to "Stages" tab in the event	PASSED	3.512 s
3	And I click on "Onboarding" stage	PASSED	0.458 s
4	And I click on "Rules" tab button	PASSED	0.537 s
5	When I create a rule with the following parameters:	PASSED	18.131 s
	when		
	conditionType		
	positiveActions		
	positiveTemplate		