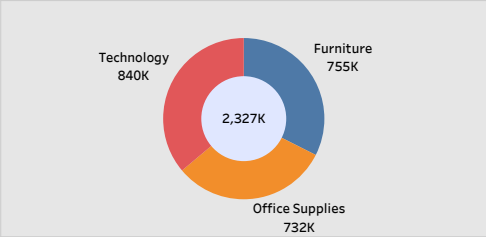


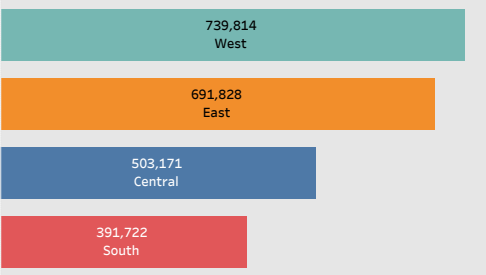
Card chart

| Sales  | Profit | Discount | Quanti.. |
|--------|--------|----------|----------|
| 2,327K | 292K   | 1,583.99 | 38,654   |

Donut chart



Bar chart



Sales Dashboard

- Region
- ☒ Central
  - ☒ East
  - ☒ South
  - ☒ West

- Segment
- ☒ Consumer
  - ☒ Corporate
  - ☒ Home Office

- Year of Order Date
- ☒ 2021
  - ☒ 2022
  - ☒ 2023
  - ☒ 2024

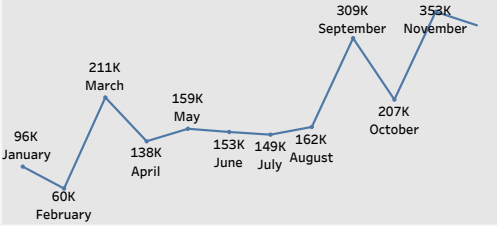
- Category
- ☒ Furniture
  - ☒ Office Supplies
  - ☒ Technology

- Ship Mode
- ☒ First Class
  - ☒ Same Day
  - ☒ Second Class
  - ☒ Standard Class

Navigation

Download PDF

line chart



Map

