

CSCI 1100: Web Page Project

Instructions to Host Web Page on Github

Hello All, as you might remember, we created a github account in the first week of the lab. We are going to use that account for uploading our web project on github. Have all your web project files ready before you start following this document. You will need all your images, html files and any other files that your webpage needs. Let's begin.

Step 1:

Sign in into your Github account. Click on New repository on the top right corner.

Step 2:

Name your repository as follows, note this has to be followed strictly for your webpage to be hosted by Github.

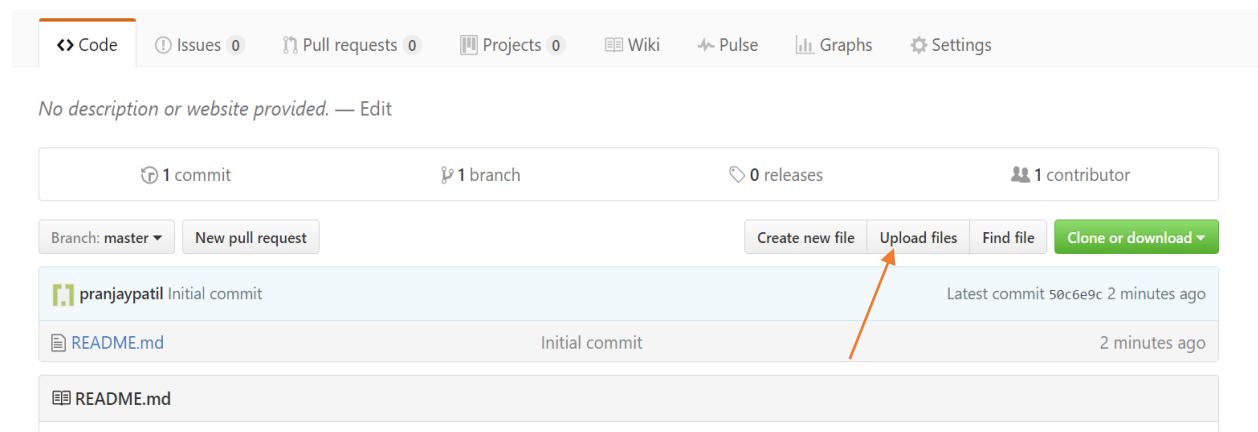
Repository Name: <username>.github.io

Fill in <username> with your username. Don't include the angle brackets.

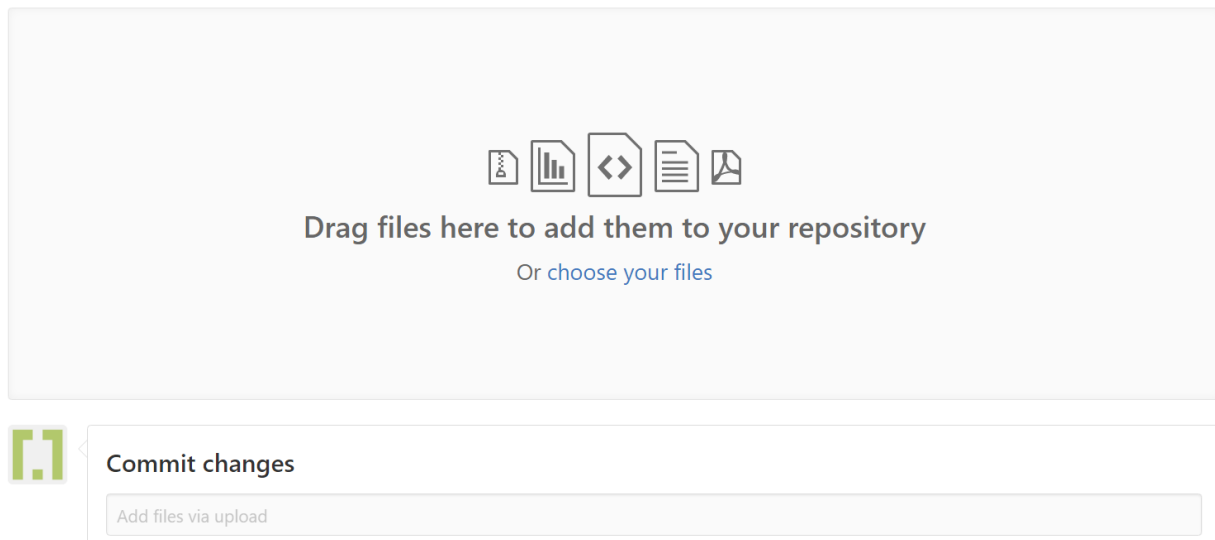
For example, **johndoe.github.io**, note the dots they have to be present. Keep the other options on the page to default. Be sure to select the option that says "Initialize this repository with a README". Also be sure that the repository is public. Click **Create Repository**.

Step 3:

Once you click on Create Repository, you should see a page like this,



Here, click on upload files. You will see a page like this,



Drag or upload **all** of your project files including any images. Add a message in the text box below commit changes that tells what you have added like for example, **added index.html**.

Click on **Commit changes**.

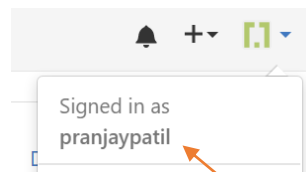
You are all done! Visit <username>.github.io from your web browser. As always, change <username> with your username. Your website is now live. If you don't see your website, wait for some time like say an hour and try to access it again. But it usually goes live in minutes.

Best of Luck!

Question: Where to find your username?

Answer: On top right corner

Note on project submission:



Please note that as the project instructions say, in addition to Github we need all your files (images, html, etc.) and the URL of the website to be formally submitted to eLC for evaluation. The URL can be in a text file. Please also note that the repository on Github has to have index.html with the name exactly typed as index.html (all in small caps) or else it might not show up as a web page, check this by visiting your website once before you submit.