

Credit Card Transaction Report

Q4

Q3

Q2

Q1

Week_Start_Date

All



Total Revenue

57M

Total Interest

8.0M

Transaction Amount

46M

Transaction Count

667K

Card_Category

Revenue

Interest_Earned

Annual_Fees

Blue

4,71,88,612

6614172.6

2733690

Gold

25,33,682

384755.2

57565

Platinum

11,35,608

161629.1

20665

Silver

56,59,109

821923.0

189590

Total

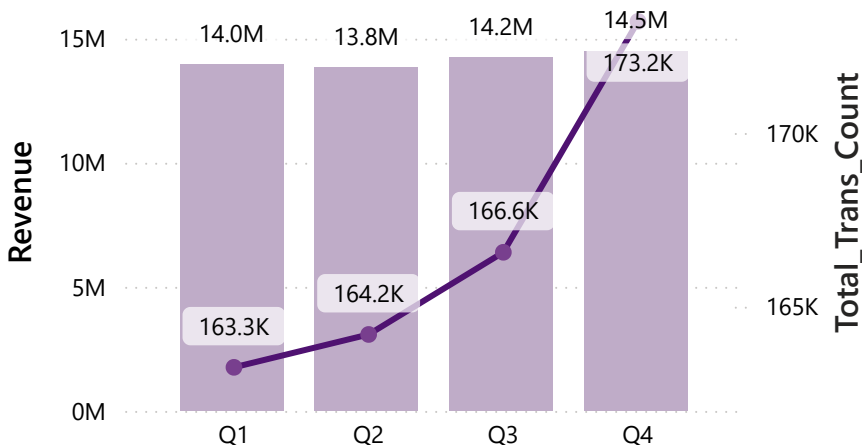
5,65,17,011

7982479.8

3001510

Revenue and Total_Trans_Count by Qtr

Revenue Total_Trans_Count



F

M

Low

Med

High

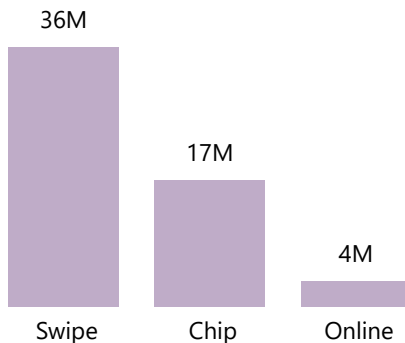
Blue

Gold

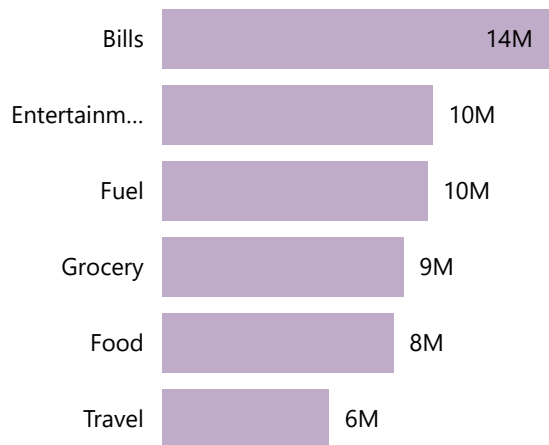
Plat...

Silver

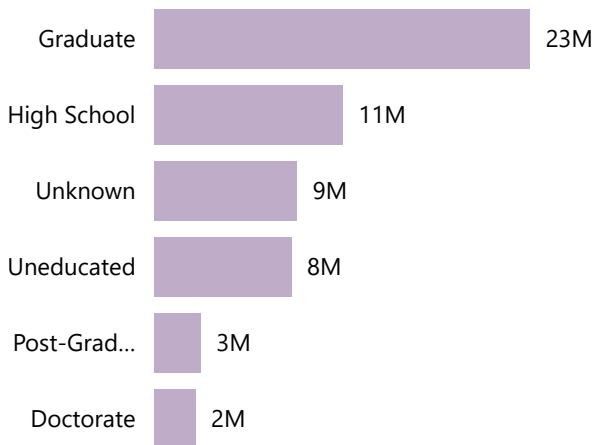
Revenue by Use Chip



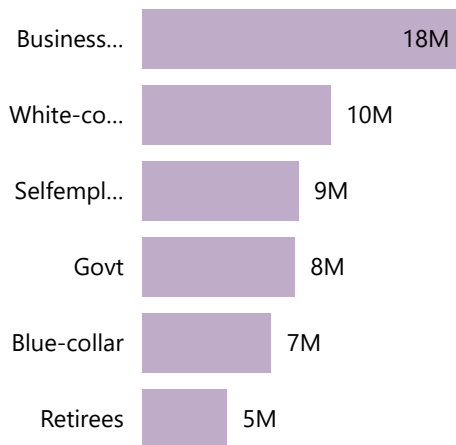
Revenue by Expense Type



Revenue by Education Level



Revenue by Customer Job



Revenue by Card Category

