

INDIA ROAD ACCIDENT ANALYSIS

Road Surface Condition

All

Weather Conditions

All

Total CY Casualties
132.0K
-10.5%

Total CY Accid
98.7K
-10.5%

CY Fatal Casualties
1.1K
-34.6%

CY Serious Casualties
13.4K
-12.3%

CY Slight Casualties
97.6K
-10.2%



AGRICULTURAL
263



BIKE
10850



BUS
4470



CAR
104702

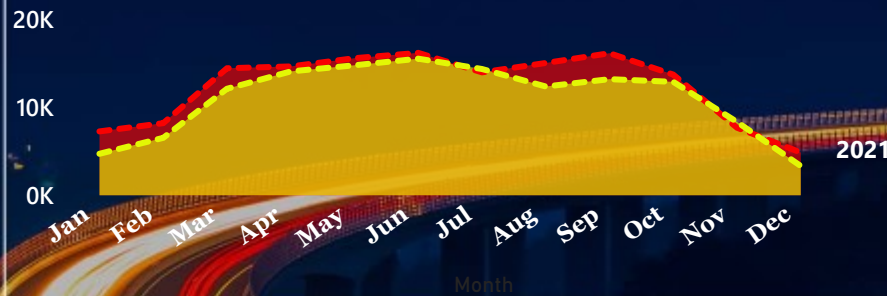


OTHER
983

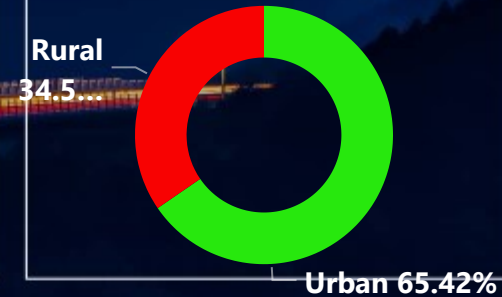


VAN
10708

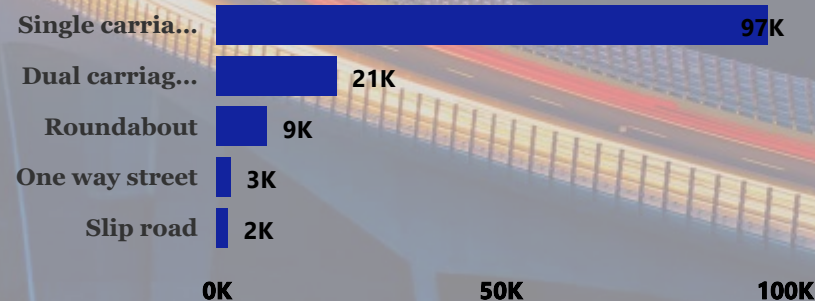
CY CASUALTIES VS PY CASUALTIES MONTHLY TREND



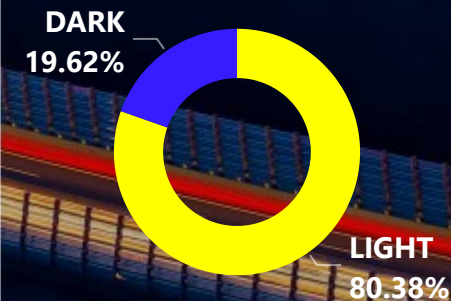
CY CASUALTIES BY URBAN AND RURAL



CY CASUALTIES BY ROAD TYPE



CY CASUALTIES BY LIGHT CONDITION



CASUALTIES BY LOCATION

