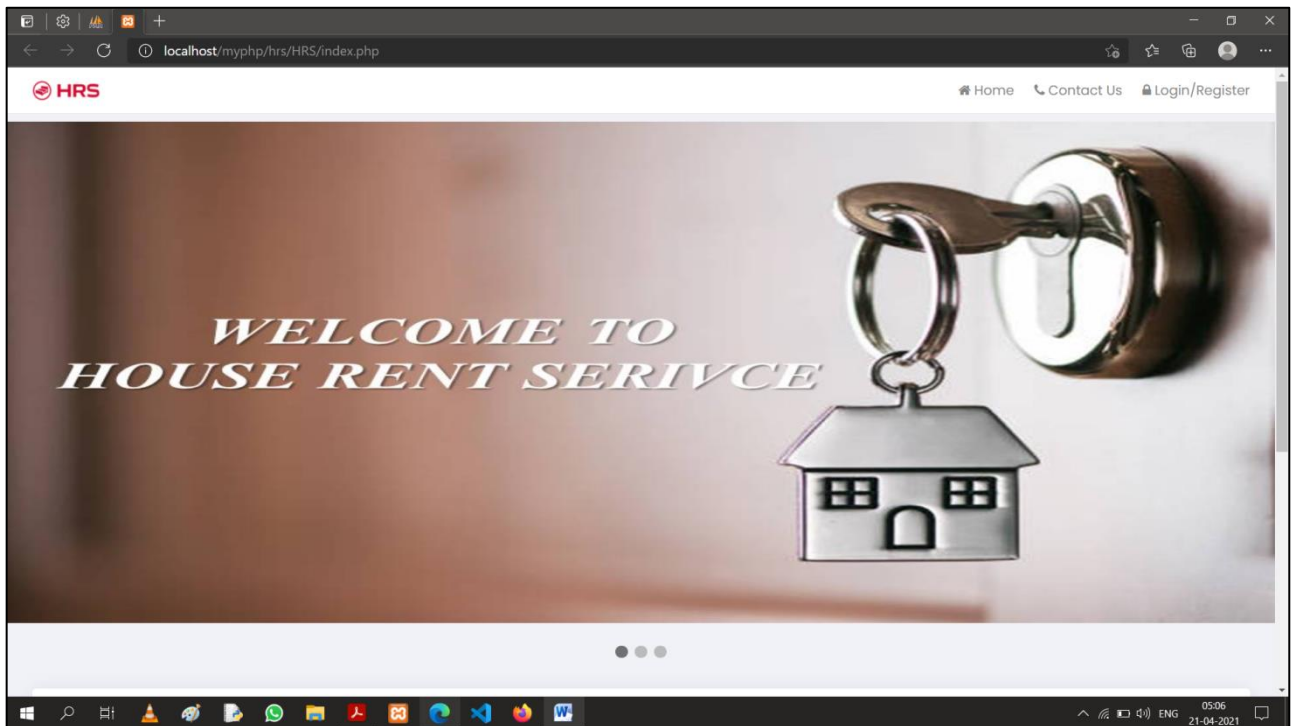


## Sample Screens

### Home Page



## Login Page

The screenshot displays a web browser window with the address bar showing `localhost/myphp/hrs/HRS/login.php`. The page features a dark gray background with a white login form centered. The form is titled "Login Form" and includes a "Login" button and a "Signup" button. Below these buttons are radio buttons for "User" (selected) and "Admin". The form contains input fields for "Username" and "Password", a "Forgot password?" link, and a "Login" button. At the bottom of the form, it says "Not a user? [Signup now](#)". The browser's taskbar at the bottom shows various application icons and the system clock indicating 05:07 on 21-04-2021.

Copyright © 2021 House Rent Service

## SignUp Page

The screenshot displays a web browser window with the URL `localhost/myphp/hrs/HRS/login.php`. The page features the HRS logo in the top left corner and navigation links for Home, Contact Us, and Login/Register in the top right. The main content area is a dark gray rectangle. Centered on this background is a white 'Signup Form' box. Inside the form, there are two tabs: 'Login' and 'Signup', with the 'Signup' tab selected. Below the tabs are five input fields: 'Name', 'Email Address', 'Username', 'Password', and 'Confirm Password'. At the bottom of the form is a large 'Signup' button. The browser's taskbar at the bottom shows various application icons and the system clock indicating 05:07 on 21-04-2021.

**Signup Form**

Login Signup

Name

Email Address

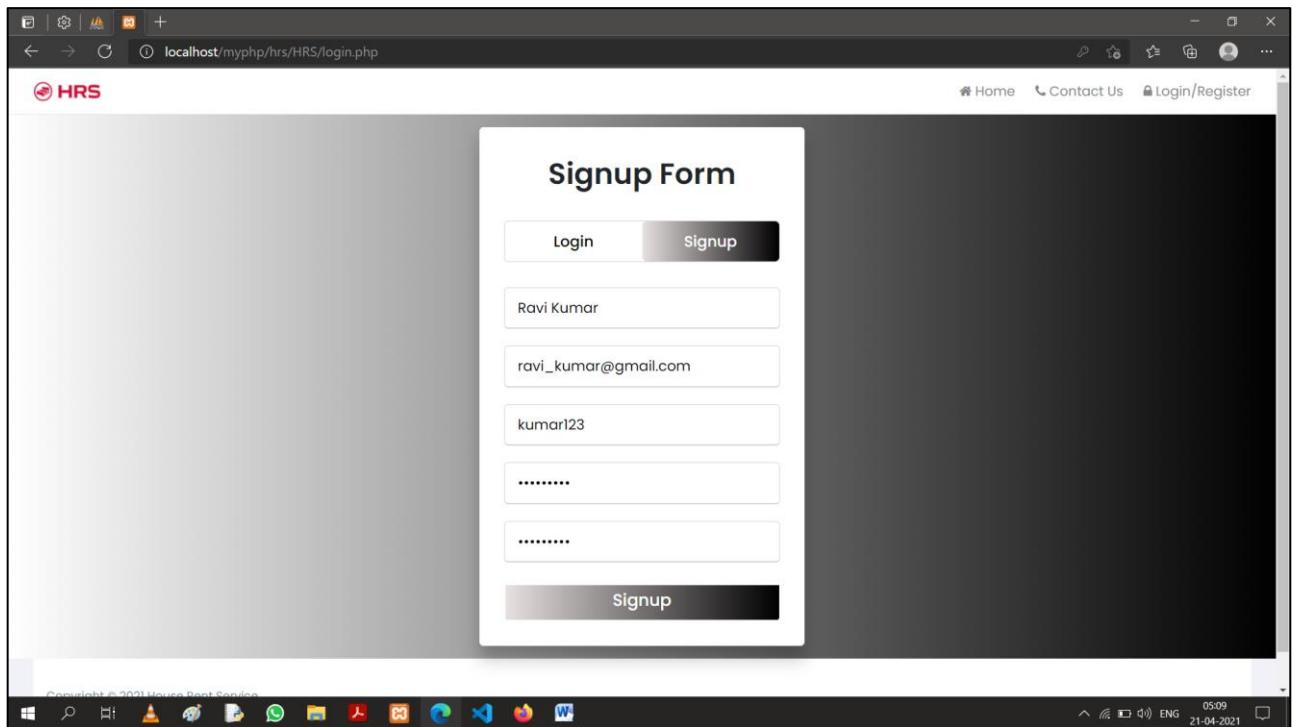
Username

Password

Confirm Password

Signup

## SignUp Page (New User SignUp)



The screenshot shows a web browser window with the URL `localhost/myphp/hrs/HRS/login.php`. The page features the HRS logo in the top left and navigation links (Home, Contact Us, Login/Register) in the top right. A central "Signup Form" is displayed, containing a "Login" button and a "Signup" button. The form fields are filled with the following data: Name: Ravi Kumar, Email: ravi\_kumar@gmail.com, Username: kumar123, Password: (masked with dots), and Confirm Password: (masked with dots). A "Signup" button is located at the bottom of the form.

**HRS** Home Contact Us Login/Register

### Signup Form

Login Signup

Ravi Kumar

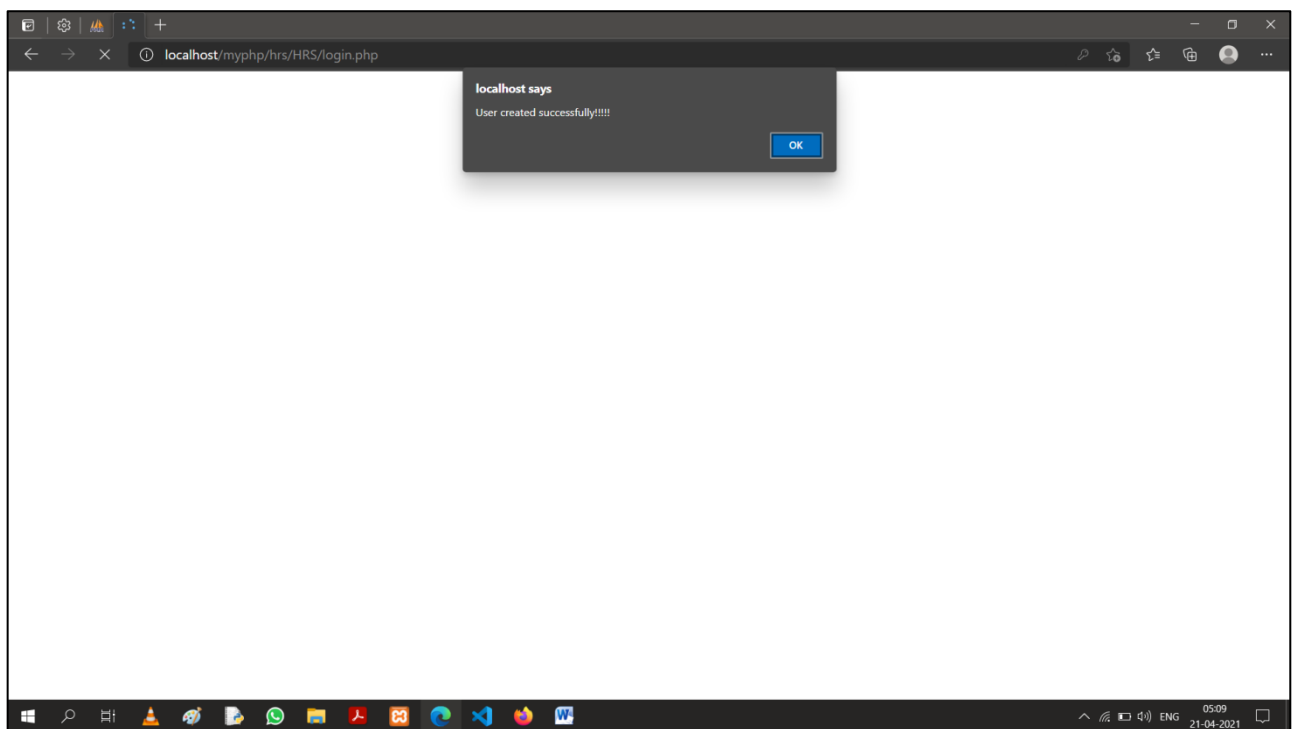
ravi\_kumar@gmail.com

kumar123

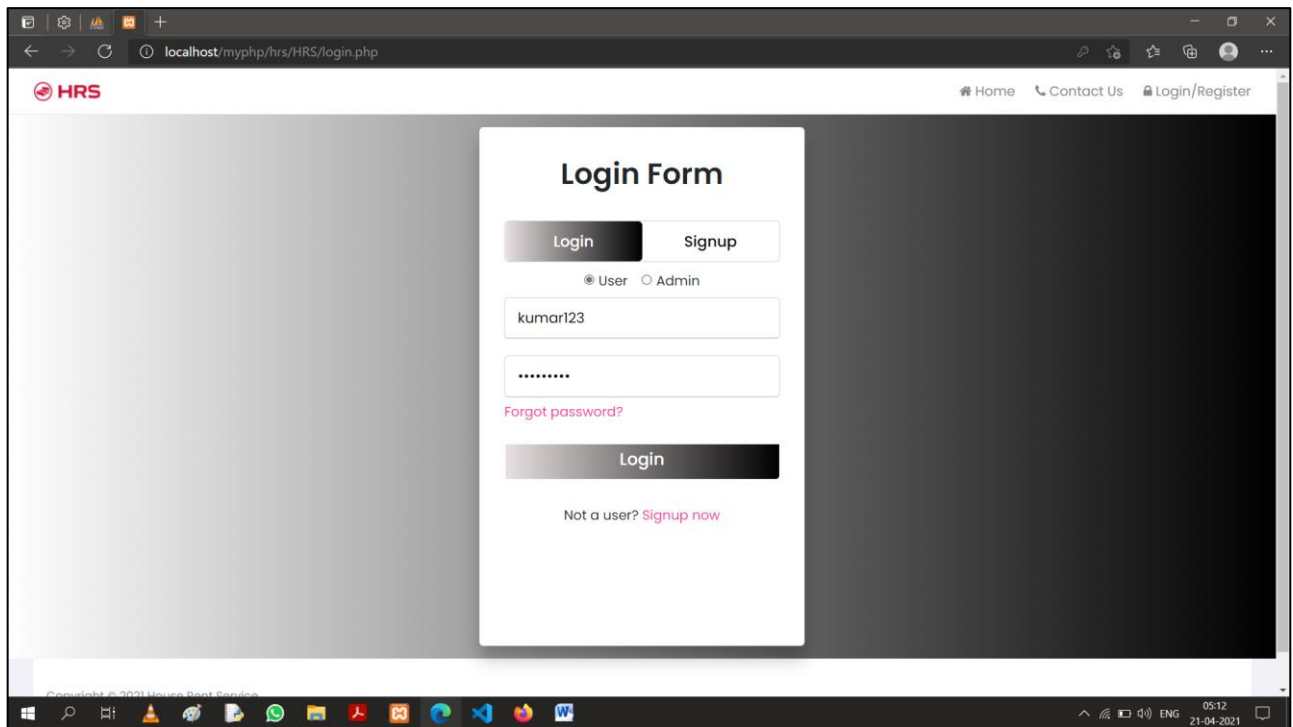
\*\*\*\*\*

\*\*\*\*\*

Signup



## Login Page (User Login)



The screenshot shows a web browser window with the URL `localhost/myphp/hrs/HRS/login.php`. The page features the HRS logo in the top left and navigation links (Home, Contact Us, Login/Register) in the top right. The main content is a 'Login Form' centered on the page. It includes a 'Login' button and a 'Signup' button. Below these are radio buttons for 'User' (selected) and 'Admin'. There are two input fields: one for the username 'kumar123' and one for a password represented by dots. A link 'Forgot password?' is positioned below the password field. A 'Login' button is located below the password field. At the bottom of the form, it says 'Not a user? Signup now'.

HRS

Home Contact Us Login/Register

### Login Form

Login Signup

☒ User ☐ Admin

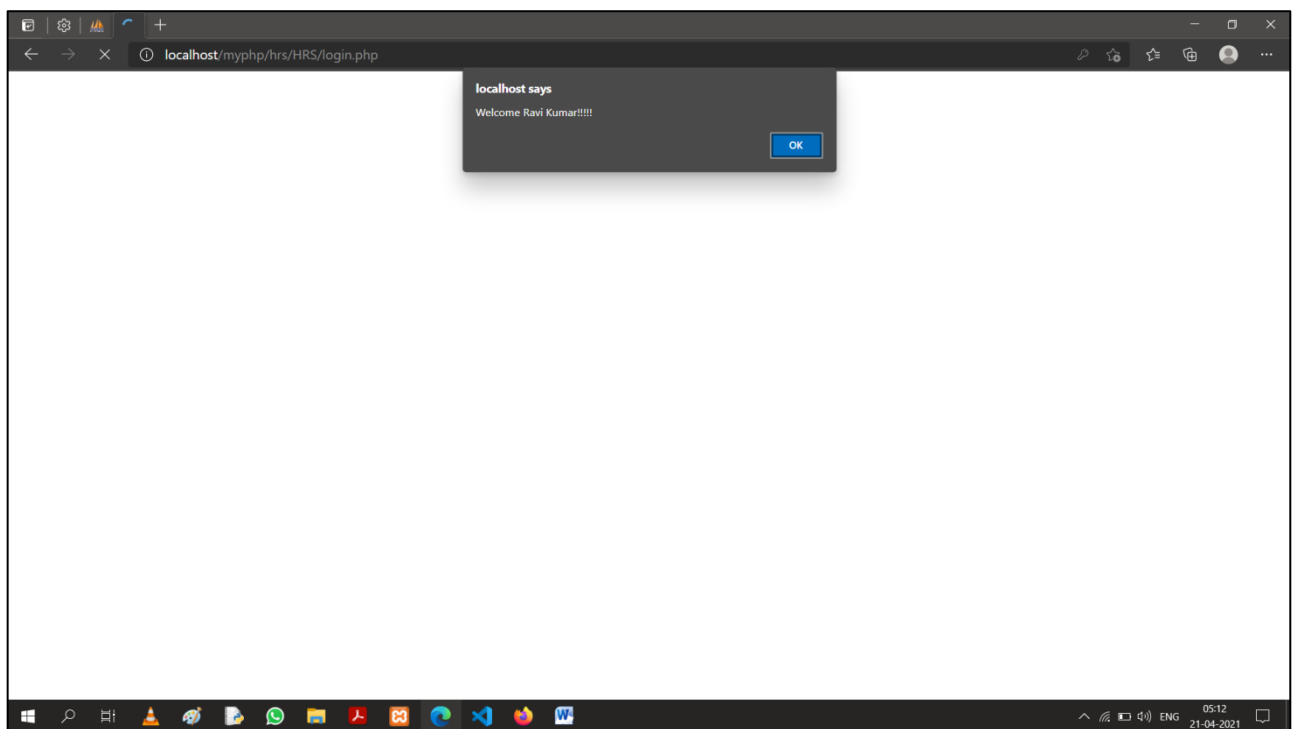
kumar123

\*\*\*\*\*

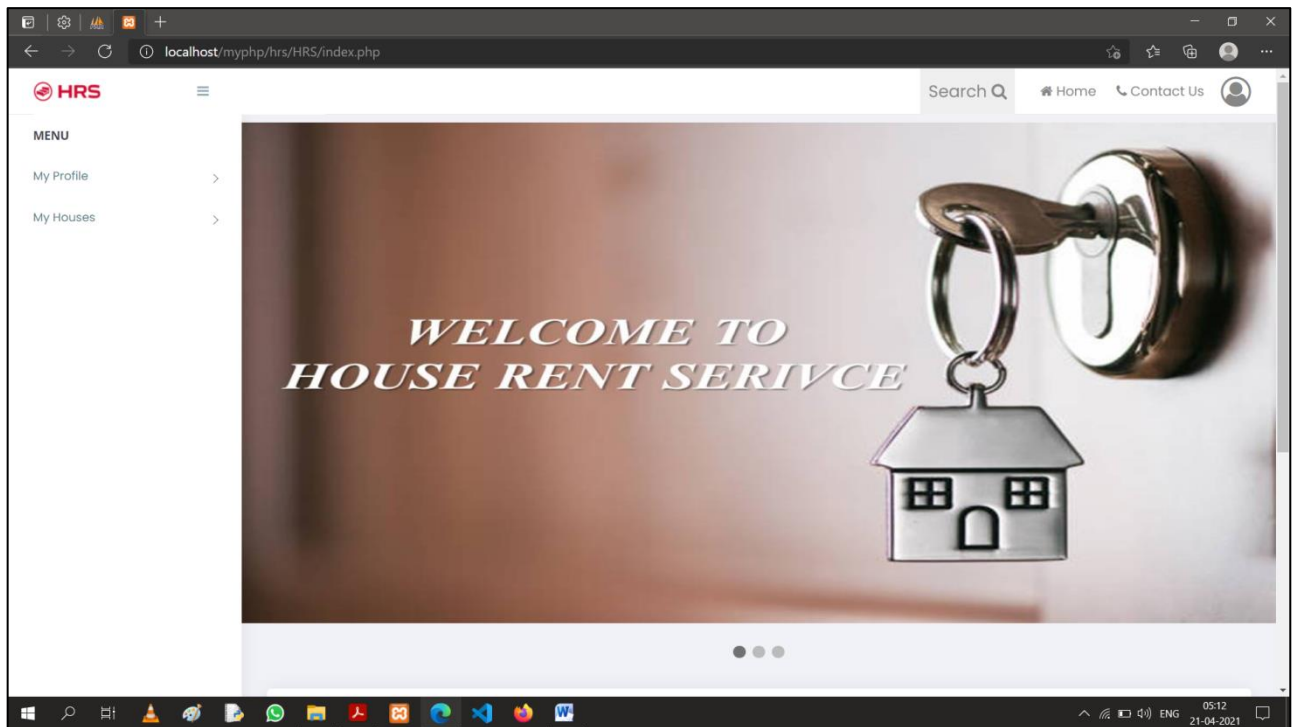
[Forgot password?](#)

Login

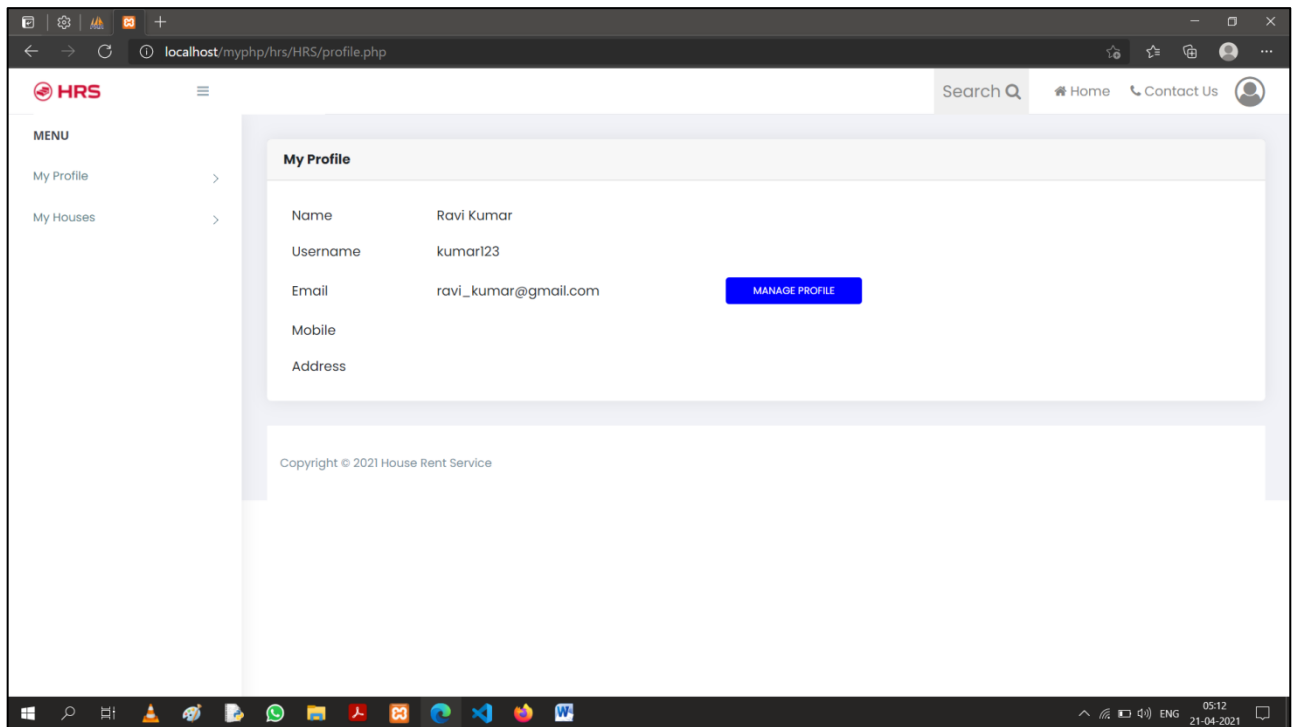
Not a user? [Signup now](#)



## Home Page (After User Logged In)



## My Profile Page



## Manage Profile

The screenshot shows a web browser window with the URL `localhost/myphp/hrs/HRS/manage_profile.php?id=35`. The page features the HRS logo and a navigation menu on the left with 'My Profile' and 'My Houses'. The main content area is titled 'My Profile Form' and contains several input fields: Name (Ravi Kumar), Username (kumar123), Email (ravi\_kumar@gmail.com), Mobile (9876543210), and Address (12 Shivaji Nagar, Dehli Gate, Aligarh). A large teal 'Save' button is positioned below the address field. At the bottom of the form, there are two links: 'Change Password' and 'Delete Account'.

**HRS**

Search  Home Contact Us

**MENU**

- My Profile >
- My Houses >

**My Profile Form**

Name

Username

Email

Mobile

Address

[Change Password](#) [Delete Account](#)

The screenshot shows a web browser window with the URL `localhost/myphp/hrs/HRS/profile.php`. The page features the HRS logo and a navigation menu on the left with 'My Profile' and 'My Houses'. The main content area is titled 'My Profile' and displays the user's information in a table-like format. A blue 'MANAGE PROFILE' button is located to the right of the email field. At the bottom of the page, there is a copyright notice: 'Copyright © 2021 House Rent Service'.

**HRS**

Search  Home Contact Us

**MENU**

- My Profile >
- My Houses >

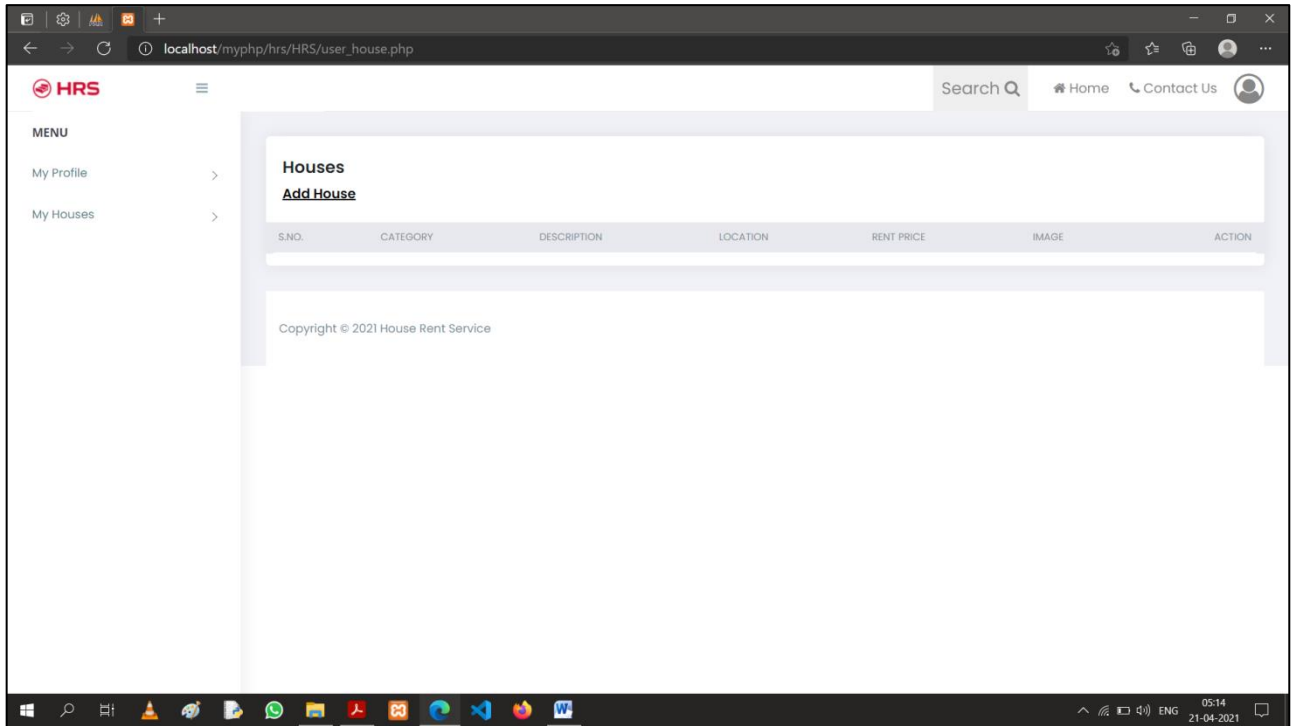
**My Profile**

Name	Ravi Kumar	
Username	kumar123	
Email	ravi_kumar@gmail.com	<input type="button" value="MANAGE PROFILE"/>
Mobile	9876543210	
Address	12 Shivaji Nagar, Dehli Gate, Aligarh	

Copyright © 2021 House Rent Service



## My Houses Page



## Add House Page

The screenshot shows the 'Add House' form in the HRS application. The form is titled 'House Form' and contains the following fields:

- Category:** A dropdown menu with 'Single Family' selected.
- Description:** A text area containing the text: 'The house was welcoming from the open door to the wide hallway. Upon the walls were the photographs of children, so obviously so loved. The floor was an old-fashioned parquet with a blend of deep homely browns and the walls were the greens of summer gardens'.
- Location:** A text field containing '12 Shivaji Nagar, Dehli Gate, Aligarh'.
- Rent Price:** A text field containing '10000'.
- Image:** A file upload field with a 'Choose File' button and the filename 'ravi\_house.jpg'.
- Submit:** A large blue button at the bottom of the form.

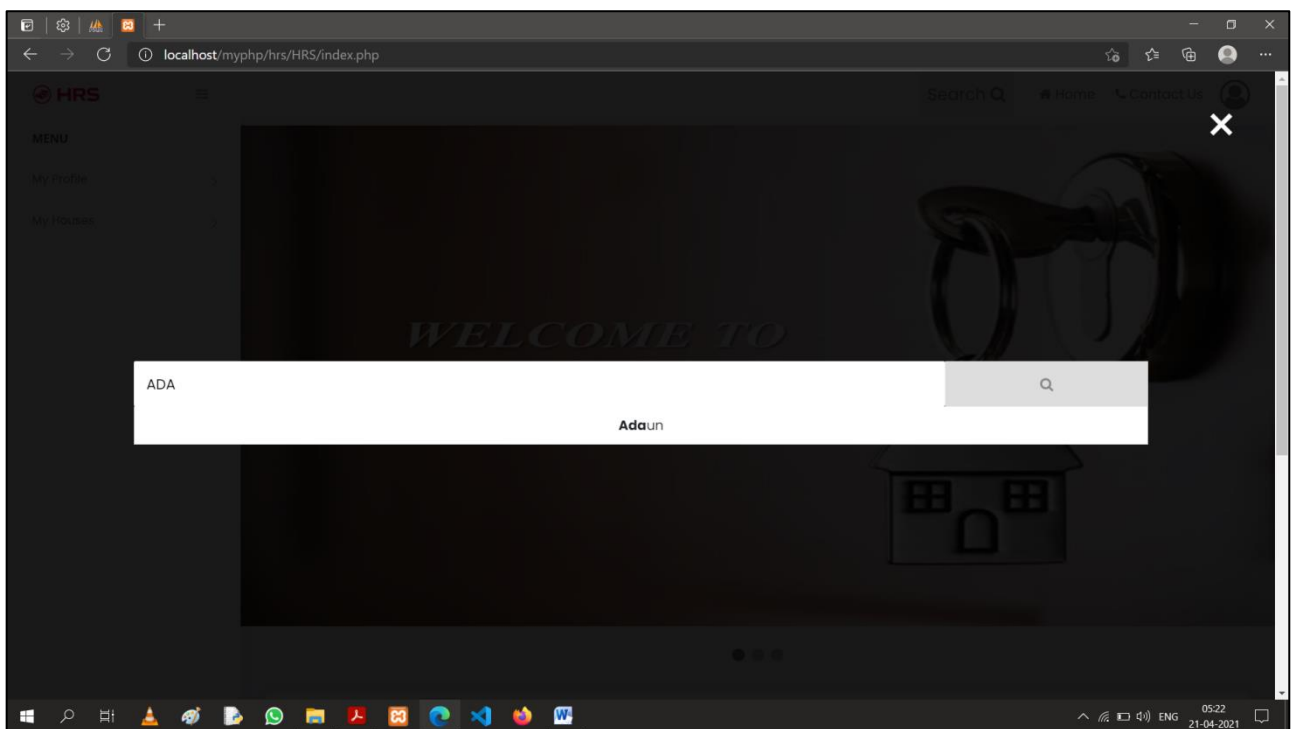
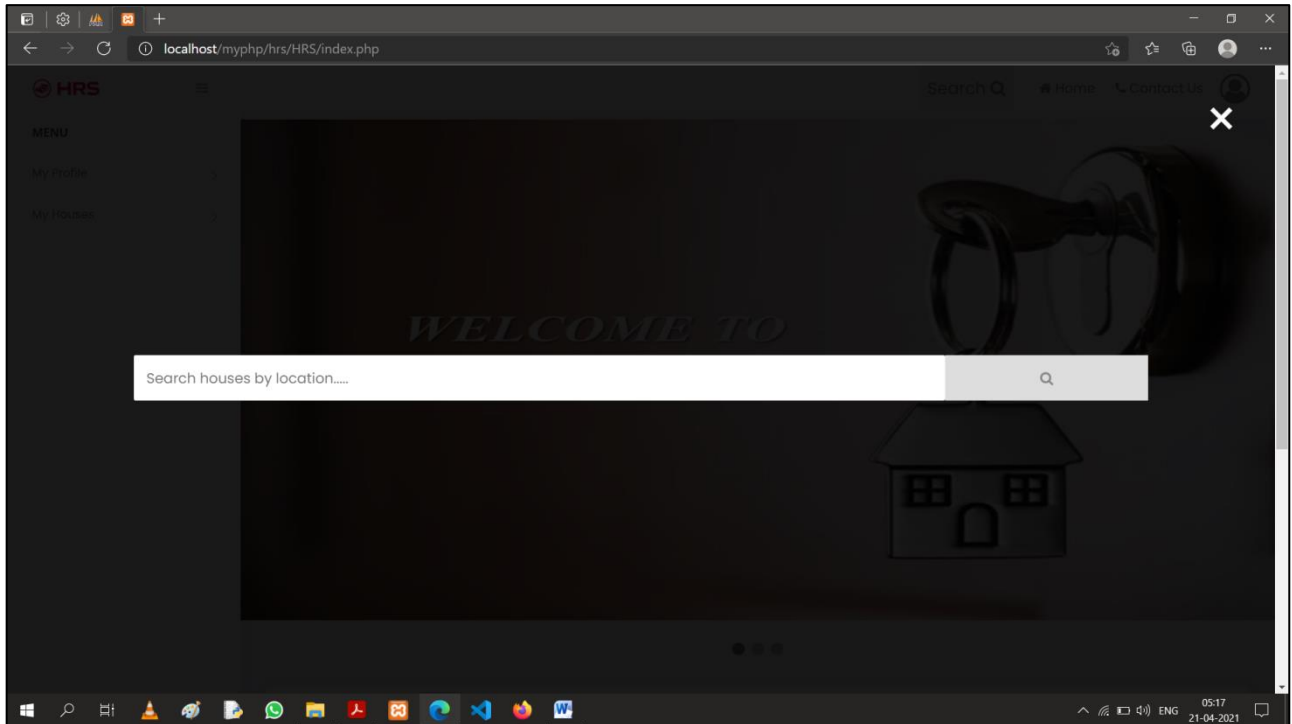
The application's header includes the HRS logo, a search bar, and links for Home and Contact Us. The left sidebar shows a menu with 'My Profile' and 'My Houses'. The footer of the form area contains the text 'Copyright © 2021 House Rent Service'.

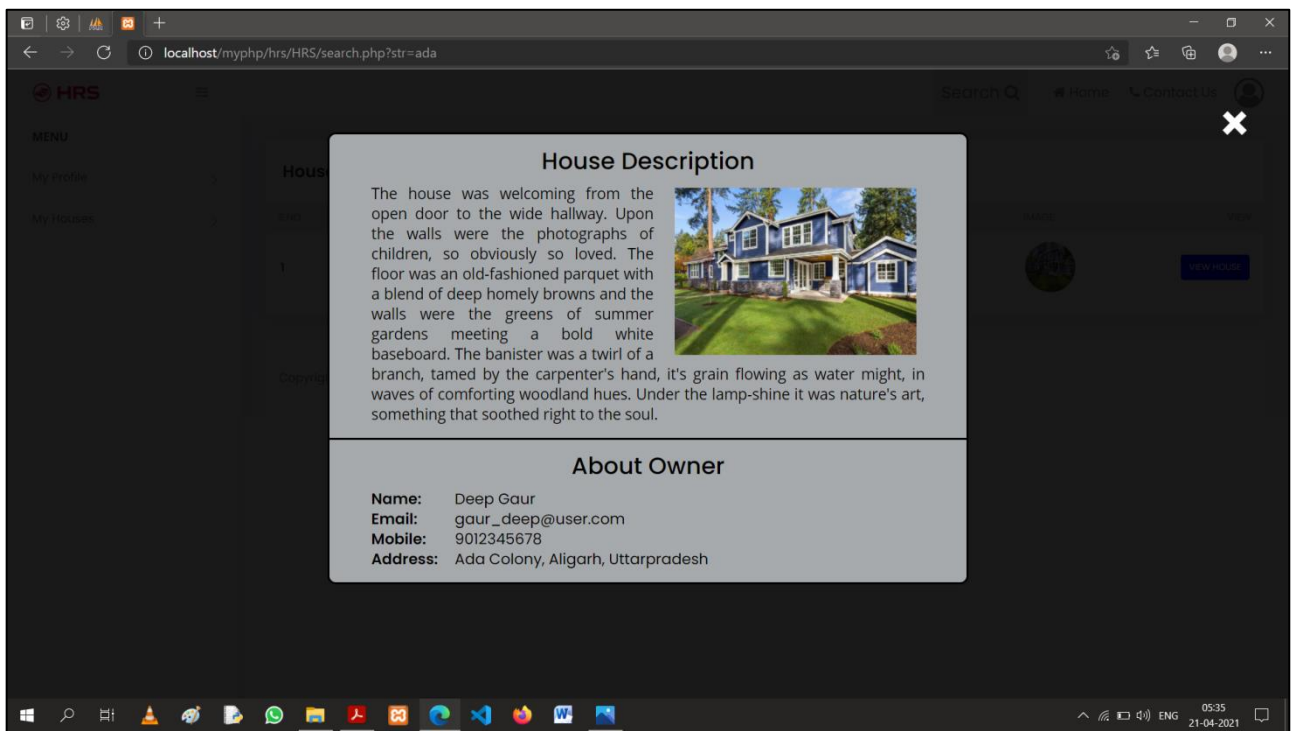
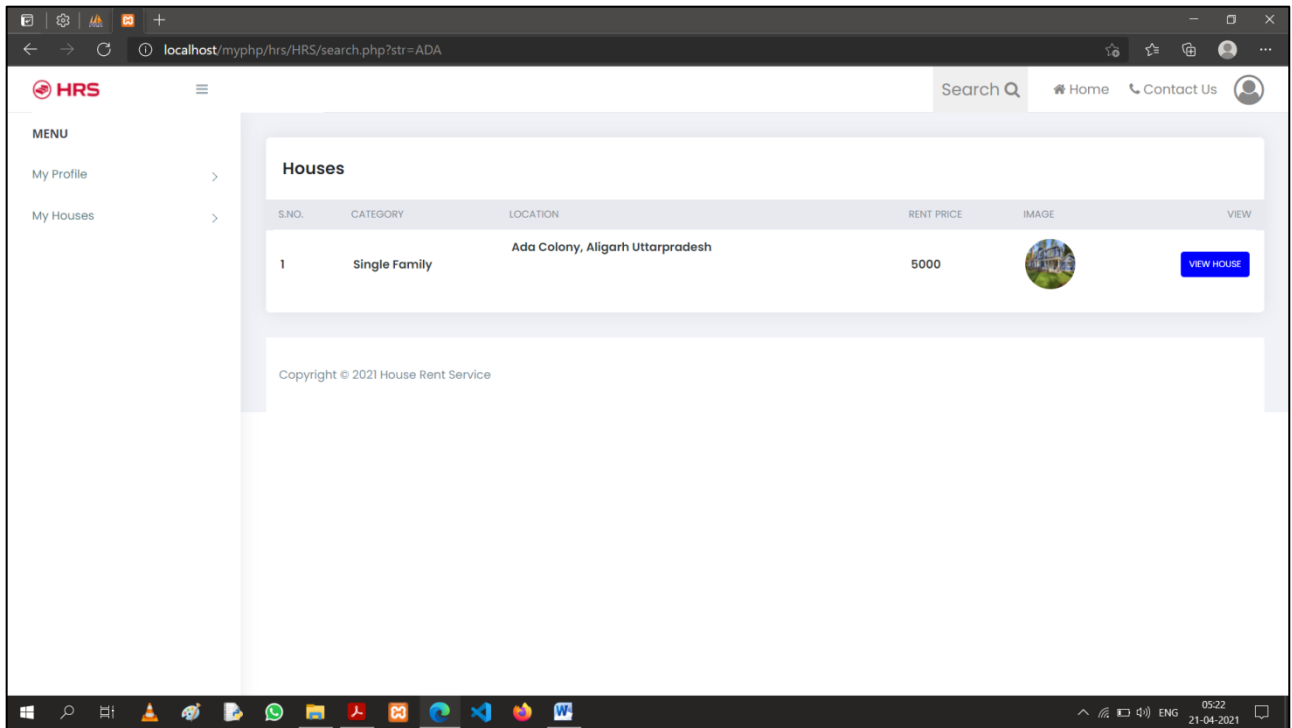
The screenshot shows the 'Houses' list page in the HRS application. The page has a header with the HRS logo, a search bar, and links for Home and Contact Us. The left sidebar shows a menu with 'My Profile' and 'My Houses'. The main content area is titled 'Houses' and includes a link to 'Add House'. Below the title is a table listing the houses:

S.NO.	CATEGORY	DESCRIPTION	LOCATION	RENT PRICE	IMAGE	ACTION
1	Single Family	The house was welcoming from the open door to the wide hallway. Upon the walls were the	12 Shivaji Nagar, Dehli Gate, Aligarh	10000		<a href="#">ACTIVE</a> <a href="#">EDIT</a> <a href="#">DELETE</a>

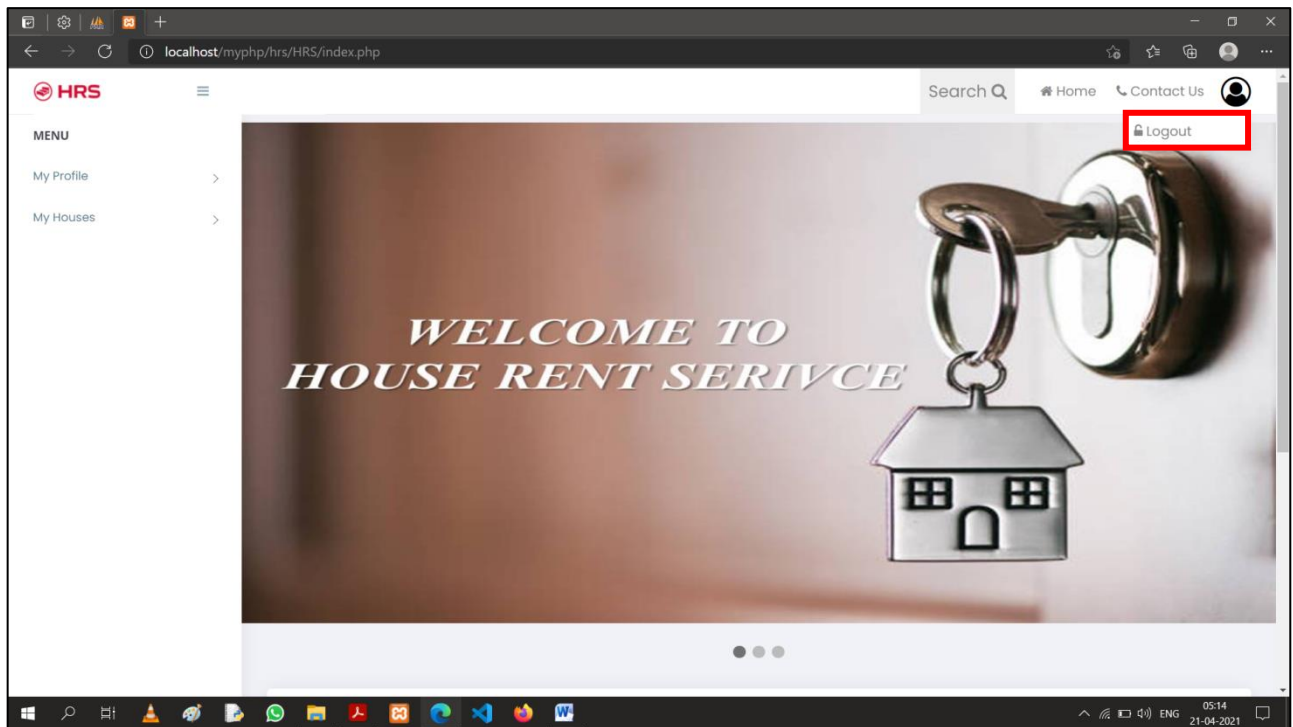
The footer of the page contains the text 'Copyright © 2021 House Rent Service'.

## Search House Page

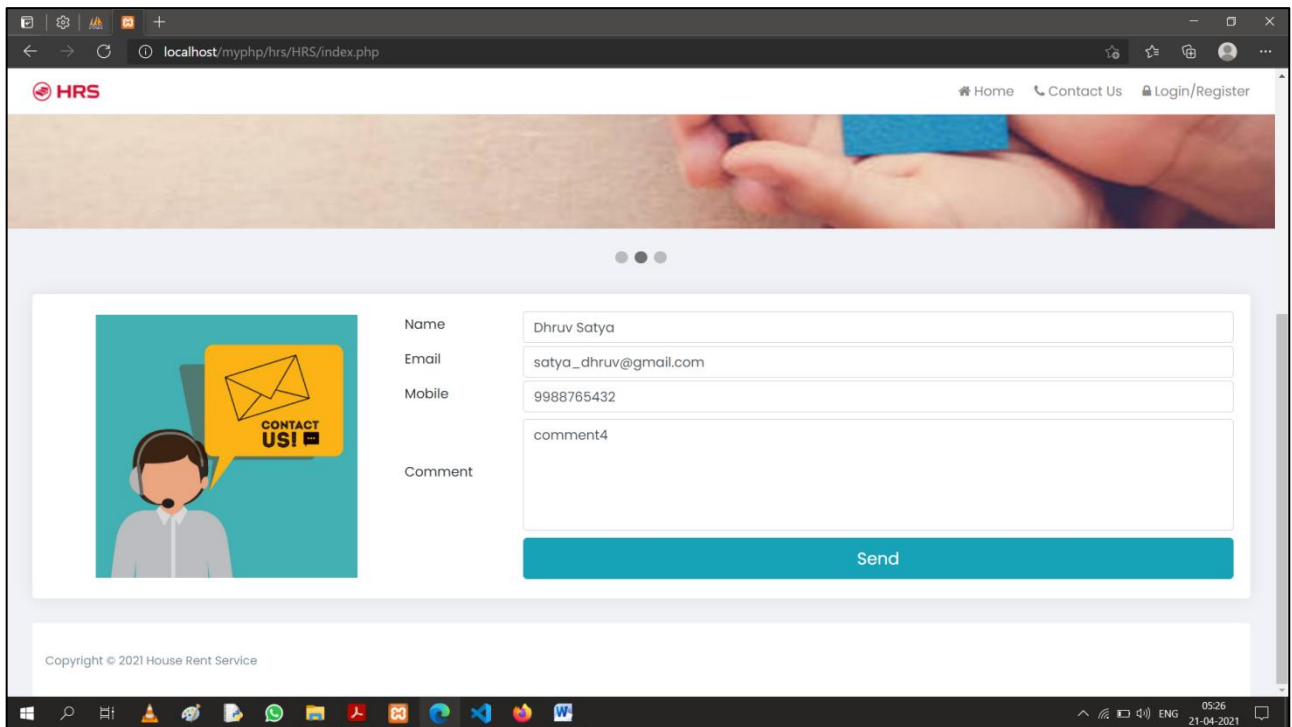




## User Logout



## Contact Us



The screenshot shows a web browser window with the URL `localhost/myphp/hrs/HRS/index.php`. The page features the HRS logo and navigation links for Home, Contact Us, and Login/Register. A banner image of a hand is at the top. Below it is a contact form with a sidebar containing a 'CONTACT US!' icon and a headset illustration. The form fields are: Name (Dhruv Satya), Email (satya\_dhruv@gmail.com), Mobile (9988765432), and a large text area for Comment (comment4). A teal 'Send' button is at the bottom right of the form. The footer text reads 'Copyright © 2021 House Rent Service'.

CONTACT US!

Name: Dhruv Satya

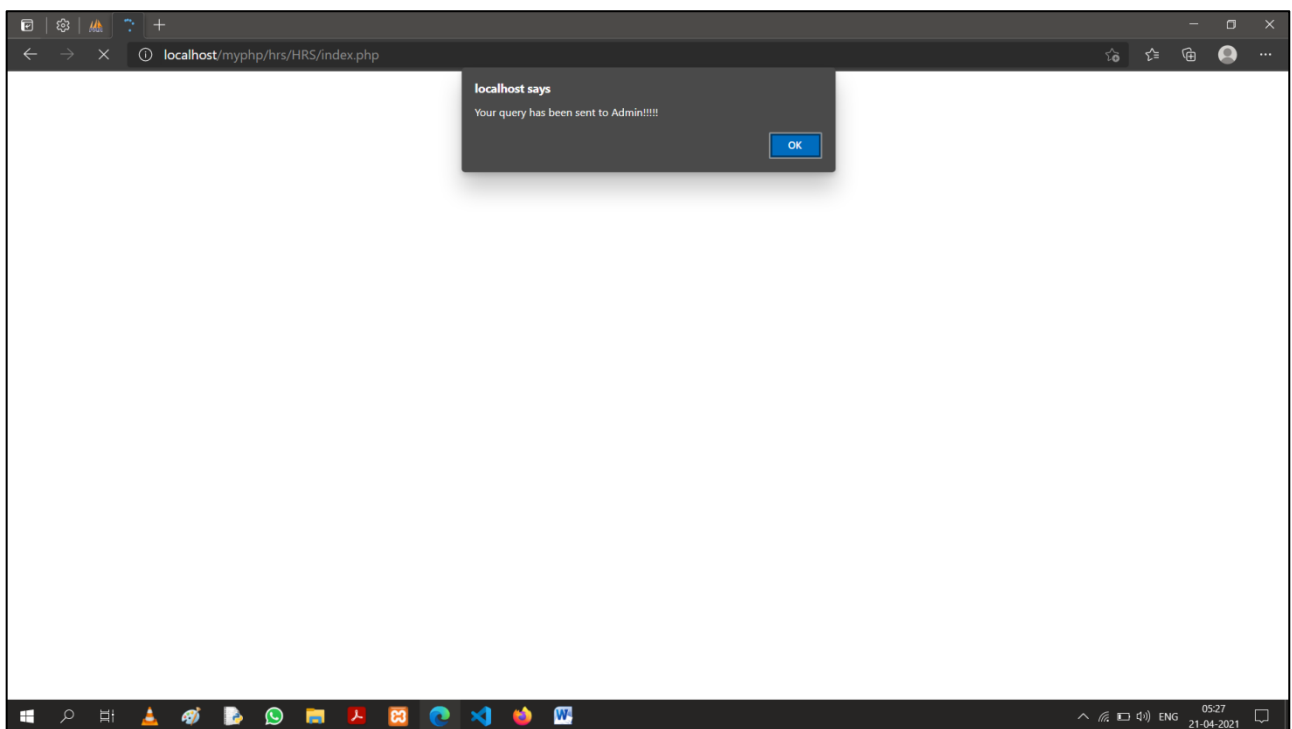
Email: satya\_dhruv@gmail.com

Mobile: 9988765432

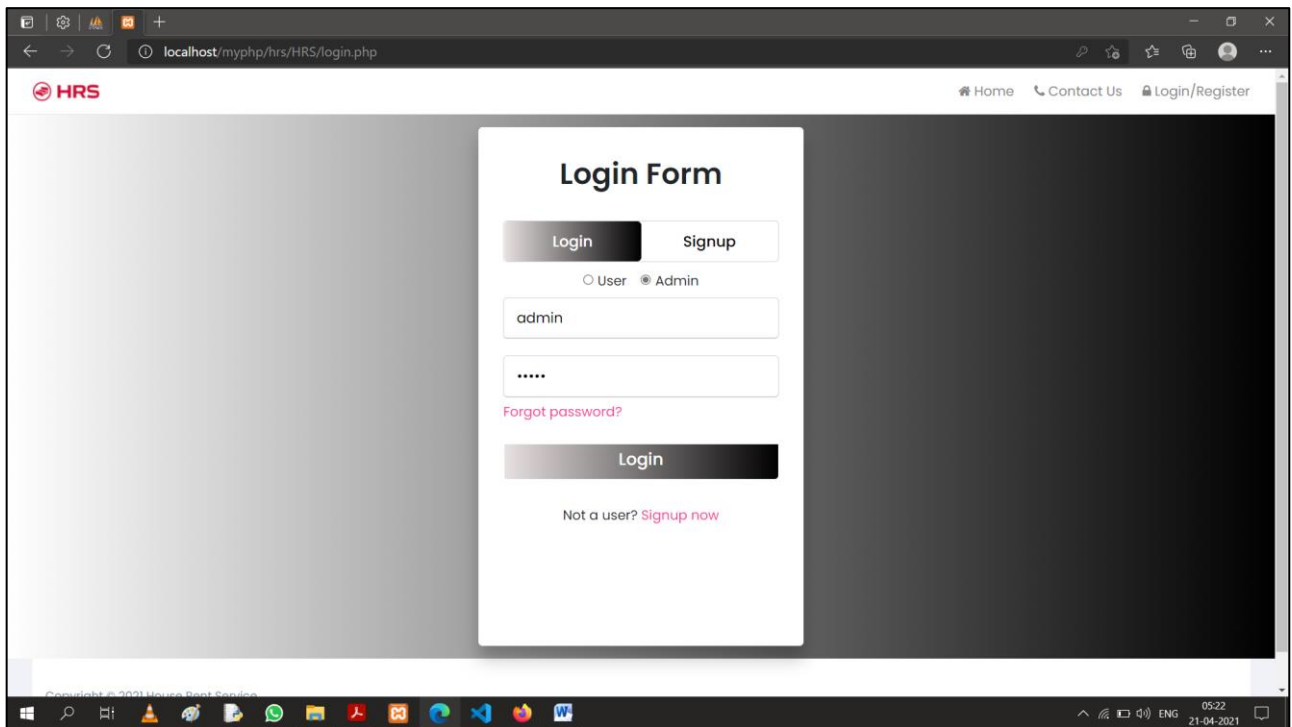
Comment: comment4

Send

Copyright © 2021 House Rent Service



## Login Page (Admin Login)



The screenshot shows a web browser window displaying the login page for HRS. The browser's address bar shows the URL `localhost/myphp/hrs/HRS/login.php`. The page features a dark header with the HRS logo on the left and navigation links for Home, Contact Us, and Login/Register on the right. The main content area has a light gray background with a dark gray sidebar on the right. In the center, there is a white 'Login Form' box. At the top of the form are two buttons: 'Login' (highlighted in dark gray) and 'Signup'. Below these are radio buttons for 'User' and 'Admin', with 'Admin' selected. The username field contains the text 'admin', and the password field is masked with six dots. A link for 'Forgot password?' is positioned below the password field. A 'Login' button is located at the bottom of the form. Below the button, a message reads 'Not a user? Signup now' with 'Signup now' as a link. The browser's taskbar at the bottom shows various application icons and a system clock indicating 05:22 on 21-04-2021.

**HRS** Home Contact Us Login/Register

### Login Form

Login Signup

☐ User ☒ Admin

admin

.....

[Forgot password?](#)

Login

Not a user? [Signup now](#)

Copyright © 2021 House Rent Service

## Category Master Page

The screenshot displays a web application interface for managing categories. The browser's address bar shows the URL `localhost/myphp/hrs/HRS/categories.php`. The page features a sidebar menu with the following items: **MENU**, **Category Master**, **House Master**, **User Master**, and **Contact Us**. The main content area is titled **Categories** and includes a link **Add Category**. Below this, a table lists the existing categories:

S.NO.	ID	CATEGORY	ACTION
1	9	2 Storey	<a href="#">ACTIVE</a> <a href="#">EDIT</a> <a href="#">DELETE</a>
2	2	Duplex	<a href="#">ACTIVE</a> <a href="#">EDIT</a> <a href="#">DELETE</a>
3	7	Multi Family	<a href="#">ACTIVE</a> <a href="#">EDIT</a> <a href="#">DELETE</a>
4	8	Single Family	<a href="#">ACTIVE</a> <a href="#">EDIT</a> <a href="#">DELETE</a>

At the bottom of the page, the footer text reads: **Copyright © 2021 House Rent Service**. The browser's taskbar at the bottom shows various application icons and the system clock indicating 05:22 on 21-04-2021.



## Add Category Page

The screenshot shows a web browser window with the URL `localhost/myphp/hrs/HRS/manage_categories.php`. The application has a sidebar menu with the HRS logo and a 'MENU' section containing 'Category Master', 'House Master', 'User Master', and 'Contact Us'. The main content area is titled 'Categories Form' and contains a 'Category' input field with the text '3BHK House' and a large blue 'Save' button. At the bottom, there is a copyright notice: 'Copyright © 2021 House Rent Service'.

**Categories Form**

Category

3BHK House

Save

Copyright © 2021 House Rent Service

The screenshot shows a web browser window with the URL `localhost/myphp/hrs/HRS/categories.php`. The application has a sidebar menu with the HRS logo and a 'MENU' section containing 'Category Master', 'House Master', 'User Master', and 'Contact Us'. The main content area is titled 'Categories' and contains a link to 'Add Category'. Below the link is a table with 5 columns: S.NO., ID, CATEGORY, and ACTION. The table contains 5 rows of data. At the bottom, there is a copyright notice: 'Copyright © 2021 House Rent Service'.

**Categories**

[Add Category](#)

S.NO.	ID	CATEGORY	ACTION
1	9	2 Storey	<a href="#">ACTIVE</a> <a href="#">EDIT</a> <a href="#">DELETE</a>
2	13	3BHK House	<a href="#">ACTIVE</a> <a href="#">EDIT</a> <a href="#">DELETE</a>
3	2	Duplex	<a href="#">ACTIVE</a> <a href="#">EDIT</a> <a href="#">DELETE</a>
4	7	Multi Family	<a href="#">ACTIVE</a> <a href="#">EDIT</a> <a href="#">DELETE</a>
5	8	Single Family	<a href="#">ACTIVE</a> <a href="#">EDIT</a> <a href="#">DELETE</a>

Copyright © 2021 House Rent Service

## House Master Page

The screenshot displays the 'House Master Page' of a web application. The page is viewed in a browser at the URL `localhost/myphp/hrs/HRS/house.php`. On the left, there is a sidebar menu with the following items: 'MENU', 'Category Master', 'House Master', 'User Master', and 'Contact Us'. The main content area is titled 'Houses' and contains a table with the following data:

S.NO.	CATEGORY	DESCRIPTION	LOCATION	RENT PRICE	IMAGE	ACTION
1	Single Family	The house was welcoming from the open door to the wide hallway. Upon the walls were the photographs of children, so	12 Shivaji Nagar, Dehli Gate, Aligarh	10000		<a href="#">DELETE</a>
2	Single Family	The house was welcoming from the open door to the wide hallway. Upon the walls were the photographs of children, so	Ada Colony, Aligarh Uttarpradesh	5000		<a href="#">DELETE</a>
3	Single Family	Raj Bhavan is a single family house.	8/12 Samshad Market, Aligarh	1500		<a href="#">DELETE</a>
4	Multi Family	This house is a multi-family house.	12/25 Ram Nagar Colony, Aligarh	12000		<a href="#">DELETE</a>
5	2 Storey	Birla Bhavan is a 2 storey house.	5 Raghuveer Puri, Aligarh	7500		<a href="#">DELETE</a>

At the bottom of the page, there is a copyright notice: 'Copyright © 2021 House Rent Service'. The browser's taskbar at the bottom shows various application icons and the system clock indicating 05:32 on 21-04-2021.

## User Master Page

The screenshot displays a web application interface for managing users. The browser address bar shows the URL `localhost/myphp/hrs/HRS/users.php`. The page features a sidebar menu on the left with the following items: **MENU**, **Category Master**, **House Master**, **User Master**, and **Contact Us**. The main content area is titled **Users** and contains a table with the following data:

S.NO.	ID	NAME	EMAIL	MOBILE	DATE	ACTION
1	35	Ravi Kumar	ravi_kumar@gmail.com	9876543210	2021-04-21 01:39:23	<a href="#">DELETE</a>
2	31	Jay	jay@gmail.com	9494949490	2021-02-08 06:04:17	<a href="#">DELETE</a>
3	14	Deep Gaur	gaur_deep@user.com	9012345678	2021-02-18 22:13:14	<a href="#">DELETE</a>

At the bottom of the page, there is a footer that reads: **Copyright © 2021 House Rent Service**. The browser's taskbar at the bottom shows various application icons and the system clock indicating 00:14 on 23-04-2021.

## Contact Us Page

The screenshot shows a web browser window with the address bar displaying `localhost/myphp/hrs/HRS/contact_us.php`. The page features a sidebar menu on the left with the following items: **MENU**, **Category Master**, **House Master**, **User Master**, and **Contact Us**. The main content area is titled **Contact Us** and contains a table with the following data:

S.NO.	ID	NAME	EMAIL	MOBILE	QUERY	DATE	ACTION
1	10	Dhruv Satya	satya_dhruv@gmail.com	9988765432	Comment4	2021-04-21 01:56:58	<a href="#">DELETE</a>
2	9	Deepak Singh	singh_deepak@gmail.com	9876543110	comment3	2021-04-16 07:28:44	<a href="#">DELETE</a>
3	3	Jay Kumar	jay@gmail.com	9876543210	comment2	2021-02-01 02:38:42	<a href="#">DELETE</a>
4	2	anand	anand@gm.com	9999955555	comment1	2021-01-11 03:32:06	<a href="#">DELETE</a>

Below the table, the footer text reads: Copyright © 2021 House Rent Service.

## Admin Logout

The screenshot shows a web browser window displaying the HRS Admin Dashboard. The URL in the address bar is `localhost/myphp/hrs/HRS/categories.php`. The dashboard has a sidebar menu on the left with the following items: MENU, Category Master, House Master, User Master, and Contact Us. The main content area is titled "Categories" and includes a link to "Add Category". Below this is a table with the following data:

S.NO.	ID	CATEGORY	ACTION
1	9	2 Storey	<a href="#">ACTIVE</a> <a href="#">EDIT</a> <a href="#">DELETE</a>
2	13	3BHK House	<a href="#">ACTIVE</a> <a href="#">EDIT</a> <a href="#">DELETE</a>
3	2	Duplex	<a href="#">ACTIVE</a> <a href="#">EDIT</a> <a href="#">DELETE</a>
4	7	Multi Family	<a href="#">ACTIVE</a> <a href="#">EDIT</a> <a href="#">DELETE</a>
5	8	Single Family	<a href="#">ACTIVE</a> <a href="#">EDIT</a> <a href="#">DELETE</a>

In the top right corner of the dashboard, there is a "Logout" button, which is highlighted with a red rectangle. The footer of the dashboard contains the text "Copyright © 2021 House Rent Service". The browser's taskbar at the bottom shows various application icons and the system clock indicating 00:58 on 23-04-2021.

## Tables in “hrs” Database

### admin\_users

The screenshot displays the phpMyAdmin web interface in a browser window. The address bar shows the URL: `localhost/phpmyadmin/sql.php?server=1&db=hrs&table=admin_users&pos=0`. The interface is for the 'hrs' database, specifically viewing the 'admin\_users' table. The left sidebar shows a tree view of databases, with 'hrs' expanded and 'admin\_users' selected. The main content area shows the table structure with columns: `id`, `username`, and `password`. A single row is visible with values: `1`, `admin`, and `admin`. The interface includes various navigation tabs (Browse, Structure, SQL, Search, Insert, Export, Import, Privileges, Operations, Tracking, Triggers) and a 'Query results operations' section with options like Print, Copy to clipboard, Export, Display chart, and Create view. A 'Bookmark this SQL query' section is also present at the bottom.

Server: 127.0.0.1 » Database: hrs » Table: admin\_users

Showing rows 0 - 0 (1 total, Query took 0.0067 seconds.)

`SELECT * FROM `admin_users``

Options: ☐ Show all | Number of rows: 25 | Filter rows: Search this table

	id	username	password
<input type="checkbox"/> Edit <input type="checkbox"/> Copy <input type="checkbox"/> Delete	1	admin	admin

Query results operations: ☐ Check all | With selected: ☐ Edit ☐ Copy ☐ Delete ☐ Export

Bookmark this SQL query: Label:  ☐ Let every user access this bookmark

Bookmark this SQL query

## categories

The screenshot shows the phpMyAdmin interface for the 'hrs' database. The 'categories' table is selected, and its contents are displayed. The table has 5 rows. The interface includes a sidebar with database structure, a top navigation bar, and a main content area with query results and operations.

Showing rows 0 - 4 (5 total, Query took 0.0012 seconds.)

```
SELECT * FROM `categories`
```

☐ Profiling [Edit inline] [Edit] [Explain SQL] [Create PHP code] [Refresh]

☐ Show all | Number of rows: 25 | Filter rows: Search this table | Sort by key: None

+ Options

	id	categories	status
<input type="checkbox"/> Edit <input type="checkbox"/> Copy <input type="checkbox"/> Delete	2	Duplex	1
<input type="checkbox"/> Edit <input type="checkbox"/> Copy <input type="checkbox"/> Delete	7	Multi Family	1
<input type="checkbox"/> Edit <input type="checkbox"/> Copy <input type="checkbox"/> Delete	8	Single Family	1
<input type="checkbox"/> Edit <input type="checkbox"/> Copy <input type="checkbox"/> Delete	9	2 Storey	1
<input type="checkbox"/> Edit <input type="checkbox"/> Copy <input type="checkbox"/> Delete	13	3BHK House	1

☐ Check all | With selected: ☐ Edit ☐ Copy ☐ Delete ☐ Export

☐ Show all | Number of rows: 25 | Filter rows: Search this table | Sort by key: None

Query results operations

☐ Print ☐ Copy to clipboard ☐ Export ☐ Display chart ☐ Create view

Bookmark this SQL query

Label:  ☐ Let every user access this bookmark

## contact\_us

The screenshot shows the phpMyAdmin web interface. The left sidebar displays a database structure with the following items: New, hrs, New, admin\_users, categories, contact\_us (selected), house, users, information\_schema, mysql, oes, performance\_schema, phpmyadmin, and test. The main panel shows the 'contact\_us' table with the following data:

id	name	email	mobile	comment	added_on
2	anand	anand@gm.com	9999955555	comment1	2021-01-11 03:32:06
3	Jay Kumar	jay@gmail.com	9876543210	comment2	2021-02-01 02:38:42
9	Deepak Singh	singh_deepak@gmail.com	9876543110	comment3	2021-04-16 07:28:44
10	Dhruv Satya	satya_dhruv@gmail.com	9988765432	Comment4	2021-04-21 01:56:58

Below the table, there are options for 'Check all', 'With selected', 'Edit', 'Copy', 'Delete', and 'Export'. The 'Query results operations' section includes links for 'Print', 'Copy to clipboard', 'Export', 'Display chart', and 'Create view'. The 'Bookmark this SQL query' section has a 'Label' input field and a checkbox 'Let every user access this bookmark'. The bottom status bar shows the time as 16:45 on 01-05-2021.



# house

The screenshot displays the phpMyAdmin web interface in a browser window. The address bar shows the URL: `localhost/phpmyadmin/sql.php?server=1&db=hrs&table=house&pos=0`. The left sidebar contains a database structure tree with the following items: New, hrs, New, admin\_users, categories, contact\_us, house (selected), users, information\_schema, mysql, oes, performance\_schema, phpmyadmin, and test.

The main content area shows the 'Table: house' view. It includes a toolbar with options like Browse, Structure, SQL, Search, Insert, Export, Import, Privileges, Operations, Tracking, and Triggers. A message at the top states: "Showing rows 0 - 4 (5 total, Query took 0.0022 seconds.)". Below this, the SQL query `SELECT * FROM 'house'` is displayed. There are checkboxes for "Show all", "Number of rows: 25", and "Filter rows: Search this table". A "Sort by key: None" dropdown is also present.

The table data is as follows:

		id	user_id	categories_id	description	location	rent_price	image	status
<input type="checkbox"/>	Edit	22	14	9	Birla Bhavan is a 2 storey house.	5 Raghuvver Puri, Aligarh	7500	90132027_2.jpg	1
<input type="checkbox"/>	Edit	23	31	7	This house is a multi-family house.	12/25 Ram Nagar Colony, Aligarh	12000	79030140_4.jpg	1
<input type="checkbox"/>	Edit	30	31	8	Raj Bhavan is a single family house.	8/12 Samshad Market, Aligarh	1500	72302888_3.jpg	1
<input type="checkbox"/>	Edit	38	14	8	The house was welcoming from the open door to the	Ada Colony, Aligarh Uttarpradesh	5000	45058788_1.jpg	1
<input type="checkbox"/>	Edit	41	35	8	The house was welcoming from the open door to the ...	12 Shivaji Nagar, Dehli Gate, Aligarh	10000	45983140_ravi_house.jpg	1

Below the table, there are checkboxes for "Check all", "With selected:", "Edit", "Copy", "Delete", and "Export". Another set of "Show all", "Number of rows: 25", "Filter rows: Search this table", and "Sort by key: None" controls is present.

The "Query results operations" section includes links for "Print", "Copy to clipboard", "Export", "Display chart", and "Create view".

The "Bookmark this SQL query" section has a "Label:" input field and a checkbox "Let every user access this bookmark".

The bottom of the interface shows a "Console" tab and a Windows taskbar with various application icons and a system clock showing 16:45 on 01-05-2021.

## users

The screenshot shows the phpMyAdmin web interface. The left sidebar displays a database structure tree with the following items: New, hrs, New, admin\_users, categories, contact\_us, house, users, information\_schema, mysql, oes, performance\_schema, phpmyadmin, and test. The main panel shows the 'users' table in the 'hrs' database. The table structure is defined by the SQL query: `SELECT * FROM `users``. The table has 7 columns: id, name, username, email, mobile, password, and address, and an 'added\_on' timestamp. The table contains 3 rows of data:

id	name	username	email	mobile	password	address	added_on
14	Deep Gaur	gaur123	gaur_deep@user.com	9012345678	\$2y\$10\$886IVIEU1O0vTY3F29ZgZOKQw6KdnGa8k0XAsb6RTgw...	Ada Colony, Aligarh, Uttarpradesh	2021-02-18 22:13:14
31	Jay	jay	jay@gmail.com	9494949490	\$2y\$10\$PzW6zrC5jFBAgVgcSJ37u4AgnCEzuZ1rcBRGX7bVG...	Ram Nagar Colony	2021-02-08 06:04:17
35	Ravi Kumar	kumar123	ravi_kumar@gmail.com	9876543210	\$2y\$10\$F6lUPzH0RDIEQEGu23XTO14O2rSMqpm7 4VSRcFTKr...	12 Shivaji Nagar, Dehli Gate, Aligarh	2021-04-21 01:39:23

Below the table, there are options to 'Check all', 'With selected', 'Edit', 'Copy', 'Delete', and 'Export'. The 'Query results operations' section includes 'Print', 'Copy to clipboard', 'Export', 'Display chart', and 'Create view'. The 'Bookmark this SQL query' section is also visible.