

blinkit

India's Last Minute App

Outlet Location ...

All

Outlet Size

All

Item Type

All

1.20M

TOTAL SALES



140.99

AVERAGE SALES



8523

NO OF ITEMS



3.9

AVERAGE RATING



Total Sales

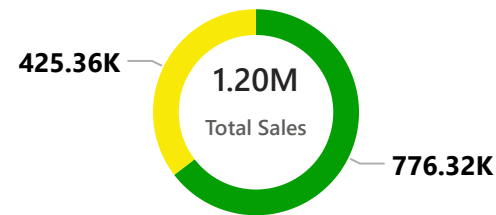
Average Sales

No of Items

Average Rating

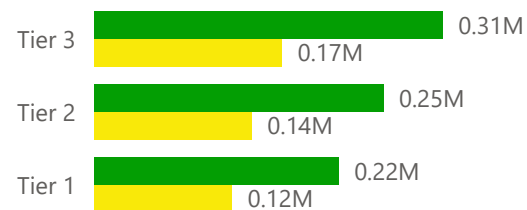
Fat Content

Low Fat Regular

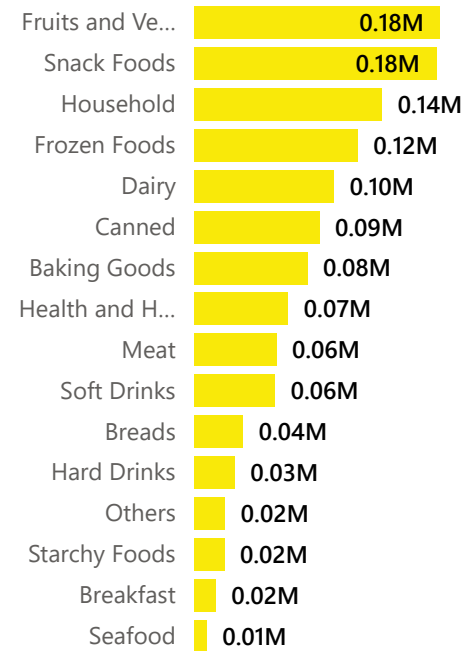


Fat Content by Outlet

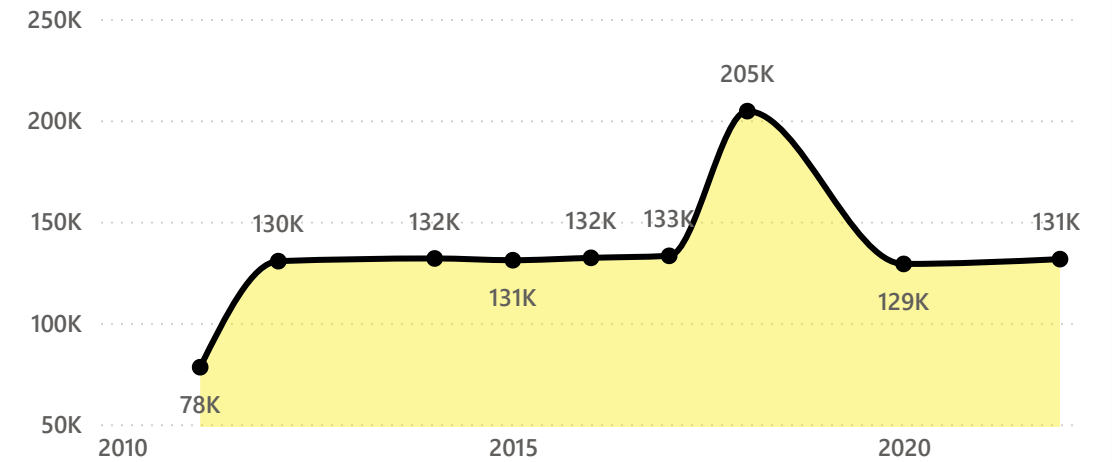
Low Fat Regular



Total Sales

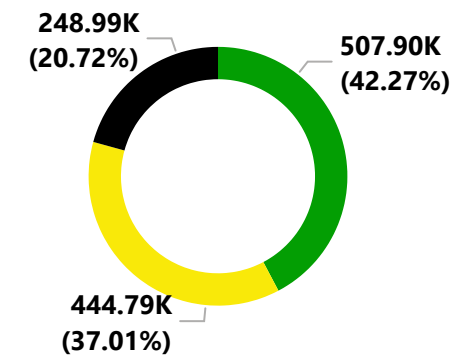


Outlet Establishment

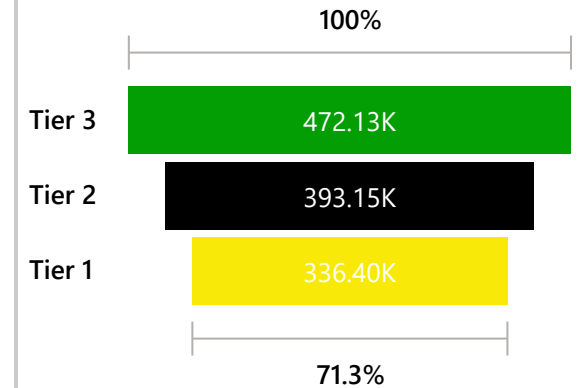


Outlet Size

Medium Small High



Outlet Location



Outlet Type	Total Sales	Avg Sales	No of Items	Avg Rating	Item Visibility
Supermarket Type3	1,30,714.67	139.80	935	3.91	54.8%
Supermarket Type2	1,31,477.78	141.68	928	3.93	56.6%
Grocery Store	1,51,939.15	140.29	1083	3.93	113.5%
Supermarket Type1	7,87,549.89	141.21	5577	3.92	338.6%