


# HR ANALYTICS DASHBOARD

Human  
Resources

Research &  
Development

Sales

## Attrition by Age



Count of Employee  
**1413**

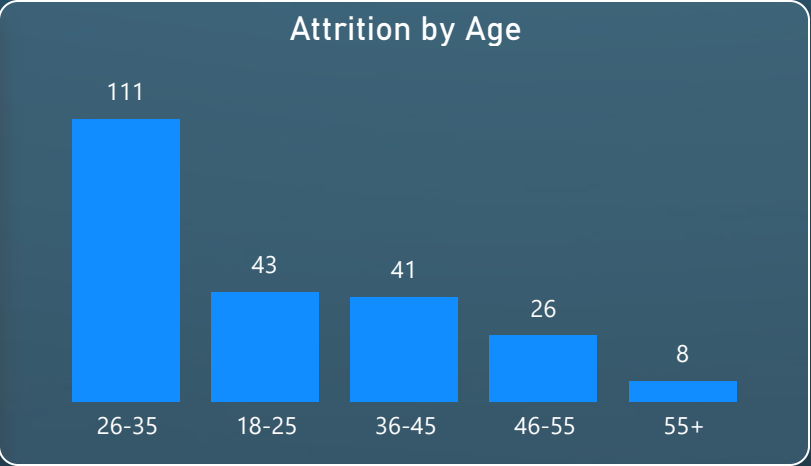
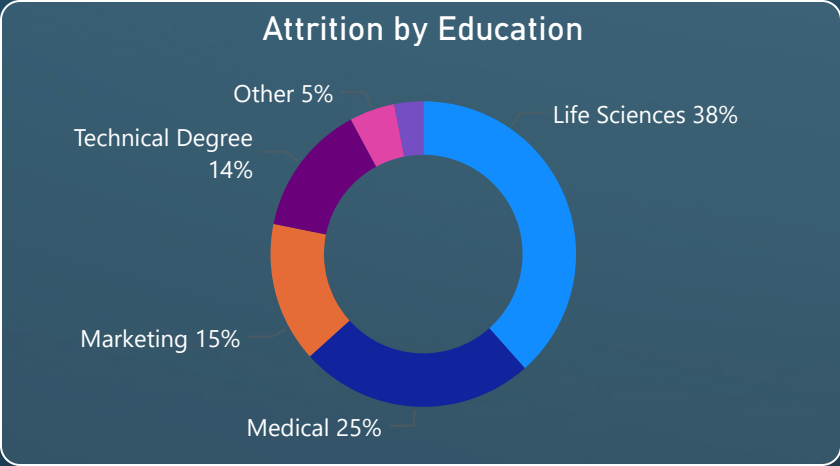
Attrition  
**229**

Attrition Rate  
**16.2%**

Avg Age  
**37**

Avg Salary  
**6.5K**

Avg Years  
**7.0**



JobRole	1	2	3	4	Total
Healthcare Representative	2	2	1	4	9
Human Resources	5	2	3	2	12
Laboratory Technician	18	8	21	13	60
Manager	1	2	1	1	5
Manufacturing Director	2	2	3	2	9
Research Director	0	1	1	0	2
Research Scientist	11	10	14	9	44
Sales Executive	16	9	18	12	55
Sales Representative	7	10	9	7	33
Total	62	46	71	50	229

