

HR ANALYTICS DASHBOARD

Associates
Degree

Bachelor's
Degree

Doctoral
Degree

High School

Master's
Degree

Overall Employee

1470

Attrition

237

Attrition Rate

16.12%

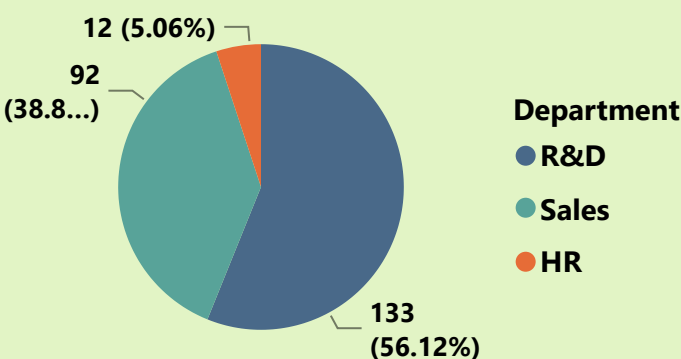
Active Employee

1233

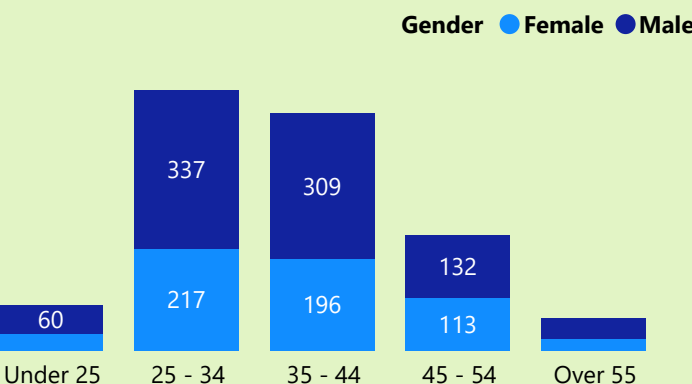
Average Age

37

Department Wise Attrition



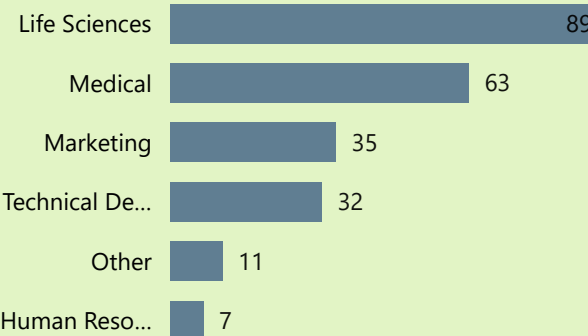
No. of Employee by Age Group



Job Satisfaction Rating

| Job Role | 1 | 2 | 3 | 4 | Total |
|------------------------|-----|-----|-----|-----|-------|
| Human Resources | 10 | 16 | 13 | 13 | 52 |
| Laboratory Technician | 56 | 48 | 75 | 80 | 259 |
| Manager | 21 | 21 | 27 | 33 | 102 |
| Manufacturing Director | 26 | 32 | 49 | 38 | 145 |
| Research Director | 15 | 16 | 27 | 22 | 80 |
| Research Scientist | 54 | 53 | 90 | 95 | 292 |
| Sales Executive | 69 | 54 | 91 | 112 | 326 |
| Total | 289 | 280 | 442 | 459 | 1470 |

Education Field Wise Attrition



Attrition by Age and Gender

