

# Executive Sales Dashboard

Country

Year Month

Quarter

Num Orders vs Last Week

309

↑ 3.0%

Profit Week Comparison

2.8K

↓ -8.5%

Revenue Week Comparison

6.6K

↓ -3.0%

Unique Customers (Month)

1,063

↑ 19.7%

Unique Customers (week)

286

↑ 4.8%

Profit Month Comparison (M2M)

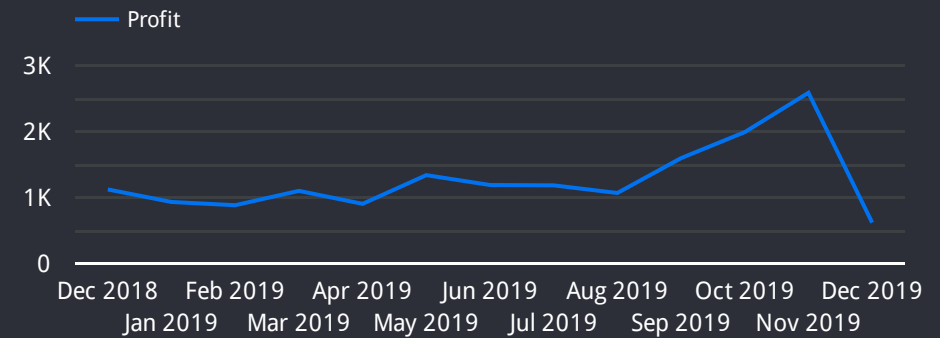
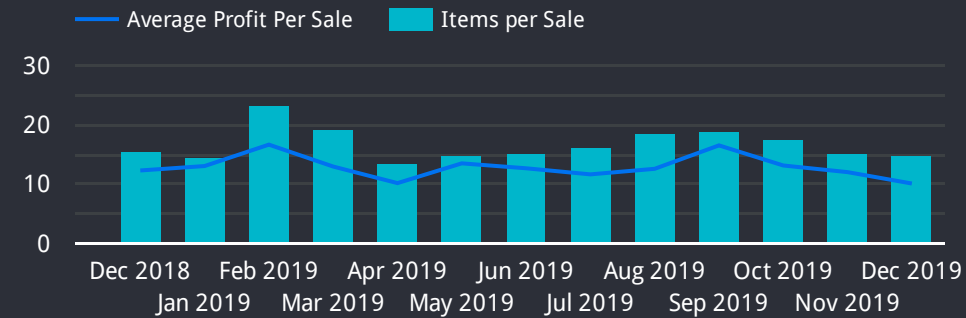
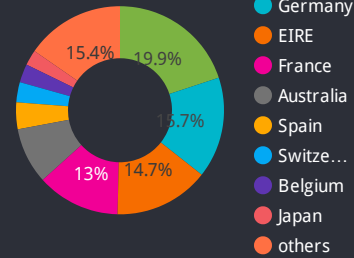
£492.21

↓ -9.6%

Profit Month Comparison (Y2Y)

£2.58K

↑ 30.0%



No Orders all time

9,495

Profit all time

16.5K

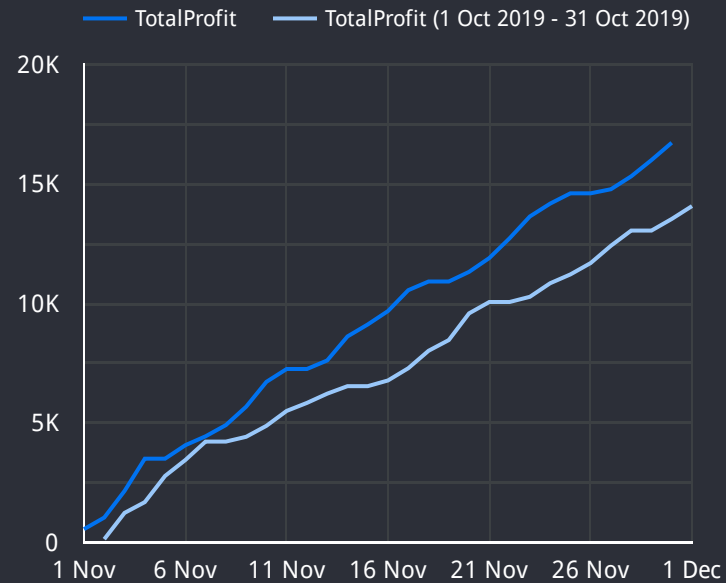
Total Sales all time

272.5K

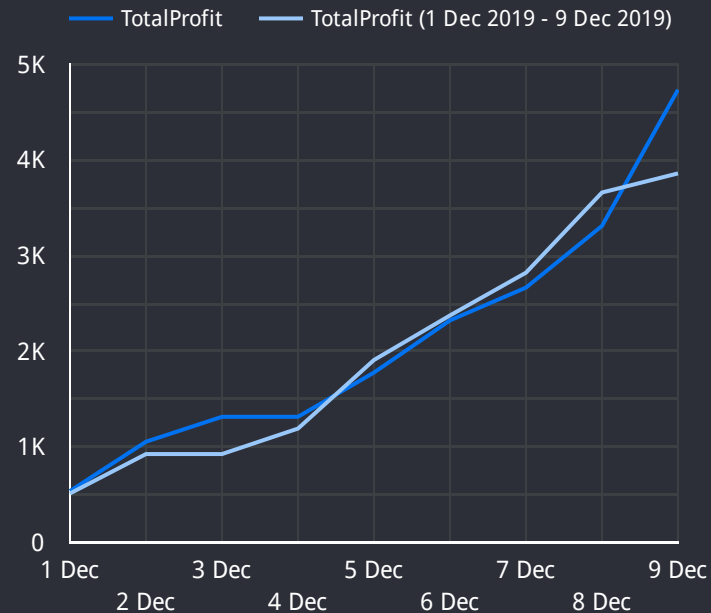
NoCustomers all time

3.2K

Profit (Month to Month Comparison)



Profit (Comparison to Last Year)



TotalSale

