



BROOKLYN NETS (26-56)

LAST GAME STARTERS

PLAYER / 2024-25 REGULAR SEASON AVERAGES

#22	Jalen Wilson				F • 6-6 • 230 • Kansas • 2nd Season		
GP/GS		PPG	RPG	APG	SPG	BPG	MPG
79/22		9.5	3.4	1.8	0.5	0.1	25.7
#9	Trendon Watford				F • 6-9 • 242 • Louisiana State • 4th Season		
GP/GS		PPG	RPG	APG	SPG	BPG	MPG
44/6		10.2	3.6	2.6	0.6	0.3	20.7
#33	Nic Claxton				C • 6-11 • 226 • Georgia • 6th Season		
GP/GS		PPG	RPG	APG	SPG	BPG	MPG
70/62		10.3	7.4	2.2	0.9	1.4	26.9
#45	Keon Johnson				G • 6-4 • 192 • Tennessee • 4th Season		
GP/GS		PPG	RPG	APG	SPG	BPG	MPG
79/56		10.6	3.8	2.2	1.0	0.4	24.4
#13	Tyrese Martin				F • 6-6 • 215 • Connecticut • 2nd Season		
GP/GS		PPG	RPG	APG	SPG	BPG	MPG
60/11		8.7	3.7	2.0	0.6	0.2	21.9

2024-25 REGULAR SEASON NETS RECORDS

	RECORD	HOME	ROAD	OT
OVERALL	26-56	12-29	14-27	0-4
WESTERN	12-19	4-11	8-8	0-2
EASTERN	14-37	8-18	6-19	0-2
ATLANTIC	3-13	1-7	2-6	0-1

STREAKS

OVERALL	Lost 2
HOME	Lost 1
ROAD	Lost 1

2024-25 REG. SEASON SCHEDULE

DATE	OPPONENT	SCORE	RECORD
10/23	@ Hawks	116-120	L 0-1
10/25	@ Magic	101-116	L 0-2
10/27	vs. Bucks	115-102	W 1-2
10/29	vs. Nuggets	139-144*	L 1-3
10/30	@ Grizzlies	119-106	W 2-3
11/1	vs. Bulls	120-112	W 3-3
11/3	vs. Pistons	92-106	L 3-4
11/4	vs. Grizzlies	106-104	W 4-4
11/8	@ Celtics	104-108*	L 4-5
11/9	@ Cavaliers	100-105	L 4-6
11/11	@ Pelicans	107-105	W 5-6
11/13	vs. Celtics	114-139	L 5-7
11/15	@ Knicks	122-124	L 5-8
11/17	@ Knicks	104-114	L 5-9
11/19	vs. Hornets	116-115	W 6-9
11/22	@ 76ers	98-113	L 6-10
11/24	@ Kings	108-103	W 7-10
11/25	@ Warriors	128-120	W 8-10
11/27	@ Suns	127-117	W 9-10
11/29	vs. Magic	100-123	L 9-11
12/1	vs. Magic	92-100	L 9-12
12/2	@ Bulls	102-128	L 9-13
12/4	vs. Pacers	99-90	W 10-13
12/8	vs. Bucks	113-118	L 10-14
12/13	@ Grizzlies	119-135	L 10-15
12/16	vs. Cavaliers	101-130	L 10-16
12/19	@ Raptors	101-94	W 11-16
12/21	vs. Jazz	94-105	L 11-17
12/23	@ Heat	95-110	L 11-18
12/26	@ Bucks	111-105	W 12-18
12/27	vs. Spurs	87-96	L 12-19
12/29	@ Magic	101-102	L 12-20
1/1	@ Raptors	113-130	L 12-21
1/2	@ Bucks	113-110	W 13-21
1/4	vs. 76ers	94-123	L 13-22
1/6	vs. Pacers	99-113	L 13-23
1/8	vs. Pistons	98-113	L 13-24
1/10	@ Nuggets	105-124	L 13-25
1/12	@ Jazz	111-112*	L 13-26
1/14	@ Trail Blazers	132-114	W 14-26
1/15	@ Clippers	67-126	L 14-27
1/17	@ Lakers	101-102	L 14-28
1/19	@ Thunder	101-127	L 14-29
1/21	vs. Knicks	95-99	L 14-30
1/22	vs. Suns	84-108	L 14-31
1/25	vs. Heat	97-106	L 14-32
1/27	vs. Kings	96-110	L 14-33
1/29	@ Hornets	104-83	W 15-33
2/1	@ Rockets	110-98	W 16-33
2/4	vs. Rockets	99-97	W 17-33
2/5	vs. Wizards	102-119	L 17-34
2/7	vs. Heat	102-86	W 18-34
2/10	vs. Hornets	97-89	W 19-34
2/12	vs. 76ers	100-96	W 20-34
2/20	vs. Cavaliers	97-110	L 20-35
2/22	@ 76ers	105-103	W 21-35
2/24	@ Wizards	99-107	L 21-36
2/26	vs. Thunder	121-129	L 21-37
2/28	vs. Trail Blazers	102-121	L 21-38
3/1	@ Pistons	94-115	L 21-39
3/4	@ Spurs	113-127	L 21-40
3/6	vs. Warriors	119-121	L 21-41
3/8	@ Hornets	102-105	L 21-42
3/10	vs. Lakers	111-108	W 22-42
3/11	@ Cavaliers	104-109	L 22-43
3/13	@ Bulls	110-116	L 22-44
3/15	vs. Celtics	113-115	L 22-45
3/16	vs. Hawks	122-114	W 23-45
3/18	@ Celtics	96-104	L 23-46
3/20	@ Pacers	99-105*	L 23-47
3/22	@ Pacers	103-108	L 23-48
3/24	vs. Mavericks	101-120	L 23-49
3/26	vs. Raptors	86-116	L 23-50
3/28	vs. Clippers	100-132	L 23-51
3/29	@ Wizards	115-112	W 24-51
3/31	@ Mavericks	113-109	W 25-51
4/3	vs. Timberwolves	90-105	L 25-52
4/6	vs. Raptors	109-120	L 25-53
4/8	vs. Pelicans	119-114	W 26-53
4/10	vs. Hawks	109-133	L 26-54
4/11	@ Timberwolves	91-117	L 26-55
4/13	vs. Knicks	105-113	L 26-56

All Times Brooklyn Time (ET)
* Overtime Periods

2024-25 REG. SEASON RECORD BY MONTH

Oct: (2-3); Nov: (7-8); Dec: (3-9); Jan: (3-13); Feb: (6-5); Mar: (4-13); Apr: (1-5)



NO.	PLAYER	POS.	HT.	WT.	BIRTHDATE	PRIOR TO NBA/HOME COUNTRY	NBA EXP.
4	Reece Beekman*	G	6-1	198	10/08/2001	Virginia/USA	R
33	Nic Claxton	C	6-11	226	04/17/1999	Georgia/USA	5
21	Noah Clowney	F/C	6-9	230	07/14/2004	Alabama/USA	1
10	Tyson Etienne*	G	6-2	200	09/17/1999	Wichita State/USA	R
12	Tosan Evbuomwan*	F	6-7	217	02/16/2001	Princeton/England	1
2	Cam Johnson	F	6-8	225	03/03/1996	North Carolina/USA	5
45	Keon Johnson	G	6-4	192	03/10/2002	Tennessee/USA	3
27	Maxwell Lewis	F	6-7	215	07/27/2002	Pepperdine/USA	1
13	Tyrese Martin	F	6-6	215	03/07/1999	Connecticut/USA	1
14	De'Anthony Melton	G	6-2	201	05/28/1998	Southern California/USA	6
1	D'Angelo Russell	G	6-3	200	02/23/1996	Ohio State/USA	9
20	Day'Ron Sharpe	C	6-9	265	11/06/2001	North Carolina/USA	3
24	Cam Thomas	G	6-3	215	10/13/2001	Louisiana State/USA	3
26	Drew Timme	F	6-10	235	09/09/2000	Gonzaga/USA	R
9	Trendon Watford	G/F	6-9	242	11/09/2000	Louisiana State/USA	3
0	Dariq Whitehead	G/F	6-6	224	08/01/2004	Duke/USA	1
8	Ziaire Williams	F	6-9	205	09/12/2001	Stanford/USA	3
22	Jalen Wilson	F	6-6	230	11/04/2000	Kansas/USA	1

*Player under two-way contract

STAFF

Head Coach
Assistant Coach
Assistant Coach
Assistant Coach
Assistant Coach
Assistant Coach
Assistant Coach
Assistant Coach
Assistant Coach

Jordi Fernández (INFEC)
Steve Hetzel (Michigan State)
Juwan Howard (Michigan)
Jay Hernandez (Hofstra)
Dutch Gaitley (Temple)
Deividas Dulkys (Florida State)
Ryan Forehan-Kelly (California)
Connor Griffin (Washington)
Corey Vinson (New Orleans)
Travis Bader (Oakland)

Director of High Performance
Assistant Director of High Performance
Head of Rehab Therapies
Head of Performance Therapies
Head Strength & Conditioning Coach
Head Athletic Trainer

Ben Williams (Portsmouth)
Dan Meehan (Australian Catholic)
Stefania Rizzo (British Columbia)
James Moore (King's College London)
Dave Regan (Australian Catholic)
Geoff Staton (North Carolina)

PRONUNCIATION GUIDE

Reece Beekman (BEAK-min); **Tyson Etienne** (Eh-tee-ENN); **Tosan Evbuomwan** (TOE-sahn eh-WOAH-muh); **Drew Timme** (Timmy); **Dariq Whitehead** (duh-REEK); **Ziaire Williams** (zy-air)
Coaches: **Deividas Dulkys** (david-us dull-kiss)

NUMERICAL ROSTER

0 Dariq Whitehead	14 De'Anthony Melton
1 D'Angelo Russell	20 Day'Ron Sharpe
2 Cam Johnson	21 Noah Clowney
4 Reece Beekman	22 Jalen Wilson
8 Ziaire Williams	24 Cam Thomas
9 Trendon Watford	26 Drew Timme
10 Tyson Etienne	27 Maxwell Lewis
12 Tosan Evbuomwan	33 Nic Claxton
13 Tyrese Martin	45 Keon Johnson



TEAM AND PLAYER MILESTONES

- **FROM DEEP:** The Nets made 1,113 3-pointers this season (13.6 3FG/gm). See the chart for a look at the most triples made in a single season in team history. ----->

- This marks a new **franchise record** for 3-pointers made in a season for the third consecutive year.
- 38.7% of the Nets' points this season came from beyond the arc. This ranked as the sixth-highest percentage in the league, trailing only Boston (45.8%), Chicago (39.3%) and Cleveland (39.1%) in the East.

3FG	SEASON
1,113	2024-25
1,089	2023-24
1,048	2022-23
1,047	2018-19
1,041	2017-18

- **DISHING:** Brooklyn assisted on 66.9% of its made field goals this season. This marked the fifth-highest assist percentage in team history, and it's the highest since the 2007-08 campaign (67.4%).

- **CLAX MOVING UP THE CHARTS:** See the chart (**below**) for where Claxton currently ranks in various categories in the franchise's NBA history.

RK	PLAYER	BLKS	# TO	RK	PLAYER	REBS	# TO	RK	PLAYER	OREBS	# TO
2	George Johnson	863	331	6	Jayson Williams	3,328	931	8	Jason Collins	789	102
3	Buck Williams	696	164	7	Chris Morris	2,918	521	9	Sam Bowie	743	56
4	Mike Gminski	599	67	8	Richard Jefferson	2,627	230	10	George Johnson	712	25
5	Derrick Coleman	559	25	9	Keith Van Horn	2,398	1	11	Jason Kidd	698	11
6	Nic Claxton	534	--	10	Nic Claxton	2,397	--	12	Nic Claxton	687	--

- **DBL-DBLS:** Claxton has recorded 76 double-doubles in his career (all with points and rebounds). See the chart for a look at where he stands among the franchise leaders in points/rebounds double-doubles for a career (**left**) and where he stands in team history for double-doubles overall (**right**). ----->

- **D'Angelo Russell** has notched 22 total double-doubles in his Brooklyn tenure, 21 of which involved points and assists. See the chart (**below**) for where that ranks in franchise history for a career.

RK	PLAYER	#	RK	PLAYER	#
5	Jason Kidd	97	6	Jayson Williams	94
6	Jayson Williams	94	7	Kenny Anderson	93
7	Sam Bowie	86	8	Sam Bowie	86
8	Keith Van Horn	80	9	Keith Van Horn	80
9	Nic Claxton	76	10	Nic Claxton	76

- **3FGM:** See the chart for where several current Nets rank on the Nets' all-time 3FGM leaderboard (**far right**).

- **Jalen Wilson** (146 3FGM) ranks fifth in Nets history for 3FGM in a player's first two seasons. **Noah Clowney** (99) is ninth.
- See the chart for the players with the most 3FGM in Nets' history prior to turning 21 years old.

RK	PLAYER	#
10	Mookie Blaylock	26
11	Sam Cassell	25
12	D'Angelo Russell	21
13	Chris Childs	20

RK	PLAYER	3FGM
8	Kyrie Irving	438
9	D'Angelo Russell	381
10	Chris Morris	368
11	Cam Johnson	353
12	Keith Van Horn	335
13	Bojan Bogdanović	319
14	Cam Thomas	310

- **MINS:** See the chart (**below**) for the players to play the most minutes in a Nets uniform among those drafted by the franchise: *Note: Claxton was the latest drafted among those ahead of him.

RK	PLAYER	MINS	DRAFT	#
8	Kenny Anderson	9,962	1991	2
9	Kenyon Martin	9,656	2000	1
10	Mike O'Koren	8,687	1980	6
11	Nic Claxton	8,028	2019	31

RK	PLAYER	3FGM
1	Noah Clowney	99
2	Ryan Anderson	69
3	Cam Thomas	47

- **CJ TRIPLES:** Cam Johnson drained 159 3-pointers this season. His single-season career high is 166 triples in 2021-22 with Phoenix. See the chart for a look at where this ranks for a single season in Nets history. ----->

- Johnson set career-high totals in various categories this season, including points (1,070), field goals (355), free throws (201), assists (194), blocks (25) and minutes (1,800). See Johnson's section for a full breakdown of his career year.

RK	PLAYER	3FG	SEASON
8	Deron Williams	169	2012-13
9	Royce O'Neale	163	2022-23
10	Joe Johnson	162	2013-14
11	Cam Johnson	159	2024-25

- **CLAX BLOCKS:** See the chart for a look at the most blocks over a three-season span in franchise NBA history (consecutive seasons with the team – courtesy of Elias). ----->

- Clax finished 10th in the NBA in bpg (1.4). This was the third-straight season he finishes top 10, joining Lopez (2008-17 – six seasons) and **George T. Johnson** (1977-80 – three seasons) as the only players to finish top 10 in bpg in three straight seasons in team history.
- Over the last three seasons, only Milwaukee's **Brook Lopez** (530) and Utah's **Walker Kessler** (465) have more blocks than Claxton.

PLAYER	SEASONS	BLKS
George T. Johnson	1977-80	785
Nic Claxton	2022-25	435
Chris Dudley	1990-93	435



NETS NOTABLES

- See the chart (**below**) for a look at Nets who averaged career highs in various categories this season (excludes players in either their first or second NBA season – min. 40 games played).

PPG		RPG		APG		SPG		MPG	
PLAYER	#	PLAYER	#	PLAYER	#	PLAYER	#	PLAYER	#
Cam Johnson	18.8	Day'Ron Sharpe	6.6	Cam Johnson	3.4	Keon Johnson	1.0	Cam Johnson	31.6
Keon Johnson	10.6	Ziaire Williams	4.6	Trendon Watford	2.6	Ziaire Williams	1.0	Ziaire Williams	24.5
Trendon Watford	10.2	Keon Johnson	3.8	Nic Claxton	2.2	Nic Claxton	0.9	Trendon Watford	20.7
Ziaire Williams	10.0					Day'Ron Sharpe	0.8	Day'Ron Sharpe	18.1
Day'Ron Sharpe	7.9					Trendon Watford	0.6		

- **KEON:** Keon Johnson had 11 20-point performances this season. He had two such games for his career entering this season.
- **WILSON:** See the chart for a look at the players in Nets' history with the most 3-pointers made through their first two NBA seasons. ----- ➤
 - Wilson is 14th in 3FGM among players from the 2023 draft class, trailing only **Toumani Camara** (189) among second round picks (Wilson was selected 51st overall).
 - Thursday's performance matched the second-most triples made by a Net off the bench this season (**Dariq Whitehead**, 6 – 12/2 at CHI and **Tyrese Martin**, 8 – 11/27 at PHX).
 - Over his last five appearances, Wilson has averaged 15.0 ppg (.474 3FG % - 18-of-38), 5.6 rpg and 3.2 apg over 26.4 mpg, including a pair of 20-point performances (20 points at Washington on 3/29). He's drained four or more 3-pointers in five of his last 10 appearances after recording two such games in his first 111 career appearances.
- **DARIQ:** Dariq Whitehead made multiple 3-pointers in eight of 20 appearances this season. In a small sample size, he shot 33-of-74 (.446) from deep with Brooklyn this year, including 32-of-64 (.500) on catch-and-shoot attempts.
- **CLAX CAREER-HIGH DISHING:** See the chart for the only players in franchise history to average 2.0+ apg and 2.0+ offensive rebounds per game in consecutive seasons (*Claxton is on pace to do so this season). ---- ➤
 - He averaged a **career high** in apg (2.2) this season.
- **Z FROM DEEP:** Ziaire Williams drained a **career-high** 103 3-pointers this season (previous high: 76 in 2021-22). He had made 83 3-pointers over the last two seasons.
 - Williams made four or more 3-pointers in six of his last 21 appearances (since 2/24). He had seven such games in his career prior to this stretch (192 games).
 - Z set several **career highs** this season, including ppg (10.0), rpg (4.6), orpg (1.0), spg (1.0) and mpg (24.5).
- **Z ON D:** Z is averaged 2.6 deflections/gm this season. See the chart for the highest mark in that category by a Net since the start of hustle stat tracking (2016-17 – min. 50 games).

PLAYER	3FG	SEASONS
Kerry Kittles	268	1996-98
Bojan Bogdanović	220	2014-16
Mirza Teletović	173	2012-14
Jalen Wilson	146	2023-25
Caris LeVert	144	2016-18

PLAYER	SEASONS
Nic Claxton	2023-25
Kenyon Martin	2002-04
Derrick Coleman	1990-95
Chris Morris	1990-92
Sam Bowie	1990-92
Bernard King	1977-79

PLAYER	SEASON	DEF/GM	MPG
Kyrie Irving	2020-21	2.9	34.9
Ziaire Williams	2024-25	2.6	24.5
Dennis Smith Jr.	2023-24	2.4	19.3
Nic Claxton	2022-23	2.3	29.9
Bruce Brown	2021-22	2.3	24.6
Caris LeVert	2017-18	2.3	26.2

THANKS TO FRANK — NETS CELEBRATE 'NETS ON YES' LEGEND

- The Nets celebrated **Frank DiGraci**, the Nets on YES coordinating producer for 22 seasons, as he led his final game with the network on 4/13/25 before assuming the role for NBC's NBA coverage next season.
- **DIGRACI'S DIGITS – BY THE NUMBERS:** See below for Frank's Nets on YES tenure by the numbers:
 - **2** – time NBA Broadcast Award Winner
 - **15** – time New York Emmy winner with YES (21 total for his career)
 - **15** – Emmy award winning broadcasters under DiGraci's tutelage: **Ian Eagle** (10), **Sarah Kustok** (two), **Marv Albert** (one), **Mike Fratello** (one) and **Jim Spanarkel** (one).
 - **22** – seasons as the Nets' producer on YES Network (26 seasons producing Nets games overall)
 - **67** – in 2019, DiGraci, Eagle and Kustok became the first live sports producer-play-by-play-analyst trio to win a New York Emmy in the same year in the 67-year history of the award.
 - **1,800+** – games across 26 seasons, including over 1,500 for Nets on YES.
 - **2022** – the year DiGraci was awarded the Todd Harris Award, which is awarded annually by the NBA to recognize a broadcaster who is "the ultimate team player who inspires us to make every day brighter."



POST ASB HIGHLIGHTS + MARCH RECAP

- **CJ: Cam Johnson** set a new **career high** for assists in a single month with 62 in March. Previous high: 48 in Nov. '24. He notched 43 assists over his last seven games of the month alone (6.1 apg).
 - See the chart for a look at where some of Johnson's averages in March rank among the best for a single month in his career (min. eight games played). >
 - CJ has recorded five or more assists in a **career-long** four consecutive games. He notched at least five assists in eight March games. He had seven such games over the first five months of the season and had 11 in his career prior to this year
- **Z FROM DEEP:** See the chart for a look at the highest 3FG total for **Ziaire Williams** in any month of his career. - >
 - Over 15 games played in March, Williams averaged a **career-high** 11.1 ppg (.415 FG %, .337 3 FG %, .833 FT %), 3.9 rpg and 1.2 apg in 27.2 mpg.
 - All four of Williams' highest rpg average months have occurred this season (March was his fourth-highest average – min. eight games).
- **BOARDS: Nic Claxton** tallied his ninth game with at least five offensive rebounds last time against Toronto (3/26), which is one game shy of his career high (10 last season).
 - Seven of the nine games have come since the start of the New Year (four since the All-Star break).
 - See the chart for the highest orpg average for a month in Claxton's career (min. 10 games). ----- >
 - Clax averaged a **season-best** 8.1 rpg in March (excluding 8.3 rpg over four games in Oct.).
- **BLOCKS:** 3/26 against the Raptors was Claxton's 14th career game with five or more blocks, tying him with **Sam Bowie** for the fifth-most in team NBA history.
 - Claxton also recorded a **career-high** 44 assists in March (previous high: 39 in March '23 and '24).
- **MARTIN:** See the chart for Martin's March stats compared to the rest of the season. ----- >
 - Martin distributed a **career-high** 48 assists in March with an ast-to-tov ratio of 3.69 in 16 games. Over his first 41 games, he tallied 66 assists with a 1.27 ast-to-tov ratio.
 - He's made multiple 3-pointers in a **career-long** five consecutive games (previous long: three straight earlier this season: 1/27 – 2/5/25).
 - Among 59 players to attempt 85+ 3-pointers in March, Martin (35-of-85 - .412) ranked 13th in the NBA and fifth in the Eastern Conference in 3FG %, trailing only **Aaron Nesmith** (.458), **Sam Hauser** (.440), **Jordan Poole** (.421) and **Malik Beasley** (.417) in the East. Martin **led the Nets** in 3FGM in the month of March. Martin also shot 28-of-65 (.431) on catch-and-shoot 3FG in March.
- **KEON:** In 17 games played in March, **Keon Johnson** averaged 11.7 ppg (**season-best** .370 3FG % on 5.4 3FGA/gm), 4.1 rpg, 2.4 apg and 1.2 spg in 26.4 mpg.
 - Since the All-Star break, Johnson ranked tied for 22nd in the NBA and ninth in the East in total steals (34).
- **TEAM TRIPLES:** See the chart for a look at the most 3-pointers made by the Nets in a single month all-time. ----- >
 - 41.7% of the Nets points in March came from beyond the arc.
 - Boston (274) was the only Eastern Conference team with more made 3-pointers in March than the Nets.
- **TEAM DISHING:** Since the start of March, Brooklyn assisted on 69.0% of its made field goals, which was good for the second-highest percentage in the league and the highest in the East, trailing only Golden State (73.2%).

STAT	MARCH	RK	HIGH	MONTH
PPG	18.1	3rd	22.0	Dec. '24
RPG	5.2	3rd	5.9	Nov. '23
ORPG	1.3	3rd	1.9	Nov. '23
APG	4.8	1st	3.2	Feb. '25
SPG	1.2	4th	1.6	Feb. '23
MPG	31.0	5th	33.2	Dec. '24

MONTH	GP	3FG
March '25	15	33
Jan. '25	13	25
Feb. '25	11	23
Jan '24	14	18
March '22	14	18

MONTH	ORPG	GP
Dec. '23	2.9	14
Feb. '25	2.9	10
Jan. '24	2.9	14
March '25	2.7	15
March '24	2.7	16

STAT	MARCH	OCT-FEB
GP	16	41
PPG	11.3	7.7
3FG %	.412	.337
APG	3.0	1.6
10+ PTS	7	13

3FG	MONTH
247	March '25
245	Jan. '21
234	Nov. '24
234	Nov. '23
220	March '23

STRONG 24-25 ATTENDANCE AT BARCLAYS

- In 41 home games this season, the Nets welcomed 713,304 fans to Barclays Center, averaging 17,397 fans per contest.
 - Brooklyn hosted 25 sellouts this season. This finishes as the fourth-most in the Brooklyn era (2021-22).
 - See the chart for a look at the highest attended Nets regular season games at Barclays Center (**bold = this season**) and the highest average attendance seasons since the team relocated to the borough (research aided by Elias). ----- >
 - Brooklyn has five April home games, which is tied with Indiana, Atlanta, Boston and the LA Clippers for the most in the final month.

ATTEND.	DATE/OPP	SEASON	AVG.
18,413	3/6/25 vs. GSW	2022-23	17,669
18,241	11/20/22 vs. MEM	2023-24	17,568
18,235	3/19/23 vs. DEN	2024-25	17,397
18,224	1/2/23 vs. SAS	2021-22	17,355
18,215	3/10/25 vs. LAL	2013-14	17,252



TEAM TOP 10S + FOUR FACTORS

- **C&S:** The Nets finished fifth in the league and third in the East in catch & shoot 3FG/gm (10.8).
- **DISHING:** Brooklyn ranked ninth in the league and fifth in the East ast % (.669).
 - The Nets ranked fifth in the league and third in the East in passes/gm (305.9).
- **FROM THE LINE:** Brooklyn shot .798 from the line on the road this season – seventh in the league and fourth in the East.
 - See the chart for a look at the best team FT % marks in Nets NBA history. *(above right)*.
- **OFF. BOARDS:** See the chart for a look at Brooklyn's offensive rebounding stats this season before and after the New Year. ----- >
- **CHARGES:** The Nets drew 41 total charges – which was sixth in the league and was second in the East this season.
 - Brooklyn had nine charges taken all of last season (fewest in NBA).
- **FORCING TOVS:** The Nets were 12th in the league and were fifth in the East in opp. tov/gm (15.0)
 - Brooklyn finished with its highest opp. tov/gm average since the 2013-14 season (15.8).
- **FOUR FACTORS:** See the chart for the Nets four factor stats this season. ----- >

FT %	FTA/GM	SEASON
.805	21.7	2021-22
.804	22.5	2020-21
.800	22.1	2022-23
.788	24.6	2016-17
.787	20.7	2024-25

STAT	2025	RK	2024	RK
GAMES	50	--	32	--
OREB DIFF	+84	5th	-19	18th
ORPG	12.1	8th	9.1	28th

FOUR FACTORS – 2024-25					
STAT	#	RANK	STAT	#	RANK
EFF FG %	.516	27th	OPP EFF FG %	.557	26th
FTA RATE	.240	20th	OPP FTA RATE	.280	28th
TOV %	.156	27th	OPP TOV %	.154	7th
OREB %	.294	16th	OPP OREB %	.301	23rd

TEAM NETS NOTABLES FROM FEB.

- **DEFENSE:** Brooklyn **led the league** in opponent ppg (105.0 ppg) in February.
 - See the chart for the only months in franchise history when the Nets have led the NBA in opponent ppg (min. 10 games) – courtesy of Elias. ----- >
 - Brooklyn finished with its lowest opponent ppg average in a month (min. 10 games played) since Jan. 2016 (102.0 ppg). The league average for ppg that season was 102.7 (compared to this season's 113.6 ppg).
 - The Nets' lead in opp. ppg over second-place Boston (107.3 ppg) was greater than the margin between second and sixth place in the category (sixth: Golden State – 108.9 ppg).
 - See the chart for a look at where some of Brooklyn's defensive metrics stood in Feb. ----- >
- See the chart *(below)* for the last time the Nets finished in the top five in both bpg and spg in the same month – via Elias:

MONTH	GP	BPG	RK	SPG	RK
Feb. '25	11	6.8	1st	9.6	5th
Dec. '96	15	6.5	2nd	9.9	3rd
- Brooklyn notched 75 total blocks in February. This is good for the most in any February for the Nets since Feb. 1999 (75 blocks).
- **OFFENSIVE GLASS:** See the chart for where Brooklyn ranked in various offensive rebounding-related categories across the league in Feb., ----- >
 - *Brooklyn's orpg mark in Feb. was the Nets' highest mark in a month with at least 10 games since March 1999 (15.3 – 17 games) – research aided by Elias. This was also the first time in nearly 26 years that the Nets averaged 15.0+ orpg in a month with at least 10 games.
 - February marked the third month in the Brooklyn era (since 2012-13) when the Nets led the league in orpg, joining Nov. 2018 (13.1 orpg) and March 2013 (13.7 orpg) – research aided by Elias.

MONTH	OPP. PPG	GP
Feb. '25	105.0	11
March '06	86.5	15
Feb. '04	84.3	13
Dec. '02	88.1	15
Feb. '93	99.0	12
Dec. '89	96.0	14
March '88	100.7	16

STAT	#	RK
OPP PPG	105.0	1st
BLKS	6.8	1st
OPP 3FG %	.323	5th
STLS	9.6	5th
OPP FG %	.453	6th
DEF RTG	110.4	6th
OPP TOV	16.3	6th

STAT	#	RK
OREB %	.372	1st
OREB	15.1*	1st
2ND PTS	17.0	6th



TIMME TIME

- **TIMME TIME:** In his second game since joining the Nets, **Drew Timme** tallied 19 points (9-of-14 FG, 1-of-1 FT), six boards (three offensive) and three assists in 29 minutes against the Wizards on 3/29.
 - Timme tallied the go-ahead basket (via goaltend) with 8.4 seconds left in regulation, giving Brooklyn a 113-112 lead (**Jalen Wilson** sealed the win with a pair of free throws with 1.2 seconds left).
 - Per Elias, Timme became the first player since at least 1997-98 to record a go-ahead winning basket with under 10 seconds left (fourth quarter or OT) in either their first or second NBA appearance.
- **DEBUT:** In his NBA debut on 3/28, Timme finished with 11 points (4-of-6 FG, 1-of-3 3FG, 2-of-3 FT), 10 rebounds (four offensive) and an assist in 25 minutes off the bench against the Clippers on Friday.
- **THROUGH TWO:** Through two career games, Timme totaled 30 points (13-of-20 FG), 16 rebounds (seven offensive) and four assists over 54 minutes played. *See the chart for a list of the only players in Nets history to record 30+ points and 15+ rebounds through their first two NBA games.* ----- >
 - Timme is the first player in the NBA to tally at least 30 points and 15 rebounds off the bench across their first two career appearances since **Luol Deng** in 2004-05 (43 pts, 15 rebs).
 - *See the chart for a look at the only players to record a double-double in their NBA debut in Nets history (*reserve).* ----- >
 - He became the 22nd player in league history to notch a double-double off the bench in their debut. Current Nets assistant coach **Juwan Howard** is one of the other 21 players to do so (10 pts and 11 rebs on 11/19/84 with Washington vs. Boston).
 - Timme had 17 double-doubles in 29 appearances with the Long Island Nets, Brooklyn's NBA G League affiliate, this season. He was the only player to average 20.0 ppg and 10.0 rpg in the G League regular season.
- **TIMME W/ LI:** Forward **Drew Timme** was named NBA G League Player of the Week for game played 3/17 – 3/23 on Tuesday.
 - He averaged 35.7 ppg (.684 FG %, .636 3FG %), 12.7 rpg, 2.0 apg and 2.0 spg in 35.7 mpg, while leading Long Island to a 2-1 record.
 - Timme tallied a **career-high** 50 points on Motor City on 3/22, becoming just the second player in LI Nets - history to notch a 50-point performance (**Isaiah Whitehead** – 57 points – 2/25/18).
 - Timme signed a multi-year contract with Brooklyn on 3/28/25.
 - Over 29 regular season appearances (28 starts) with Long Island this season, Timme averaged 23.9 ppg (eighth in the league – .570 FG %, .385 3FG %, .731 FT %), 10.3 rpg (fourth in the league), 4.1 apg and 1.0 spg in 35.6 mpg *See the chart for a look at his statistical improvement this season with LI compared to last season with the Wisconsin Herd (Milwaukee's NBA G League affiliate).* ----- >
 - He went undrafted in the 2023 NBA Draft after spending four years (2019-23) at Gonzaga, where he departed as the program's all-time leading scorer (2,307).

PLAYER	SEASON	PTS	REBS	FG %	MINS
Drew Timme	2024-25	30	16	.650	54
Derrick Coleman	1990-91	30	21	.500	60
Buck Williams	1981-82	37	31	.536	73
Calvin Natt	1979-90	32	26	.452	78

PLAYER	DATE/OPP	PTS	REBS	MINS
Drew Timme*	3/28/25 vs. LAC	11	10	25
Terrence Williams*	10/28/09 @ MIN	15	10	31
Derrick Coleman*	11/2/90 @ IND	11	12	25
Buck Williams	10/30/81 vs. NYK	19	17	34
Calvin Natt	10/12/79 vs. CLE	20	19	42

STAT	w/ LI	w/ WI
GP	29	13
PPG	23.9	9.0
RPG	10.3	6.3
APG	4.1	1.7
SPG	1.0	0.3
MPG	35.6	20.8



STRONG SEASON FROM NETS BIGS

- **CLAX ATTACK:** In February, Claxton averaged 12.5 ppg (.559 FG %), 6.8 rpg (2.9 orpg), 2.3 apg and 2.5 bpg in 28.6 mpg over 10 games.
- **BLOCK PARTY IN FEB.:** Claxton rejected 25 shots in February (2.5 bpg).
 - See the chart for a look at the league-leaders in total blocks in February. ----- >
 - Claxton is the first Net to lead the league (or finish tied for the league-lead) in total blocks in a full month since **Shawn Bradley** in Dec. 1996 (53 blocks) – research aided by Elias.
 - Claxton recorded multiple blocks in an **NBA-best** seven consecutive games (2/4 – 2/22) in February, including a pair of games with five blocks (2/12 and 2/22 against Philadelphia) – he was the only player with multiple such performances in the month.

BLKS	PLAYER	TEAM
25	Nic Claxton	Nets
25	Evan Mobley	Cavs
22	Brook Lopez	Bucks
22	Walker Kessler	Jazz
21	four players	--

MONTH	ORPG	GP
Oct. '22	3.4	7
Nov. '22	3.4	8
Jan. '22	3.3	8
Feb. '25	2.9	10
Dec. '23	2.9	14

- **OREBS:** Claxton recorded multiple offensive rebounds in each of his last seven appearances in February, including six against Cleveland on 2/20 and a **season-high** seven vs. Philadelphia on 2/22.
 - See the chart for the highest orpg average for a single month in Claxton's career (min. five games played that month). ----- >

- **BUZZER-BEATER:** Claxton's game-winning buzzer beater off the glass on 2/22 at Philadelphia marked the first by a Net since **Kyrie Irving's** game-winner at Toronto on 12/16/22. Claxton joined Irving, **Brook Lopez**, **Randy Foye** and **Joe Johnson** (5x) as the only Nets in the Brooklyn era (since 2012-13) to record a game-winning buzzer-beater.

PLAYER	TEAM	DATE/OPP.	BLKS	FINAL
Nic Claxton	Nets	2/22/25 @ PHI	5	105-103
Andrew Bogut	Bucks	12/8/10 vs. IND	5	97-95
David Robinson	Spurs	3/10/98 vs. NJ	6	79-78

- See the chart for the only players in the NBA since at least 1997-98 to finish with five-plus blocks and a game-winning buzzer-beater in the same contest - all 'buzzer-beater' stat research aided by Elias. ----- >

- **23-24:** Nic Claxton averaged 11.8 ppg (.629 FG), 9.9 rpg (2.7 orpg), 2.1 apg and 2.1 bpg in 29.8 mpg.

- Claxton is the longest-tenured member of the Nets and re-signed on a multi-year contract with the organization on 7/6/24.
- Last season, Claxton joined **Kris Humphries** (two seasons, 2010-12), **Derrick Coleman** (five seasons, 1990-95), **Buck Williams** (eight seasons, 1981-89) and **Bernard King** (two seasons, 1977-79) as the only players in Nets history to record 25+ points/rebounds double-doubles in consecutive seasons.

- **FG % LEADER:** Claxton finished fifth in the NBA in FG % (.629) last season after **leading the league** in the category during the 2022-23 campaign (.705) with his **franchise-record** mark.

- See the chart for a look at the highest FG % by a Net in NBA history among qualifying seasons. ----- >

PLAYER	FG %	SEASON
Nic Claxton	.705	2022-23
Jarrett Allen	.649	2019-20
Nic Claxton	.629	2023-24
Mikki Moore	.609	2006-07

- **SHARPE:** Day'Ron Sharpe had a career night in his first start of the season. He finished with a **career-high** 25 points (**season-high-tying** 8-of-10 FG, **career-high-tying** 2-of-3 3FG, **career-high** 7-of-7 FT), **season-high** 15 rebounds (seven offensive), **career-high-tying** five assists, two steals and three blocks in a **season-high** 31 minutes (+20) against the Thunder on 2/26.

- This marked Sharpe's fourth career 20-point game (first this season) and his 14th career double-double (fourth of the season).
- Only players in team history since 2000 to record 25/15/5 – **Kevin Durant** (2x), **Vince Carter**, **Jason Kidd** and **Richard Jefferson**.

- **SHARPE FEB.:** In 11 games played in February, Sharpe averaged 10.7 ppg (.641 FG %), 7.3 rpg (3.5 orpg), 2.4 apg and 1.5 bpg in 18.6 mpg.

- See the chart for a look at where Sharpe's Feb. stats (and Jan. stats) rank among the best in his career (**below** – min. eight games):

PPG		RPG		ORPG		APG		BPG		+/-	
#	MONTH	#	MONTH	#	MONTH	#	MONTH	#	MONTH	#	MONTH
10.7	Feb. '25	7.5	Dec. '23	3.5	Feb. '25	2.4	Feb. '25	1.5	Feb. '25	+59	Dec. '23
9.3	Jan. '22	7.3	Feb. '25	3.3	four times	2.2	Dec. '23	1.1	Dec. '23	+56	Feb. '25
8.6	Jan. '25	7.0	Jan. '25	--	incl. Jan '25	2.2	March '25	1.1	March '23	+44	Nov. '23

- See the chart for a look at the only players in team NBA history to average 3.5+ orpg in a month (min. 10 games) while averaging under 20.0 mpg – courtesy of Elias. ----- >

PLAYER	MONTH	ORPG	MPG	GP
Chris Dudley	Jan. '92	4.1	18.5	15
Day'Ron Sharpe	Feb. '25	3.5	18.6	11
Chris Dudley	Dec. '91	3.7	19.0	14

- **SHARPE JAN.:** Sharpe finished January with three double-doubles. He was joined by **Onyeka Okongwu** (four), **Jonas Valanciūnas** (two), **Nick Richards** (two) and **Clint Capela** (two) as the only players with multiple double-doubles off the bench in January.

- In 15 games played in January, Sharpe averaged 8.6 ppg (.531 FG %), 7.0 rpg (3.3 orpg) and 1.8 apg in 18.9 mpg (+10).

- **1/6 vs. IND:** Sharpe contributed a then **season-high** 16 points (8-of-13 FG), 13 boards (**career-high-tying** nine offensive rebounds) and a **career-high-tying** five assists in 22 minutes (+9) vs. Indiana on 1/6. This was Sharpe's 11th career double-double.

- **23-24:** Sharpe grabbed double digit rebounds 13 times last season. More than half of those performances (seven) came in fewer than 20 minutes played.

- The only player in the league with more double digit rebound games in fewer than 20 minutes played was **Andre Drummond** (13).

- **SEASON-BY-SEASON:** See the chart for key stats by season for Sharpe. ----- >

STAT	24-25	23-24	22-23	21-22
GAMES	50	61	48	32
MPG	18.1	15.1	11.5	12.2
PPG	7.9	6.8	4.7	6.2
RPG	6.6	6.4	4.2	5.0
ORPG	3.0	2.6	2.1	2.5
APG	1.8	1.4	0.8	0.5
SPG	0.8	0.4	0.3	0.3
DBL-DBLS	4	6	2	2



ZIAIRE WILLIAMS

- **STRONG NUMBERS:** See the chart for a look at **Ziaire Williams'** stats this season with Brooklyn compared to his career averages during his Memphis tenure (2021-24, **bold = career high**). ----- >
- **ON BOTH ENDS:** In his return to Memphis on 10/30, Z finished with 17 points (6-of-10 FG, 1-of-4 3FG, 4-of-5 FT), three assists and a **career-high** four steals in 24 minutes off the bench (+11).
 - He became just the second Net in the last 20 seasons to record 15+ points and four or more steals in under 25 minutes, joining **Andray Blatche** (18 points, four steals, 20 minutes at Atlanta, 3/9/13).
- **11/8 AT BOS:** Williams finished with nine points (4-of-11 FG), a **career-high 12 rebounds** (career-high-tying four offensive) and an assist in 23 minutes as a reserve.
 - This was Williams' second career double-digit rebounding game of his career, and he finished a point shy of his second career double-double (16 points and 10 boards at Washington with Memphis, 10/28/23). Six of his 12 boards came in the fourth.
- **Z DBL-DBL:** In his fourth start of the season, Williams recorded his second-career double-double (first as a Net), finishing with 19 points (6-of-11 FG, 2-of-3 3FG, 5-of-6 FT), 10 rebounds, four dimes and a pair of steals in a **season-high** 37 minutes at Golden State on 11/24.
- **SCORING STREAK:** Z scored 10 or more points in a **career-long** six consecutive games from 1/4 – 1/14/25, over which he averaged 13.7 ppg (.455 FG %, .429 3FG %, .850 FT %), 5.7 rpg, 2.5 apg and 1.3 spg over 26.3 mpg.
 - Williams grabbed at least five rebounds in eight of 11 appearances in Feb. See the chart for the best rebounding months of Z's career (min. eight games played).

STAT	W/ BKN	W/ MEM
GP	63	150
MPG	24.5	19.6
PPG	10.0	7.5
FG %	.412	.426
3FG %	.341	.301
ORPG	1.0	0.5
RPG	4.6	2.6
APG	1.3	1.2
SPG	1.0	0.6

RPG	MONTH	TEAM	GMS
5.8	Feb. '25	Nets	11
4.8	Jan. '25	Nets	13
4.6	Nov. '24	Nets	15
3.5	March '25	Nets	15
3.9	Nov. '23	Grizzlies	12

CJ'S CAREER YEAR

- **DEC.:** In December (10 games), Johnson averaged 22.0 ppg (.489 FG %, .440 3FG %, .879 FT %), 4.6 rpg and 3.2 apg in 33.2 mpg, including six 20-point games (had six 20-point games last season).
 - See the chart for a look at the highest scoring months in CJ's career (min. eight games played **bold = this season**). ----- >
 - Johnson's apg and mpg marks are also **career highs** for a month in his career this December (min. eight games played in a month).
- **SINCE NOV.:** From 11/1/24 – 2/7/25 (32 games), CJ averaged 20.0 ppg (.501 FG %, .427 3FG %, .904 FT %), 4.1 rpg and 2.9 apg in 31.7 mpg.
 - Prior to this stretch, Johnson had never averaged over 20.0 ppg in a 20-game span in his career.
 - He joined **Kevin Durant** and **Kyrie Irving** as the only players in team history to average at least 20.0 ppg on 50/40/90 shooting splits in a 30-game span.
- **THROUGH 40:** See the chart for a look at the most 3-pointers made by a Net through their first 40 appearances to begin a season in team history. ----- >
 - CJ's previous high through 40 games to start a season was 99 (done three times).
- **CAREER YEAR:** CJ is averaging career highs in various offensive categories this season (**see the chart**). ----- >
 - Johnson has 21 20-point performances this season, already marking a new **career high** for 20-point games in a single season (had 10 such games in 2022-23 and 2021-22).
- **PULL UP SHOOTING:** So far this season, Johnson has shot 42-of-117 (.359) on pull-up 3-pointers this season, already matching his pull-up makes from distance from the last four seasons combined. He has exceeded his career total entering this season (40).
 - See the chart for a look at CJ's pull-up shooting from distance by season in his career (**below right**)
- **FROM THE LINE:** CJ has already set season **career highs** in FTM and FTA, while shooting a **career-best** .893 FT %. See the chart CJ's free-throw shooting by year.
 - CJ drained a **career-best** 40 consecutive free throws from 12/19/24 – 2/7/25. His previous career-long streak for consecutive FTM was 32 (11/4 – 11/24/24), set earlier this season.

MONTH	PPG	GP	TEAM
Dec. '24	22.0	10	Nets
Nov. '24	18.7	15	Nets
March '25	18.1	13	Nets
Feb. '25	17.3	9	Nets
March '23	16.6	15	Nets
Feb. '23	15.6	9	Nets/Suns

PLAYER	SEASON	GP	3FGM
Joe Harris	2020-21	40	134
Kyrie Irving	2022-23	40	130
Patty Mills	2021-22	40	128
Cam Johnson	2024-25	40	124

STAT	2024-25	PREV. HIGH	YR
MPG	31.6	28.6	2022-23
PPG	18.8	15.5	2022-23
FG-FGA	6.2-of-13.1	5.3-of-11.3	2022-23
FG %	.475	.470	2022-23
3FG-3FGA	2.8-of-7.2	2.5-of-6.1	2022-23
3FG %	.390	.425	2021-22
FT-FTA	3.5-of-3.9	2.4-of-2.9	2022-23
FT %	.893	.860	2021-22
APG	3.4	2.4	2023-24
USG %	.224	.202	2022-23

SEASON	TEAM	FT-FTA	FT %
2024-25	Nets	201-of-225	.893
2023-24	Nets	86-of-109	.789
2022-23	Nets/Suns	101-of-120	.842
2021-22	Suns	98-of-114	.860
2020-21	Suns	50-of-59	.847
2019-20	Suns	46-of-57	.807

SEASON	GAMES	3FG-3FGA	3FG %
2024-25	57	42-of-117	.359
2023-24	58	16-of-66	.242
2022-23	42	10-of-29	.345
2021-22	66	7-of-24	.292
2020-21	60	4-of-20	.200
2019-20	57	3-of-9	.333



CAM JOHNSON

- **BREAKOUT YEAR:** See the chart for a look at **Cam Johnson's** start to this season compared to the first year and a half of his Brooklyn tenure and his time in Phoenix (**bold = career high**). ----- >

- See the chart for a look at Johnson's 20-point games by season (**below right**)

- **10/29 VS. DEN:** Johnson contributed 20 points (7-of-14 FG, 6-of-10 3FG), seven boards five assists and a steal in 40 minutes.

- Johnson was a perfect 5-of-5 from deep in the first half, which set a new best for most 3-pointers made in a half without a miss in his career.

- **11/3 VS. DET:** **Cam Johnson** contributed a team-leading 26 points (9-of-19 FG) with three assists, a steal and a block in 30 minutes.

- 22 of his 26 points came in the first half. See the chart for the highest-scoring halves of Johnson's career (**bold = this season**). ----- >
- This came in the midst of a

PTS	HALF	TEAM	DATE/OPP
29	2H	PHX	3/4/22 vs. NYK
22	2H	BKN	12/19/24 @ TOR
22	1H	BKN	11/3/24 vs. DET
21	2H	BKN	12/8/24 vs. MIL

streak with multiple assists and multiple 3-pointers in eight straight games (10/25 – 11/8/24), good for the then-longest such streak of his career (since surpassed – nine straight, 12/8/24 – 1/1/25).

- **SCORCHING THREE GAMES:** CJ tallied a **Nets career-high** 37 points (**career-high** 14-of-21 FG, **career-high-tying** 9-of-13 3FG) on 11/22 at Philadelphia.

- This followed his previous Nets career-high performance on the Tuesday prior (11/19) – 34 points (11-of-20, 6-of-12 3FG, 6-of-6 FT), five boards, four assists, a steal and two blocks over 38 minutes (**+18**) – against Charlotte.
- See the chart for a look at the highest scoring games in CJ's career (note: these are each of Johnson's six career 30-point games). ----- >
- Over the three-game run (11/17 – 11/22), CJ averaged 31.0 ppg (.604 FG %, .594 3FG %, 1.000 FT %), 3.7 rpg and 3.7 apg over 35.0 mpg (**+13**).

- See the chart for the most points in a three-game span in Johnson's career (**left**) and the most 3-pointers in a three-game stretch in Nets' history (**right**). ----- >

- CJ joins **Kevin Durant** (2x), **Kyrie Irving** and

Vince Carter as the only Nets to average at least 30.0 ppg on 50/50/100 shooting splits over a three-game span.

- Players to total 90+ points and 19+ 3-pointers while shooting .600 FG % or better in a three-game span in league history: **Stephen Curry** (16x), **Kyrie Irving**, **Manu Ginóbili**, **Mike Miller**, **Klay Thompson** and now **Cam Johnson**.

- **FT STREAK:** CJ drained 32 consecutive free throws (11/4 – 11/24) and eclipsed that total with a streak of 40 made in a row. See the chart for the longest consecutive free-throws made streaks in Johnson's career (courtesy of Elias). ----- >

- **3FG STREAK:** Johnson had an extended streak of games made with a 3-pointer dating back to last season.

- Prior to his current streak, CJ had made a triple in 55 straight contests to begin his Nets tenure (2/11/23 – 1/11/24). He has joined **Joe Harris** (3x) as the only Nets to have multiple streaks of 30+ games with at least one 3-pointer. See the chart for the longest streaks of games with a 3-pointer in Nets' history. ----- >

- **LAST SEASON:** In his first full season with Brooklyn, **Cam Johnson** averaged 13.4 ppg (.446 FG %, .391 3FG %, .789 FT %), 4.3 rpg and 2.4 apg (career high) in 27.6 mpg over 58 games played (career-high 47 starts).

- Among 57 players to attempt 100+ corner threes last season, Johnson's .458 3FG % (55-of-120) on corner threes ranked eighth (fourth in the East).

- He shot 40-of-93 (.430) on corner threes in the '22-23 campaign.

- **FIRST HALF THREES IN 23-24:** Johnson shot 87-of-190 (.458) from distance in first halves last season.

- See the chart for the highest first half 3FG % among the 185 players that attempted 100+ first half threes last season. ----- >

STAT	24-25	22-24 W/ BKN	W/ PHX
GAMES	57	83	200
STARTS	57	72	52
MPG	31.6	28.5	24.3
PPG	18.8	14.3	10.7
FG %	.475	.453	.444
RPG	4.3	4.5	3.6
APG	3.4	2.3	1.4

#	GP	SEASON	TEAM
21	57	2024-25	Nets
10	42	2022-23	Suns/Nets
10	66	2021-22	Suns
6	58	2023-24	Nets
1	57	2019-20	Suns
1	60	2020-21	Suns

PTS	DATE	TEAM	OPP.
38	3/4/22	PHX	vs. NYK
37	11/22/24	BKN	@ PHI
34	11/19/24	BKN	vs. CHA
33	12/19/24	BKN	@ TOR
33	3/1/23	BKN	@ NYK
31	3/29/23	BKN	vs. HOU

PTS	DATES	TEAM	PLAYER	3FG	DATES
93	11/17 – 11/22/24	BKN	Kyrie Irving	22	3/8 – 3/15/22
81	2/27 – 3/4/22	PHX	Cam Johnson	19	11/17 – 11/22/24
73	2/26 – 3/1/23	BKN	Kyrie Irving	19	3/31 – 4/5/22
72	11/15 – 11/19/24	BKN	Kyrie Irving	19	3/10 – 3/23/22

#	DATES
40	12/19/24 – 2/7/25
32	11/4 – 11/24/24
26	2/29/20 – 1/8/21
19	10/26 – 12/11/19
18	3/14 – 3/31/23

PLAYER	GMS	DATES
Joe Harris	79	11/12/19 – 1/25/21
D'Angelo Russell	62	11/25/18 – 1/1/25
Cam Johnson	60	2/24/24 – 2/28/25
Cam Johnson	55	2/11/23 – 1/11/24
Joe Harris	45	4/16/21 – 11/23/22
Joe Johnson	37	2/19 – 11/12/14

PLAYER	TEAM	3FGM-3FGA	3FG %
Grayson Allen	Suns	120-of-230	.522
Kawhi Leonard	Clippers	74-of-154	.481
Herb Jones	Pelicans	74-of-156	.474
Jamal Murray	Nuggets	89-of-188	.473
Cam Johnson	Nets	87-of-190	.458



CAM THOMAS

- **Cam Thomas** contributed 23 points (8-of-18 FG, 2-of-6 3FG, 5-of-6 FT), three rebounds and a **season-high-tying** seven assists (one turnover) in 27 minutes against Golden State on 3/6.
- Through 25 games played this season, Thomas has six 30-point performances (including one 40-point game).
 - See the chart for the players with the most 30-point games before turning 24 years old in Nets' NBA history (Thomas will be 23 years old for the entire 2024-25 season). ----- >
- **CT'S SEASON OPENERS:** Thomas finished with 36 points (14-of-27 FG, 7-of-13 3FG, 1-of-1 FT), five rebounds, three assists and a career-high-tying three steals in 34 minutes at Atlanta on 10/23 to open this season.
 - This follows Thomas' 36-point performance off the bench in last year's season opener against Cleveland. Thomas is the **first player in franchise history to score 35 or more points in consecutive season openers**. See the chart for the highest-scoring games by a Net in a season opener. ----- >
- **11/1 vs. CHI:** Thomas poured in 32 points (11-of-23 FG, 4-of-11 3FG, 6-of-7 FT) with four assists in 32 minutes.
- **11/15 AT NYK:** Thomas poured in a **season-high** 43 points (16-of-22 FG, **career-high-tying** 7-of-10 3FG, 4-of-6 FT) to go along with two rebounds, three assists, a steal and block in 39 minutes.
 - See the chart for a look at the players to record the most 40-point games in Nets' NBA history. ----- >
 - This was Thomas' most efficient (.727 FG %) of his nine 40-point games.
- **FIRST HALF:** Thomas entered halftime against the Knicks on 11/15 with a **first half career-best** 27 points (10-of-11 FG, 5-of-6 3FG) and three assists in 19 minutes of action.
 - Through just 13 games into the season, Thomas notched two halves with 25+ points and five-plus 3-pointers (at NYK and 2H on 10/23 at ATL). In the play-by-play era, Carter (2004-05), **Allen Crabbe** (2017-18), Irving (2021-22), **Joe Johnson** (2013-14) and now Thomas are the only Nets to record multiple such halves in the same season. *No Net has done so three times in one season.*
- **11/24 AT SAC:** Thomas tallied his sixth 30-point game of the season, finishing with 34 points (11-of-22, 4-of-10 3FG, 8-of-11 FT), two boards, six assists (one turnover) in 36 minutes at Sacramento.
 - This was Thomas' eighth-career 30-point, five-assist performance and the first this season. It was just his third such game with one or fewer turnovers (other two occurred in 2023-24).
 - This marked his fifth consecutive game with three or more assists (4.4 apg over the stretch), matching a **career-long** span.
- **2023-24:** Thomas was the Nets' leading scorer last season, averaging 22.5 ppg, 3.2 rpg and 2.9 apg in 31.4 mpg.
 - **Cam Thomas** tallied four 40-point games last season and four in 2022-23. He joined **Kyrie Irving** (2020-21 & 2021-22) and **Vince Carter** (2004-05, 2005-06 & 2006-07) as the only players in Nets NBA history to register four or more 40-point games in multiple seasons.
- **FINISHING STRONG:** Across his last 10 games in the 2023-24 season, Thomas averaged 28.0 ppg (.441 FG, .390 3FG, .901 FT), 3.5 rpg and 3.4 apg in 36.4 mpg, tallying 20+ points in a career-best nine straight games (3/27 – 4/12/24) before notching 18 points in the '23-24 regular season finale.
 - Thomas became one of just two players in franchise history age 22 or younger to average 28.0+ ppg in any 10-game stretch, joining **Bernard King** (multiple stretches – 1977-78).
 - Thomas became the third player in franchise history to average 28.0+ ppg in the final 10 games of a season, joining **Kevin Durant** (2021-22) and **Vince Carter** (2004-05 and 2006-07).
- **BIG MONTH:** See the chart for a look at the highest scoring months in Thomas' career (min. five games played that month). ----- >
 - Thomas also posted a career-best 4.3 apg in March last season. See the chart for a look at Thomas' assist mark month-by-month last season, which increased month-to-month from Oct. – March. ---- >
- **LETHAL BY QUARTER:** Thomas was a potent scorer in all four quarters last season: 375 points (1Q), 359 points (2Q), 389 points (3Q) and 353 points (4Q).
 - He was the first Net to tally 350+ points in all four quarters in a season since **D'Angelo Russell** in his lone All-Star season in 2018-19.
 - Prior to Russell, the last Net to accomplish that feat was **Brook Lopez** in 2010-11.
- **PPG JUMP:** **Cam Thomas saw the biggest increase in ppg from last season to this season of any player in the league.**
 - See the chart (**below**) for the biggest increases in ppg from 2022-23 season to 2023-24 (min. 50 games played in each season) – research aided by Elias.

PLAYER	#
Bernard King	35
Stephon Marbury	35
Cam Thomas	27
D'Angelo Russell	17

PLAYER	PTS	DATE/OPP
Kyrie Irving	50	10/23/19 vs. MIN (OT)
Stephon Marbury	39	11/2/99 vs. IND
Cam Thomas	36	10/23/24 at ATL
Cam Thomas	36	10/25/23 vs. CLE
Sam Cassell	36	2/6/99 at ATL
John Williamson	35	10/13/78 at DET

PLAYER	#
Vince Carter	17
Kyrie Irving	14
Kevin Durant	10
Cam Thomas	9
John Williamson	8

PPG	MONTH/YR	GMS
27.4	Oct. '24	5
26.8	March '24	11
26.3	April '24	7
23.7	Nov. '23	6
23.6	Nov. '24	12

APG	MONTH
2.0	October
2.0	November
2.4	December
2.6	January
3.8	February
4.3	March

PLAYER	TEAM	22-23	23-24	DIFF
Cam Thomas	Nets	10.6	22.5	+11.9
Jalen Johnson	Hawks	5.6	16.0	+10.4
Coby White	Bulls	9.7	19.1	+9.4

RANK	PLAYER	PTS
1	Brook Lopez	4,379
2	Stephon Marbury	3,963
3	Buck Williams	3,938
4	Bernard King	3,678
5	Richard Jefferson	3,499
6	Cam Thomas	3,255
7	Kenny Anderson	2,915

- See the chart for the most points scored by a player age 23 and younger in franchise history (**Cam Thomas** will play the entire 2024-25 season at 23 years old) – birthday was Oct. 13. ----- >



NETS TRADE — RUSSELL RETURNS ALONG WITH LEWIS

- The Nets acquired **D'Angelo Russell** and **Maxwell Lewis**, along with three second round picks (2027, 2030 and 2031), from the Los Angeles Lakers in exchange for **Dorian Finney-Smith** and **Shake Milton** on 12/29/24.
- Russell's acquisition marks the beginning of a second stint with the franchise. He spent two previous seasons (2017-19) in Brooklyn, over which he earned his lone NBA All-Star selection in 2019.

PLAYER	STINT #1	YRS	STINT #2	YR(S)	TOT GMS
Jason Collins	510	2001-08	22	2014	532
Mike O'Koren	388	1980-86	4	1987-88	392
Spencer Dinwiddie	274	2016-20	74	2023-24	348
George T. Johnson	240	1977-80	65	1984-85	305
Bernard King	161	1977-79	32	1993	193
Jack Haley	134	1989-91	36	1997-98	170
D'Angelo Russell	129	2017-19	29	2025	158
Chris Childs	131	1994-96	12	2003	143

 - In 129 games (116 starts) during his first Nets tenure, Russell averaged 19.0 ppg (.428 FG %, .355 3FG %, .765 FT %), 3.9 rpg, 6.3 apg and 1.1 spg across 28.5 mpg.
 - See the chart for a look at players in Nets' NBA history to play at least 100 games with the team and return later for a second stint – courtesy of Elias -- >
 - D-Lo had a career year in his final season with the Nets (2018-19). Russell averaged 21.1 ppg (.434 FG %, .369 3FG %, .780 FT %), 3.9 rpg, 7.0 apg and 1.2 spg in 30.2 mpg.
- **D-LO MAKES DEBUT:** In his first appearance in a Nets uniform since 4/23/19 (Game #5 of a First Round playoff series against Philadelphia), **D'Angelo Russell** totaled 22 points (9-of-13 FG, 2-of-6 3FG, 2-of-2 FT), two boards, a **team-leading** eight assists, a steal and a then **season-high** two blocks in 26 minutes off the bench (+2) at Toronto on 1/1.
 - Russell joined **Alec Burks** (12/23/20 & 2/10/24 with New York) as the only players in NBA history to have multiple stints with the same team and score 20+ points in each debut. Russell is the **only player in league history** to have 20+ points and five-plus assists in each stint debut with the same squad – courtesy of Elias.
 - See the chart for the only players in Nets' NBA history to record 22+ points and eight-plus assists in their first game of a stint with the team (**left**) and for the most points scored in a stint debut off the bench in team NBA history (**right**). (**below**)
- **D-LO DBL-DBL:** **D'Angelo Russell** tallied 11 points (3-of-11 FG, 5-of-5 FT), three boards, 12 assists (one turnover) and two steals in 28 minutes at Milwaukee.

PLAYER	PTS	ASTS	DATE/OPP	PLAYER	PTS	DATE/OPP
James Harden	32	14	1/16/21 vs. ORL	Vince Carter	23	12/27/04 @ DET
Tiny Archibald	30	8	10/22/76 @ GSW	Alize Johnson	23	3/24/21 @ UTA
D'Angelo Russell	22	7	1/1/25 @ TOR	D'Angelo Russell	22	1/1/25 @ TOR

 - This was Russell's second double-double of the season and the 64th of his career. See the chart for a breakdown of D-Lo's double-doubles with each team he has played for in his career. ----- >
 - This was Russell's first double-double as a Net since 4/6/19 (25 pts, 10 asts) – also at Milwaukee. It was also his fifth career game with 12+ assists and one or fewer turnovers and his second as a Net. The previous Nets game came six years ago to the day (13 asts, one tov vs. New Orleans, 1/2/19).
- **D-LO DISHING:** Russell has posted some of his highest single-game assist totals of the season since joining Brooklyn.
 - See the chart for the games in which Russell has distributed the most assists in this season.
- **D-LO BACK IN BKLYN:** In the first 10 games since joining the Nets (1/1), Russell averaged 14.9 ppg (.404 FG %, .356 3FG %, .952 FT %), 3.3 rpg, 7.4 apg (2.2 tov/gm) and 1.5 spg in 24.8 mpg.
 - Russell finished 11th in the league in apg in January (min. 10 games played), trailing only **Trae Young** (9.7), **Tyrese Haliburton** (8.6) and **Cade Cunningham** (8.4) in the East.

TEAM	#	TOT GP
Wolves	27	173
Nets	22	158
Lakers	16	265
Warriors	1	33

ASTS	TOVS	TEAM	DATE/OPP
14	2	LAL	12/8 vs. POR
12	1	BKN	1/2 @ MIL
11	1	BKN	3/31 @ DAL
10	3	BKN	1/21 vs. NYK
9	1	BKN	1/14 @ POR
9	2	LAL	10/28 @ PHX
8	3	BKN	1/1 @ TOR
8	1	BKN	1/17 @ LAL
8	3	LAL	11/4 @ DET
8	1	BKN	3/15 vs. BOS

ETIENNE JOINS BKN ON TWO-WAY

- **SIGNED:** Guard **Tyson Etienne** signed a two-way deal with Brooklyn on 3/4/25 after spending the earlier part of this season with the Nets' NBA G League affiliate, the Long Island Nets.
 - See the chart for a look at Etienne's basketball stops since starting college. ----- >
 - Over 25 appearances (all starts) in the regular season with Long Island this season, Etienne averaged 20.0 ppg (.506 FG %, .475 3FG %, .790 FT %), 3.1 rpg, 3.5 apg and 1.4 spg in 35.5 mpg. See the chart for a look at where some of Etienne's regular season marks rank across the NBA G League this season (at the time of signing). >
 - At the time of signing, he was one of seven players in the NBA G League averaging 20.0+ ppg on .500+ FG % and .400 3FG % (min. 7.0 3FGA/gm).
 - The 25-year-old earned AAC co-Player of the Year and First Team All-AAC accolades during his sophomore season (2020-21) at Wichita State. He departed third in Shockers' program history in 3FGM for a career (200)
 - The Englewood, N.J., native played high school basketball at Long Island Lutheran.

SEASON	TEAM	LEAGUE
2024-25	Long Island Nets	NBA G League
2023-24	College Park Skyhawks	NBA G League
2022-23	College Park Skyhawks	NBA G League
2021-22	Wichita State	AAC (NCAA)
2020-21	Wichita State	AAC (NCAA)
2019-20	Wichita State	AAC (NCAA)

STAT	#	RK
PPG	20.0	25th
3FGM	84	1st
3FGA	177	t-17th
3FG %	.475	8th
MPG	35.5	12th



CLOWNEY + WHITEHEAD — YEAR 2

- **12/26 AT MIL:** Second-year pro **Noah Clowney** notched 20 points (7-of-10 FG, **career-high** 6-of-9 3FG), four boards, two assists and a steal in 31 minutes at Milwaukee (+10). This marked Clowney's second-career 20-point performance.
- See the chart for a look at the only players in Nets history age 20 or younger to make six or more threes in a game. ----- >
 - This capped off a **career-best** four game stretch of 10+ points. Over this four-game span, Clowney is averaged 15.0 ppg (.465 FG %, .424 3FG %, 1.000 FT %), 6.0 rpg, 1.3 apg in 31.5 mpg.
- **1/8 VS. DET:** Clowney tallied a **career-high** 29 points (9-of-20 FG, 5-of-11 3FG, **career-high** 6-of-6 FT), six boards, a **career-high** three assists and a **career-high-tying** two steals in 37 minutes against Detroit.
- This marked Clowney's third-career 20-point game and the second game of his career with 20+ points and five or more rebounds (22/10 vs. Indiana on 4/3/24).
 - Only two Nets age 20 or younger in the last 42 seasons have scored more points in a game than Clowney's 29 – **Brook Lopez** (31 vs. Oklahoma City on 1/12/09) and **Cam Thomas** (30 points at Utah on 2/4/22).
 - See the chart for the youngest Nets to record 25+ points, five-plus 3-pointers and five-plus rebounds in a game in team history. ----- >
 - Clowney is joined by **Victor Wembanyama** (#1 pick in 2023 NBA Draft) and **Zaccharie Risacher** (#1 pick in 2024 NBA Draft) as the only players age 20 or younger this season to record 25+ points, five-plus 3FG, five-plus FTM and five-plus rebounds in a game (Wembanyama turned 21 on 1/4/24).
 - This was Clowney's fourth game with five or more 3-pointers. All Nets age 20 or younger have combined for three such games in team history.
- **LAST SEASON:** In April last season, Clowney averaged 12.1 ppg (.604 FG %, .471 3FG %, .722 FT %, 6.4 rpg, 1.3 apg and 1.9 bpg in 29.4 mpg across seven games.
- Among teenagers in Nets history, Clowney's 1.9 bpg ranked second in any month, trailing only **Jarrett Allen's** 3.2 bpg in six games in April 2018.
 - In the 2023-24 season, the only teenager with higher bpg in a month than Clowney in April (min. five games played in a month) was **Victor Wembanyama** (3.8 bpg in Dec. 2023 and 2.9 bpg in Nov. 2023).
 - Across his last six games of the season, starting with his 22-point, 10-rebound effort vs. Indiana on 4/3/24, Clowney recorded averages of 13.5 ppg (.612 FG %, .471 3FG %, .722 FT %), 7.0 rpg, 1.2 apg and 2.2 bpg in 30.6 mpg.
 - NBA HISTORY:** In last season's home finale on 4/10 against Toronto, Clowney finished with 10 points (5-of-8 FG), seven rebounds and seven blocks, becoming the 12th teenager in NBA history to record seven or more blocks in a game. **He is the lowest drafted teenager in NBA history to achieve that feat.**
 - See the chart for a list of the only rookies in Nets history to reject seven or more shots in a game. ----- >
- Clowney and **Dariq Whitehead**, Brooklyn's first round picks from the 2023 NBA Draft, are playing their second NBA seasons at 20 years old.
- They are two of just six players in franchise history to be 20 years old in their second season.
 - See the chart for the youngest players on Nets opening night in their second NBA season while playing for the Nets. ----- >
- **12/2 at CHI:** Whitehead contributed a **team-leading** and **career-high** 18 points (6-of-11 FG, 6-of-10 3FG), two boards, an assist, two steals and a block in 24 minutes as a reserve.
- Whitehead became the **first player in team history** age 20 or younger to make six or more 3-pointers in a game.
 - He became the ninth player in NBA history (and first since **Jalen Green** on 10/24/21) to make six or more 3-pointers in one of their first five career NBA appearances – Whitehead is the first to do so as a reserve.
 - See the chart for a look at the youngest players in Nets history to make five-plus 3-pointers in a game (age is listed as years-days). ----- >

PLAYER	AGE	3FG-3FGA	DATE/OPP
Noah Clowney	20-165	6-of-9	12/26 @ MIL
Dariq Whitehead	20-123	6-of-10	12/2 @ CHI

PLAYER	AGE (Y-D)	PTS	3FG	REBS	DATE/OPP
Noah Clowney	20-178	29	5	6	1/8/25 vs. DET
D'Angelo Russell	22-018	32	7	7	3/13/18 vs. TOR
Cam Thomas	22-064	41	5	5	12/16/23 @ GSW

PLAYER	BLKS	DATE/OPP
Sean Williams	8	12/18/07 vs. SAC
Mike Gminski	8	1/6/81 at MIL
Noah Clowney	7	4/10/24 vs. TOR

PLAYER	AGE	SEASON
Dariq Whitehead	20 yrs, 84 days	2024-25
Noah Clowney	20 yrs, 102 days	2024-25
Džanan Musa	20 yrs, 168 days	2019-20
Jarrett Allen	20 yrs, 179 days	2018-19
Cliff T. Robinson	20 yrs, 211 days	1980-81

PLAYER	DATE/OPP	AGE	3FG	MP
Noah Clowney	11/11/24 @ NOP	20 – 120	5	20
Dariq Whitehead	12/2/24 @ CHI	20 – 123	6	24
Noah Clowney	11/24/24 @ SAC	20 – 133	5	22
Noah Clowney	12/26/24 @ MIL	20 – 165	6	31
Noah Clowney	1/8/25 vs. DET	20 – 178	5	37
Dariq Whitehead	4/3/25 vs. MIN	20 – 245	5	26



YOUTH STANDOUTS

➤ **Trendon Watford** is in his second season with Brooklyn after re-signing on 7/9/24.

- See the chart for Watford's longest double-digit scoring streaks in his career. ----- >
- Watford's six-game streak scoring in double figures is the longest streak for a Net off the bench this season.
- Watford also handed out multiple assists in all six games. The only Net with a longer streak of double digit scoring games with multiple assists off the bench across the last five seasons (2020-25) is **Cam Thomas** in Feb. 2022 (eight straight).
- Across seven games (two starts) in April last season, Watford averaged 12.1 ppg (.484 FG%, .385 3FG%), 5.7 rpg and 2.3 apg over 26.6 mpg.
- Watford tallied a season-best five-straight games with at least 10 points from 3/25 – 4/1. See the chart (**below right**) for a look at how Watford closed the season with a more substantial role compared to his statistics from the earlier part of the season (*career-best for any 11-game span).
- In his first career start as a Net (4/12 at New York), Watford recorded his sixth-career double-double, finishing with 17 points (6-of-10 FG, 1-of-2 3FG, 4-of-6 FT), a season-high 13 boards and three assists over 38 minutes.
- Prior to joining Brooklyn ahead of last season, the former LSU Tiger played in 110 games (22 starts) over two seasons (2021-23) with the Portland Trail Blazers after going undrafted in the 2021 NBA Draft.
- Watford was teammates with his current running mate, **Cam Thomas**, at LSU. See the following pages for further details on their college connection.

STREAK	DATES	TEAM
8	3/6 – 3/24/23	Blazers
7	3/2 – 3/16/22	Blazers
6	2/7 – 2/24/25	Nets

STAT	POST-3/25	PRE-3/25
GMS (STARTS)	11 (2)	52 (0)
PPG	12.9	5.6
MPG	25.4	11.1
FG%	.541	.521
3FG%	.440	.372
3FG – 3FGA	1.0* – 2.3*	0.3 – 0.8
RPG	5.7	2.5
APG	2.2	1.1

➤ **Keon Johnson** is in his first full season with Brooklyn after spending most of last season on a two-way deal with the Nets.

- Johnson swiped a steal in a **career-long** 12 straight games (from 2/12 – 3/11/25). See the chart for the longest steal streaks by a Net in the Brooklyn era (since 2012-13 – **left**) and for the longest active streaks in the NBA (**right**). ----- >
- Johnson swiped 21 total steals (1.8 spg) over that stretch.
- 2024-25 has been a career year for Johnson. See the chart for a look at Johnson's game tallies from this season compared to the first three years (2021-24) of his career combined. ----- >
- He scored a **career-high** 25 points (10-of-20 FG, 4-of-10 3FG, 1-of-2 FT), four boards, three assists, a steal and a block in 37 minutes (+6) against San Antonio on 12/27.
- He delivered a **career-high-tying** 25 points (9-of-18 FG, 4-of-9 3FG, 3-of-3 FT), six boards (two offensive), three assists and a pair of steals over 32 minutes against Washington on 2/5.
- Johnson totaled 21 points (8-of-15 FG, **career-high** 5-of-9 3FG), six boards, two assists and a steal in 31 minutes against Boston on 3/15.

PLAYER	STREAK	DATES
Deron Williams	31	2/13 – 10/29/14
Thaddeus Young	17	12/8/15 – 1/9/16
D'Angelo Russell	16	3/2 – 4/6/19
Keon Johnson	12	2/12 – 3/11/25
three players	11	--

STAT	2024-25	2021-24
GP	74	82
20+ PTS	10	2
2+ 3FGM	37	19
5+ REBS	20	5
5+ ASTS	6	9
1+ STLs	50	32

➤ In 43 appearances (three starts) with Brooklyn last season, **Jalen Wilson** averaged 5.0 ppg, 3.0 rpg and 1.0 apg while shooting .425 FG %, .324 3FG % and .826 FT %.

- He was featured in 11 regular season games (all starts) this season with the Nets' NBA G League affiliate, the Long Island Nets, where he posted averages of 19.0 ppg, 7.5 rpg and 3.6 apg in 35.0 mpg.
- See the 'Viva Las Vegas' section for a look at Wilson's MVP performance at summer league.

➤ The Nets' roster features three players on two-way contracts – **Reece Beekman**, **Tyson Etienne** and **Tosan Evbuomwan**

- Reece Beekman** was acquired via trade from the Golden State Warriors on 12/15/24. The Milwaukee native spent four seasons (2020-2024) at the University of Virginia, where he was a two-time (2023 and 2024) ACC Defensive Player of the Year. Beekman appeared in nine Tip-Off Tournament games with the Santa Cruz Warriors, Golden State's NBA G League affiliate, prior to joining Brooklyn.
- Tyson Etienne** signed a two-way deal with Brooklyn on 3/4/25 after spending the previous portion of the season with Brooklyn's NBA G League affiliate, the Long Island Nets. Etienne went undrafted in 2022 and spent the first two seasons (2022-24) of his professional career with the College Park Skyhawks (Atlanta's NBA G League affiliate). Etienne played three seasons (2019-22) at Wichita State, where he departed tied for third in program history for triples made in a career (200). His 84 makes with Long Island this season at the time of his signing led the NBA G League.
- Tosan Evbuomwan** joined the Nets on 1/1/25. He appeared in 17 games last season with the Grizzlies and the Pistons, including a stint on a two-way contract with Detroit. The Newcastle, England, earned Ivy League Player of the Year honors as a junior during his career at Princeton (2019-23)



VIVA LAS VEGAS

- For the 10th time in franchise history, the Nets competed in the NBA 2K25 Summer League 2024 in Las Vegas.
 - Nets assistant coach **Steve Hetzel** led Brooklyn to a **3-2** record, including a pair of overtime victories over Indiana and Orlando. The Nets have finished 3-2 in each of the last four summer leagues.
 - The Nets' entry featured five players on the Nets' current roster. Second year players **Noah Clowney**, **Dariq Whitehead** and **Jalen Wilson** led the way alongside **Keon Johnson** and **Tyrese Martin**.
 - Wilson posted averages of 21.8 ppg (.473 FG %, .550 3FG %, .895 FT %), 4.6 rpg and 1.0 apg in 29.4 mpg in five games. The second year forward led the league in 3FG (22) and finished fifth in total points (109).
 - Wilson's performance earned him the summer league's Most Valuable Player award. *See the chart for a look at the most recent Summer League MVP award winners (*2021 featured co-honorees).* ----- >
 - Wilson is the first second round pick to win summer league MVP since **Glen Rice** (35th overall pick in 2013) did with Washington in 2014. He joins teammate **Cam Thomas** as the only Nets to ever receive the honor.
 - In five games of action, Johnson averaged 16.0 ppg (.475 FG%), 4.0 rpg, 5.2 apg and 1.6 spg across 29.2 mpg, while Clowney contributed 13.8 ppg (.500 FG %, .393 3FG %), 4.2 rpg, 1.6 apg, 1.4 spg and 1.6 bpg over 27.5 mpg.

YEAR	PLAYER	TEAM	DRAFT PICK (RD)
2024	Jalen Wilson	Nets	51 (2nd)
2023	Cam Whitmore	Rockets	20 (1st)
2022	Keegan Murray	Kings	4 (1st)
2021*	Davion Mitchell	Kings	9 (1st)
2021*	Cam Thomas	Nets	27 (1st)

FERNANDEZ TAKES THE REINS

- **Jordi Fernández** was named the head coach of the Brooklyn Nets on April 22, 2024. He begins his first season as an NBA head coach after spending the last two years (2022-24) as the associate head coach with the Sacramento Kings.
 - The Badalona, Spain, native is the first Spanish-born head coach in NBA history and is just the third European-born head coach in league history.
 - The 41-year-old is the seventh-youngest coach in the league.
 - *See the chart for a look at Fernández's coaching resume.* ----- >
- Head Coaching experience on Fernández's staff:
 - **Steve Hetzel** – Canton Charge (now Cleveland Charge) – 2013-14
 - **Juwan Howard** – University of Michigan – 2019-24
 - **Jay Hernandez** – Greensboro Swarm – 2021 (G League Bubble in Orlando)
 - *See the chart for a look at Brooklyn's assistant's experience* ----- >

ORG	YEARS	ROLE
Canada MNT	2023-pres	head coach
Sacramento Kings	2022-24	associate head coach
Denver Nuggets	2016-22	assistant coach
Nigeria MNT	2020	assistant coach
Spain MNT	2017	assistant coach
Canton Charge	2013-16	lead assistant, head coach
Spain U-19 MNT	2013	assistant coach
Cleveland Cavaliers	2009-13	player development coach
Impact Basketball	2006-09	player development coach

AST COACH	NETS ORG	NETS AST	NBA TEAMS WORKED FOR
Steve Hetzel	1st season	1st season	Spurs, Cavs, Pistons, Hornets, Magic, Blazers
Juwan Howard	1st season	1st season	Heat
Jay Hernandez	2nd season	2nd season	Magic, Hornets
Dutch Gaitley	1st season	1st season	Spurs, Hornets, Kings
Deividas Dulkys	1st season	1st season	Kings, Grizzlies (Memphis Hustle)
Ryan Forehan-Kelly	9th season	6th season	
Connor Griffin	1st season	1st season	Nuggets
Corey Vinson	2nd season	2nd season	Suns
Travis Bader	5th season	1st season	

BROOKLYN DRAFT ASSETS

- *See the chart for a look at the Nets draft assets from 2025-2031.* ----- >
- The Nets are slated to have four first round picks in 2025. The most first round picks made in a single draft by the franchise is three (1981 and 2001).
- This offseason, Brooklyn acquired five first round draft picks (2025 – two, 2027, 2029 and 2031) and a first round pick swap (2028) and a second round pick (2025) along with **Bojan Bogdanović**, **Shake Milton** and **Mamadi Diakite** from New York in exchange for **Mikal Bridges**, **Keita Bates-Diop** and a second round pick (2026).
- The Nets also acquired a second round pick (2030) along with **Ziaire Williams** from Memphis in exchange for Diakite and the draft rights to **Nemanja Dangubic**.

YEAR	1ST RD PICKS	2ND RD PICKS
2025	4 – own, MIL (protected 1-4), NYK, HOU/OKC/PHX (least fav.)	1 – own
2026	1 – own	2 – own, ATL
2027	3 – own/HOU (least fav.), NYK, PHI (protected 1-8, if PHI conveys to OKC in '25)	1 – LAL
2028	2 – own/NYK/PHX (most fav.)	3 or 4 – own, MEM, ATL, PHI (if PHI fails to convey 1st by '28)
2029	3 – own, NYK, DAL/HOU/PHX (least fav.)	4 – own, DAL, MEM, GSW
2030	1 – own	3 – own, DAL, LAL
2031	2 – own, NYK	2 – own, LAL
TOTALS	15	16



ROSTER CONSTRUCTION

- See the chart for a look at the NBA and Brooklyn tenure of each Nets player. --- >
 - 'NBA yrs' include seasons played
- See the chart for a look at how each member of Brooklyn's roster entered the NBA (**bold** – drafted by Nets).

PLAYER	NBA YRS	W/ NETS	PLAYER	NBA YRS	W/ NETS
Nic Claxton	6th	6th	Jalen Wilson	2nd	2nd
Cam Thomas	4th	4th	De'Anthony Melton	7th	1st
Day'Ron Sharpe	4th	4th	Ziaire Williams	4th	1st
D'Angelo Russell	10th	3rd	Tosan Evbuomwan	2nd	1st
Cam Johnson	6th	3rd	Maxwell Lewis	2nd	1st
Trendon Watford	4th	2nd	Tyrese Martin	2nd	1st
Keon Johnson	4th	2nd	Reece Beekman	1st	1st
Noah Clowney	2nd	2nd	Tyson Etienne	1st	1st
Dariq Whitehead	2nd	2nd	Drew Timme	1st	1st

LOTTERY	NON-LOTTERY	2ND RD	UNDRAFTED
Russell (#2) - 2015	K. Johnson (#21) – 2021	Claxton (#31) – 2019	Watford – 2021
Williams (#10) – 2021	Clowney (#21) – 2023	Lewis (#40) - 2023	Etienne – 2022
C.Johnson (#11) – 2019	Whitehead (#22) – 2023	Melton (#46) – 2018	Evbuomwan – 2023
	Thomas (#27) – 2021	T. Martin (#51) – 2022	Timme – 2023
	Sharpe (#29) – 2021	Wilson (#51) – 2023	Beekman – 2024

COLLEGE NOTES

- **Reece Beekman** is the fourth Virginia alum to suit up for the Nets, joining **Justin Anderson** (2020), **Rick Carlisle** (1989) and **Joe Harris** (2016-23).
- **Nic Claxton** is one of three Georgia players on an NBA roster, joining Minnesota's **Anthony Edwards** and Orlando's **Kentavious Caldwell-Pope**.
 - Claxton is one of five Georgia players to suit up for the Nets, joining **Tim Bassett** (1975-79 – '75-76 was the Nets' last ABA season), **Vern Fleming** (1995-96), **Sundiata Gaines** (2010-12) and **Jarvis Hayes** (2008-10).
- **Noah Clowney** is the fifth Alabama player to suit up for the Nets, joining **David Benoit** (1997-98), **Donta Hall** (five games in 2019-20), **Eddie Phillips** (1982-83) and **Gerald Wallace** (2012-13).
- **Tyson Etienne** is the third former Wichita State Shocker to suit up for the Nets, joining **Xavier McDaniel** (1996-98) and **Landry Shamet** (2020-21).
- Before he finished his collegiate career at UNC (2017-19), **Cam Johnson** spent three years at Pitt (2014-17).
 - Johnson is one of four players currently on an NBA roster that played at Pitt, joining Houston's **Steven Adams** (2012-13) and Washington's **Justin Champagnie** (2019-21) and **Bub Carrington** (2023-24).
- **Tosan Evbuomwan** is the second player to attend Princeton to suit up for the Nets. He joins **Steve Goodrich**, who saw action in nine games for the Nets in 2001-02 season.
- **Keon Johnson** is the fourth Tennessee player to play for the Nets, joining **Bernard King** (1977-79, 1992-93), **Reggie Johnson** (1983-84) and **C.J. Watson** (2012-13).
- **Maxwell Lewis** is the fourth player who attended Pepperdine to suit up for the Nets, joining **Bird Averitt** (1977), **Brandon Armstrong** (2001-04) and **Kessler Edwards** (2021-23).
- **Tyrese Martin** is the 11th former UConn player to compete for the Nets.
 - See the chart for the schools that have been represented the most times on the Nets' NBA rosters. --- >
- **De'Anthony Melton** is the fourth player to attend Southern California and suit up for the Nets, joining **Robert Pack** (1996-97, 2003-04), **Cliff T. Robinson** (1979-81) and **Brian Scalabrine** (2001-05).
- **Drew Timme** is the first former Gonzaga player to suit up for the Nets.
- **Ziaire Williams** is the fifth Stanford player to suit up for the Nets, joining the franchise's all-time leading scorer, **Brook Lopez** (2008-17), **Jason Collins** (2001-08, 2013-14), **Josh Childress** (2012-13) and **Rich Kelley** (1979-80).
 - Williams joins Milwaukee's **Brook Lopez** and Dallas' **Dwight Powell** as the only Stanford players currently on an NBA roster.
- **Jalen Wilson** is the eighth Kansas player to suit up for the Nets, joining **Markieff Morris** (2022-23), **Paul Pierce** (2013-14), **Thomas Robinson** (2015-16), **Tyshawn Taylor** (2012-14), **Billy Thomas** (2004-05, 2007-08), **Jacque Vaughn** (2004-06) and **Rex Walters** (1993-95).
- The Nets have two LSU players on their roster: **Cam Thomas** (2020-21) and **Trendon Watford** (2019-21).
 - Thomas and Watford were teammates on the 2020-21 LSU team, which lost to Alabama in the SEC championship game and advanced to the NCAA Tournament, falling short against a **Juwan Howard**-coached Michigan in the second round.
 - Thomas was the team's leading scorer (23.0 ppg) and Watford was the second leading scorer (16.3 ppg).

SCHOOL	#
North Carolina	17
Connecticut	11
Duke	10
Georgia Tech	10
Michigan	10
Three Schools	9

NETS TRADE — BEEKMAN AND MELTON JOIN BROOKLYN

- The Nets acquired guard **De'Anthony Melton** and two-way guard **Reece Beekman** along with three unprotected second round draft picks (2026 via Atlanta, 2028 via Atlanta and 2029 Golden State's own) from Golden State in exchange for guard **Dennis Schröder** and a 2025 second round draft pick (via Miami) on 12/15/24. In a related transaction, the Nets requested waivers on forward **Cui Yongxi**.
- Melton saw action in six games with Golden State this season after signing with the team as a free agent on 7/8, registering averages of 10.3 ppg, 3.3 rpg, 2.8 apg and 1.2 spg in 20.2 mpg. He suffered a season-ending partially torn left ACL on 11/12.
- Beekman signed a two-way contract with the Warriors on 7/3 and appeared in two games with Golden State. He also played in nine Tip-Off Tournament games (seven starts) with the Santa Cruz Warriors, recording averages of 18.7 ppg, 5.2 rpg, 7.3 apg and 2.8 spg in 31.5 mpg.
 - Beekman was the ACC Defensive Player of the Year as a junior and senior while at Virginia, becoming the third player to ever win the award in consecutive seasons. He finished his collegiate career (2020-24) as Virginia's all-time leader in steals (228).



HIGH SCHOOL NOTES

- Current Nets teammates **Day'Ron Sharpe** and **Dariq Whitehead** were also high school teammates at Montverde Academy (Fla.).
 - See the chart (**below**) for a look at the NBA players that attended Montverde Academy along with Sharpe and Whitehead.

MONTVERDE ACADEMY							
2018-19	TEAM	2019-20	TEAM	2020-21	TEAM	2021-22	TEAM
Precious Achiuwa	Knicks	Scottie Barnes	Raptors	Jalen Duren	Pistons	Jalen Hood-Schifino	Sixers
Cade Cunningham	Pistons	Cade Cunningham	Pistons	Jalen Hood-Schifino	Sixers	Dariq Whitehead	Nets
Caleb Houston	Magic	Caleb Houston	Magic	Caleb Houston	Magic		
Moses Moody	Warriors	Moses Moody	Warriors	Dariq Whitehead	Nets		
Dariq Whitehead	Nets	Day'Ron Sharpe	Nets				
		Dariq Whitehead	Nets				

- **D'Angelo Russell** also attended Montverde Academy for two years (2012-14).

JERSEY NUMBERS

- **NUMBER 0:** **Dariq Whitehead** is wearing jersey #0 again this season. He's one of 18 players to wear #0 in Nets history but is only the third to spend multiple seasons with the franchise, joining **Orlando Woolridge** (1986-88) and **Andray Blatche** (2012-14).
- **NUMBER 1:** **D'Angelo Russell** will wear #1 in Brooklyn – the same number he wore during his first Nets stint (2017-19).
- **NUMBER 8:** **Ziaire Williams**, who wore #1 to begin the season, has switched to #8. He's the 13th player to wear #8 for the Nets.
- **NUMBER 10:** **Tyson Etienne** is the third player to wear #10 for the Nets this season, joining **Ben Simmons** and **Kendall Brown**.
- **NUMBER 26:** **Drew Timme** is just the fourth player in franchise NBA history to wear #26, joining **Awvee Story** (2005), **Stephen Graham** (2011) and **Spencer Dinwiddie** (2020-24).
- **NUMBER 27:** **Maxwell Lewis** will don #27 in Brooklyn. He's just the second player to wear that number for the Nets, joining **Johan Petro** (2010-12).
- **NUMBER 45:** **Keon Johnson** is wearing jersey #45 again this season. He's one of 12 players in Nets NBA history to wear #45 and is just the third player to do so in the Brooklyn era, joining **Donta Hall** (five games in the Orlando Bubble in 2020) and **Gerald Wallace** (2012-13).
 - Traditionally a number for bigs in Nets history, at 6'5", Johnson is the shortest player in Nets history to wear #45.
 - While shorter than the other players to wear #45 in Nets history, Johnson holds the record for the highest max vertical leap in NBA combine history (48 inches) in 2021.

STATE AND INTERNATIONAL NOTES

- See the chart for a look at the home state for Nets players. ----- >
 - 17 Nets players represented 13 different states.
- **Tosan Evbuomwan** is the first British player in Nets' history.
 - He and New York's **OG Anunoby** are the only active British NBA players.
- Nets head coach **Jordi Fernández** is from Spain, while Nets assistant **Deividas Dulkys** was born in Lithuania.
- See the chart for the best-represented countries on opening night NBA rosters.

COUNTRY	PLAYERS
Canada	21
France	14
Australia	13
Germany	8
Serbia	6
Cameroon	5
Nigeria	4

PLAYERS	STATE	#
Nic Claxton, Noah Clowney	SC	2
Cam Johnson, Tyrese Martin	PA	2
De'Anthony Melton, Ziaire Williams	CA	2
Tyson Etienne, Dariq Whitehead	NJ	2
Jalen Wilson, Drew Timme	TX	2
Reece Beekman	WI	1
Keon Johnson	TN	1
Maxwell Lewis	NV	1
D'Angelo Russell	KY	1
Day'Ron Sharpe	NC	1
Cam Thomas	VA	1
Trendon Watford	AL	1

CUMES AND SINGLE GAME HIGHS



PLAYER	GP-GS	MIN	MPG	FG-ATT	FG%	3FG-ATT	3FG%	FT-FTA	FT%	OFF	DEF	TOT/AVG	AST	APG	PF-D	STL	SPG	TO	BLK	BPG	PTS	AVG
Thomas, C.	25-23	781	31.2	199-454	.438	68-195	.349	133-151	.881	15	68	83/3.3	94	3.8	44-115	15	0.60	62	2	0.08	599	24.0
Johnson, C.	57-57	1,800	31.6	355-747	.475	159-408	.390	201-225	.893	54	193	247/4.3	194	3.4	104-170	53	0.93	99	25	0.44	1,070	18.8
Schröder, D.	23-23	772	33.6	147-325	.452	58-150	.387	72-81	.889	4	64	68/3.0	152	6.6	56-81	26	1.13	59	4	0.17	424	18.4
Russell, D.	29-26	717	24.7	120-327	.367	57-192	.297	76-92	.826	12	70	82/2.8	161	5.6	62-84	33	1.14	58	19	0.66	373	12.9
Timme, D.	9-2	254	28.2	45-102	.441	9-35	.257	10-16	.625	17	48	65/7.2	20	2.2	21-22	4	0.44	15	1	0.11	109	12.1
Johnson, K.	79-56	1,925	24.4	303-779	.389	126-401	.314	107-139	.770	63	234	297/3.8	175	2.2	209-120	82	1.04	116	30	0.38	839	10.6
Finney-Smith, D.	20-20	579	29.0	73-159	.459	47-108	.435	15-24	.625	31	60	91/4.6	31	1.6	54-23	18	0.90	18	12	0.60	208	10.4
Claxton, N.	70-62	1,882	26.9	320-568	.563	5-21	.238	79-154	.513	157	358	515/7.4	157	2.2	150-179	62	0.89	87	100	1.43	724	10.3
Watford, T.	44-6	913	20.7	164-350	.469	29-88	.330	93-122	.762	37	123	160/3.6	115	2.6	95-106	27	0.61	83	12	0.27	450	10.2
Williams, Z.	63-45	1,541	24.5	214-520	.412	103-302	.341	101-123	.821	61	226	287/4.6	84	1.3	149-116	62	0.98	67	28	0.44	632	10.0
Evbuomwan, T.	28-0	665	23.7	94-220	.427	24-77	.312	55-73	.753	32	88	120/4.3	55	2.0	55-59	24	0.86	39	10	0.36	267	9.5
Wilson, J.	79-22	2,031	25.7	246-620	.397	122-362	.337	135-165	.818	75	195	270/3.4	145	1.8	164-122	40	0.51	79	5	0.06	749	9.5
Clowney, N.	46-20	1,042	22.7	133-372	.358	87-261	.333	67-80	.838	43	138	181/3.9	40	0.9	105-82	24	0.52	46	21	0.46	420	9.1
Hayes, K.	6-5	162	27.1	18-43	.419	8-21	.381	10-12	.833	5	13	18/3.0	31	5.2	13-12	4	0.67	9	4	0.67	54	9.0
Martin, T.	60-11	1,315	21.9	189-465	.406	99-282	.351	46-58	.793	58	161	219/3.7	122	2.0	77-50	34	0.57	74	9	0.15	523	8.7
Sharpe, D.	50-2	908	18.1	165-317	.521	11-45	.244	56-74	.757	149	181	330/6.6	91	1.8	113-73	41	0.82	63	42	0.84	397	7.9
Etienne, T.	7-0	151	21.6	17-52	.327	13-44	.295	8-10	.800	3	6	9/1.3	12	1.7	17-8	3	0.43	8	1	0.14	55	7.9
Milton, S.	27-1	492	18.2	73-157	.465	28-72	.389	25-33	.758	16	35	51/1.9	64	2.4	43-40	15	0.56	20	1	0.04	199	7.4
Simmons, B.	33-24	825	25.0	93-170	.547	0-0	.000	18-26	.692	30	142	172/5.2	229	6.9	81-44	26	0.79	88	16	0.48	204	6.2
Whitehead, D.	20-0	246	12.3	39-96	.406	33-74	.446	3-5	.600	4	25	29/1.5	12	0.6	22-7	6	0.30	15	1	0.05	114	5.7
Lewis, M.	21-1	298	14.2	43-102	.422	19-50	.380	7-10	.700	16	37	53/2.5	17	0.8	28-8	8	0.38	12	7	0.33	112	5.3
Beekman, R.	34-4	465	13.7	34-106	.321	7-40	.175	16-21	.762	12	26	38/1.1	62	1.8	35-28	32	0.94	21	2	0.06	91	2.7
Martin, J.	3-0	5	1.6	1-2	.500	1-1	1.000	0-0	.000	0	0	0/0.0	0	0.0	1-0	0	0.00	0	0	0.00	3	1.0
Yongxi, C.	5-0	10	2.1	1-7	.143	0-3	.000	1-2	.500	0	2	2/0.4	0	0.0	0-1	0	0.00	0	0	0.00	3	0.6
NETS	82	19,770	241.1	3,086-7,060	.437	1,113-3,232	.344	1,334-1,696	.787	894	2,493	3,387/41.3	2,063	25.2	1,698-1,550	639	7.79	1,138	352	4.29	8,619	105.1
OPPONENTS	82	19,770	241.1	3,317-6,909	.480	1,059-2,928	.362	1,509-1,936	.779	829	2,754	3,583/43.7	2,219	27.1	1,550-1,698	660	8.05	1,160	457	5.57	9,202	112.2

PLAYER	MIN	FG	ATT	FG%	3FG	ATT	3FG%	FT	FTA	FT%	OFF	DEF	TOT	AST	PF	FD	STL	TO	BLK	PTS
Williams, Z.	37	8 (3)	15 (3)	.875	6	13	.800	8	8	1.000 (25)	4	8 (4)	12	4 (3)	6	6	4	4 (2)	2 (6)	23
Johnson, C.	40	14	21	.727	9	13 (2)	1.000	11	13	1.000 (31)	3 (2)	10	10 (2)	8	4 (4)	8	3 (5)	6 (3)	2 (3)	37
Milton, S.	35	7 (2)	17	.700	4	6 (2)	.667 (3)	6	7	1.000 (3)	3	3 (5)	6	12	6	7	2 (3)	3 (2)	1	22
Simmons, B.	32	7 (2)	11 (2)	1.000 (2)	--	--	--	5	6	1.000 (2)	4	8 (2)	9 (3)	12	5 (4)	5	2 (5)	6 (4)	3	15
Schroder, D.	42	13	23	.786	6	11	.750	9	9	1.000 (10)	1 (4)	6	7	14	5	9	4	7	2	34
Clowney, N.	37	9	20	.714	6	11	.667	7	7 (2)	1.000 (16)	4	8	9	3	6	7	2 (5)	4 (2)	2 (4)	29
Wilson, J.	41	6 (5)	16	1.000	6	10	1.000 (3)	8	8 (3)	1.000 (28)	4 (4)	7 (2)	9 (2)	8	6	5	2 (9)	3 (5)	1 (5)	20 (2)
Thomas, C.	39	16	27	.727	7 (2)	13 (2)	.800	10 (3)	11 (4)	1.000 (13)	3 (2)	7	7 (2)	10	5 (2)	9	3	7	1 (2)	43
Finney-Smith, D.	37	6 (3)	11 (2)	.833	5 (2)	8 (2)	.800	6	11	1.000	5	7	9	4 (2)	5 (4)	6	2 (5)	4	2 (3)	19
Johnson, K.	37	10 (2)	21	1.000	5 (2)	12 (2)	1.000 (2)	8	8	1.000 (22)	4 (2)	8	9 (3)	8	5 (10)	5 (2)	4 (2)	6	2 (3)	25 (2)
Watford, T.	33	9	15	.875 (2)	3	8	1.000 (4)	7	10 (2)	1.000 (12)	4 (2)	7 (2)	10	6 (2)	5 (2)	7	3 (2)	4 (6)	2 (2)	26
Claxton, N.	37	10	14 (3)	.900	2	2 (3)	1.000 (4)	6	12	1.000 (6)	7	11	14 (2)	10	6 (2)	8	3 (4)	5 (2)	6	22
Martin, T.	37	10	18	1.000	8	10	1.000	7	7	1.000 (12)	4	8	10	6	5	4 (2)	3 (2)	6	1 (9)	30
Whitehead, D.	28	6	13	.571	6	10	.600 (2)	2	3	1.000	1 (4)	4	4 (2)	3	3 (3)	3	2 (2)	5	1	18
Yongxi, C.	6	1	6	.167	--	3	--	1	2	.500	--	2	2	--	--	1	--	--	--	2
Martin, J.	30	5	10	1.000	1 (2)	4	1.000	2	2	1.000	2	4	6	3	3	1	--	--	--	13
Sharpe, D.	31	8 (2)	13 (2)	1.000	2	4 (2)	1.000 (5)	7	7 (2)	1.000 (16)	10	8 (2)	16	6	6 (2)	7	4 (2)	4 (2)	4	25
Beekman, R.	36	6	13	1.000 (2)	1 (7)	4 (2)	1.000 (2)	6	6	1.000 (4)	2 (3)	4 (2)	4 (3)	10	4	3 (2)	3 (5)	4	1 (2)	14
Russell, D.	32	10	22	.692	5	13	.571	9	10	1.000 (8)	2	6 (2)	7	12	6	8	4	4 (3)	3	28
Lewis, M.	28	6 (2)	13	1.000	3	8	1.000 (4)	2 (3)	2 (5)	1.000 (3)	2 (4)	4 (3)	6	2 (5)	5	2	2	3 (2)	2	15
Evbuomwan, T.	30	7 (3)	15 (2)	.875	3 (2)	6	1.000 (2)	6	9	1.000 (12)	3 (3)	7	8 (2)	5	4 (3)	5	3 (2)	5	2	22
Hayes, K.	34	7	13	.625	5	10	.667	4	4	1.000 (3)	2 (2)	4	4 (3)	8	4	3 (3)	2	2 (4)	1 (4)	19
Timme, D.	40	9	21	.700	3	7	1.000	2 (4)	4	1.000 (3)	6	10	11	6	4 (2)	6	3	3	1	19
Etienne, T.	32	5	14	.429	4	12	.400	2 (4)	4	1.000 (3)	1 (3)	3	4	5	5	3	2	3	1	16
NETS	265 (4)	49 (3)	101	.544	23	61	.487	30	35 (2)	1.000	21	39 (3)	69	37	32 (2)	30	16	23	13	139
OPPONENTS	265 (4)	52 (3)	102	.591	22	53	.541	39	47	.960	22	47	71	40	30	32 (2)	16	24	15	144

STARTERS AND RECORD BREAKDOWN



STARTING LINEUPS

LAST USED	GAME	FORWARD	FORWARD	CENTER	GUARD	GUARD	RECORD
10/29	vs. Nuggets	Johnson, C.	Finney-Smith, D.	Clowney, N.	Thomas, C.	Schröder, D.	0-1
11/9	at Cavaliers	Johnson, C.	Finney-Smith, D.	Claxton, N.	Thomas, C.	Schröder, D.	1-2
11/13	vs. Celtics	Johnson, C.	Williams, Z.	Claxton, N.	Thomas, C.	Schröder, D.	1-1
11/19	vs. Hornets	Simmons, B.	Johnson, C.	Finney-Smith, D.	Wilson, J.	Schröder, D.	1-0
11/22	at 76ers	Johnson, C.	Simmons, B.	Finney-Smith, D.	Thomas, C.	Schröder, D.	3-6
11/24	at Kings	Johnson, C.	Williams, Z.	Claxton, N.	Thomas, C.	Simmons, B.	1-0
11/25	at Warriors	Johnson, C.	Wilson, J.	Williams, Z.	Thomas, C.	Schröder, D.	1-0
11/27	at Suns	Simmons, B.	Williams, Z.	Finney-Smith, D.	Johnson, C.	Schröder, D.	1-0
11/29	vs. Magic	Johnson, C.	Wilson, J.	Williams, Z.	Martin, T.	Simmons, B.	0-1
12/1	vs. Magic	Johnson, C.	Williams, Z.	Claxton, N.	Wilson, J.	Schröder, D.	0-1
12/2	at Bulls	Martin, T.	Wilson, J.	Claxton, N.	Johnson, K.	Schröder, D.	0-1
12/4	vs. Pacers	Johnson, C.	Wilson, J.	Claxton, N.	Johnson, K.	Schröder, D.	1-0
12/13	at Grizzlies	Johnson, C.	Finney-Smith, D.	Claxton, N.	Johnson, K.	Schröder, D.	0-2
12/19	at Raptors	Johnson, C.	Finney-Smith, D.	Claxton, N.	Johnson, K.	Simmons, B.	1-1
12/27	vs. Spurs	Wilson, J.	Finney-Smith, D.	Claxton, N.	Johnson, K.	Milton, S.	0-1
1/1	at Raptors	Johnson, C.	Clowney, N.	Claxton, N.	Johnson, K.	Simmons, B.	1-4
1/2	at Bucks	Johnson, C.	Wilson, J.	Claxton, N.	Johnson, K.	Russell, D.	1-0
1/14	at Trail Blazers	Williams, Z.	Johnson, C.	Clowney, N.	Johnson, K.	Simmons, B.	1-0
1/15	at Clippers	Williams, Z.	Clowney, N.	Claxton, N.	Johnson, K.	Martin, T.	0-3
1/17	at Lakers	Williams, Z.	Clowney, N.	Claxton, N.	Johnson, K.	Simmons, B.	0-3
1/19	at Thunder	Williams, Z.	Clowney, N.	Claxton, N.	Johnson, C.	Russell, D.	0-1
1/21	vs. Knicks	Johnson, C.	Clowney, N.	Claxton, N.	Johnson, K.	Russell, D.	0-1
1/22	vs. Suns	Wilson, J.	Clowney, N.	Claxton, N.	Johnson, K.	Martin, T.	0-1
1/27	vs. Kings	Wilson, J.	Clowney, N.	Claxton, N.	Johnson, K.	Russell, D.	0-2
2/26	vs. Thunder	Johnson, C.	Williams, Z.	Sharpe, D.	Johnson, K.	Hayes, K.	0-1
2/28	vs. Trail Blazers	Johnson, C.	Williams, Z.	Claxton, N.	Thomas, C.	Hayes, K.	0-1
3/1	at Pistons	Johnson, C.	Williams, Z.	Claxton, N.	Johnson, K.	Hayes, K.	1-2
3/6	vs. Warriors	Johnson, K.	Johnson, C.	Claxton, N.	Thomas, C.	Russell, D.	0-1
3/8	at Hornets	Johnson, K.	Williams, Z.	Claxton, N.	Thomas, C.	Russell, D.	0-1
3/11	at Cavaliers	Johnson, C.	Williams, Z.	Claxton, N.	Thomas, C.	Johnson, K.	0-1
3/13	at Bulls	Johnson, C.	Williams, Z.	Claxton, N.	Thomas, C.	Russell, D.	0-2
3/15	vs. Celtics	Johnson, C.	Williams, Z.	Sharpe, D.	Johnson, K.	Russell, D.	0-1
3/22	at Pacers	Wilson, J.	Johnson, C.	Claxton, N.	Martin, T.	Johnson, K.	1-1
3/24	vs. Mavericks	Johnson, C.	Williams, Z.	Claxton, N.	Johnson, K.	Martin, T.	0-1
3/26	vs. Raptors	Williams, Z.	Clowney, N.	Claxton, N.	Johnson, K.	Russell, D.	0-1
3/28	vs. Clippers	Johnson, C.	Williams, Z.	Claxton, N.	Johnson, K.	Russell, D.	4-4
3/29	at Wizards	Johnson, C.	Williams, Z.	Clowney, N.	Johnson, K.	Martin, T.	1-0
3/31	at Mavericks	Wilson, J.	Williams, Z.	Claxton, N.	Johnson, K.	Russell, D.	4-2
4/3	vs. Timberwolves	Lewis, M.	Watford, T.	Claxton, N.	Johnson, K.	Russell, D.	0-1
4/6	vs. Raptors	Watford, T.	Williams, Z.	Timme, D.	Johnson, K.	Beekman, R.	0-1
4/8	vs. Pelicans	Watford, T.	Williams, Z.	Claxton, N.	Wilson, J.	Beekman, R.	1-0
4/10	vs. Hawks	Williams, Z.	Watford, T.	Claxton, N.	Johnson, K.	Beekman, R.	0-1
4/11	at Timberwolves	Wilson, J.	Watford, T.	Timme, D.	Johnson, K.	Beekman, R.	0-1
4/13	vs. Knicks	Wilson, J.	Watford, T.	Claxton, N.	Johnson, K.	Martin, T.	0-1

NETS RECORD VS.

	RECORD	HOME	ROAD	OT
OVERALL	26-56	12-29	14-27	0-4
ATLANTIC	3-13	1-7	2-6	0-1
CENTRAL	5-13	3-6	2-7	0-1
SOUTHEAST	6-11	4-5	2-6	--
EASTERN	14-37	8-18	6-19	0-2
SOUTHWEST	7-4	3-2	4-2	--
NORTHWEST	1-9	0-5	1-4	0-2
PACIFIC	4-6	1-4	3-2	--
WESTERN	12-19	4-11	8-8	0-2

AFTER 82 GAMES: W26, L56

MARGIN	1	2	3	4	5	6	7	8	9	10	11	12	13	14	15	16	17	18	19	20	21	22	23	24	25
Won By:	1	4	3	2	2	1	1	4	1	1	1	1	2	1	1	1	1	1	1	1	1	1	1	1	1
Lost By:	3	3	1	3	5	2		5	2	1	2		1	4	5	1	2		3		1		1	2	1

MARGIN	26	27	28	29	30	31	32	33	34	35	36	37	38	39	40	41	42	43	44	45	46	47	48	49	50+
Won By:																									
Lost By:	3			2	1		1																		1

AT START OF:	OVERALL	HOME	ROAD	FG%:	OVERALL	HOME	ROAD
2nd-Ahead:	18-20	8-10	10-10	44%	9-37	5-19	4-18
-Behind:	7-34	4-19	3-15	45-49%	8-11	4-3	4-8
-Tied:	1-2	0-0	1-2	50-54%	8-8	3-7	5-1
3rd-Ahead:	16-16	8-8	8-8	55-59%	1-0	0-0	1-0
-Behind:	8-38	3-19	5-19	+60%	0-0	0-0	0-0
-Tied:	2-2	1-2	1-0				
4th-Ahead:	16-11	9-3	7-8				
-Behind:	9-43	3-25	6-18				
-Tied:	1-2	0-1	1-1				



NETS RECORD WHEN...	OVERALL	HOME	ROAD
Outrebounding opponent	13-18	7-9	6-9
Outrebounded by opponent	12-37	5-20	7-17
Tied in Rebounding	1-1	0-0	1-1
Shooting better than opponent	17-5	9-2	8-3
Shooting worse than opponent	9-51	3-27	6-24
Shooting same than opponent	0-0	0-0	0-0
More FTM than opponent	9-17	3-7	6-10
Less FTM than opponent	15-38	8-21	7-17
Same FTM than opponent	2-1	1-1	1-0
More 3FGM than opponent	16-25	6-11	10-14
Less 3FGM than opponent	8-29	5-17	3-12
Same 3FGM than opponent	2-2	1-1	1-1
More assists than opponent	18-15	8-7	10-8
Less assists than opponent	7-41	4-22	3-19
Same assists than opponent	1-0	0-0	1-0
More turnovers than opponent	6-34	2-19	4-15
Less turnovers than opponent	16-21	9-10	7-11
Same turnovers than opponent	4-1	1-0	3-1
Bench outscores opponent bench	16-31	10-13	6-18
Opponent bench outscores BKN	9-22	2-14	7-8
Bench scoring equal	1-3	0-2	1-1
Scoring less than 80 points	0-1	0-0	0-1
Scoring between 80-89 points	0-3	0-3	0-0
Scoring between 90-99 points	3-18	3-11	0-7
Scoring between 100-109	8-21	3-9	5-12
Scoring 110 or more points	15-13	6-6	9-7
Opponent scores less than 80	0-0	0-0	0-0
Opponent scores between 80-89	3-0	2-0	1-0
Opponent scores between 90-99	5-2	3-2	2-0
Opponent scores between 100-109	9-16	3-6	6-10
Opponent scores 110 or more	9-38	4-21	5-17

NUMBER OF TIMES RECORDING	POINTS			REB	AST	BLK	STL	DD	TD
	10+	20+	30+						
Beekman, R.	2	--	--	--	1	--	5	--	--
Bogdanović, B.	--	--	--	--	--	--	--	--	--
Brown, K.	--	--	--	--	--	--	--	--	--
Claxton, N.	37	2	--	18	1	10	4	13	--
Clowney, N.	21	3	--	--	--	--	--	--	--
Etienne, T.	2	--	--	--	--	--	--	--	--
Evbuomwan, T.	13	1	--	--	--	--	2	--	--
Finney-Smith, D.	9	--	--	--	--	--	--	--	--
Hayes, K.	2	--	--	--	--	--	--	--	--
Johnson, C.	54	21	3	2	--	--	5	2	--
Johnson, K.	42	11	--	--	--	--	8	--	--
Lewis, M.	5	--	--	--	--	--	--	--	--
Martin, J.	--	--	--	--	--	--	--	--	--
Martin, T.	21	4	1	1	--	--	2	1	--
Melton, D.	--	--	--	--	--	--	--	--	--
Milton, S.	10	2	--	--	1	--	--	1	--
Russell, D.	18	6	--	--	3	1	1	3	--
Schröder, D.	18	11	3	--	4	--	3	4	--
Sharpe, D.	14	1	--	6	--	3	4	4	--
Simmons, B.	8	--	--	--	4	1	--	1	--
Thomas, C.	25	16	6	--	1	--	1	1	--
Timme, D.	7	--	--	3	--	--	1	3	--
Watford, T.	23	3	--	1	--	--	2	1	--
Whitehead, D.	5	--	--	--	--	--	--	--	--
Williams, Z.	32	3	--	3	--	--	2	2	--
Wilson, J.	38	2	--	--	--	--	--	--	--
Yongxi, C.	--	--	--	--	--	--	--	--	--

NUMBER OF TIMES LEADING TEAM IN . . . (INCLUDES TIES)						
	PTS	REB	AST	BLK	STL	MIN
Beekman, R.	1	--	4	2	9	2
Bogdanović, B.	--	--	--	--	--	--
Brown, K.	--	--	--	--	--	--
Claxton, N.	5	38	2	40	16	6
Clowney, N.	3	--	--	9	5	6
Etienne, T.	--	--	1	1	--	1
Evbuomwan, T.	1	2	1	5	4	1
Finney-Smith, D.	1	1	--	6	4	--
Hayes, K.	1	--	4	2	--	2
Johnson, C.	23	3	8	12	15	22
Johnson, K.	10	9	5	8	20	7
Lewis, M.	--	--	--	5	1	--
Martin, J.	--	--	--	--	--	--
Martin, T.	5	1	2	4	6	2
Melton, D.	--	--	--	1	--	--
Milton, S.	1	--	2	1	3	2
Russell, D.	8	1	16	8	10	2
Schröder, D.	5	--	13	2	8	8
Sharpe, D.	2	13	2	17	8	--
Simmons, B.	--	6	21	5	5	1
Thomas, C.	13	--	6	2	5	6
Timme, D.	--	5	1	2	1	1
Watford, T.	3	2	5	5	6	--
Whitehead, D.	1	--	--	2	1	--
Williams, Z.	5	8	1	13	16	7
Wilson, J.	3	3	3	3	10	9
Yongxi, C.	--	--	--	--	--	--



TEAM TREND	W-L	LAST GAME
<4 Nets w/ 10+ pts	0-8	vs. LAC 3/28/25
4+ Nets w/ 10+ pts	26-48	vs. NYK 4/13/25
5+ Nets w/ 10+ pts	22-34	vs. NYK 4/13/25
6+ Nets w/ 10+ pts	12-11	vs. NYK 4/13/25
7+ Nets w/ 10+ pts	3-4	vs. NOP 4/8/25
8+ Nets w/ 10+ pts	0-2	vs. TOR 4/6/25
Nets no 20+ pt scorer	5-18	vs. TOR 4/6/25
Opp no 20+ pt scorer	3-5	vs. NOP 4/8/25
2+ Nets w/20+ pt scorer	9-13	vs. NYK 4/13/25
2+ Opp w/20+ pt scorer	13-35	vs. NYK 4/13/25
3+ Nets w/20+ pt scorer	2-3	@ POR 1/14/25
3+ Opp w/20+ pt scorer	2-12	vs. BOS 3/15/25
Nets w/30+ pt scorer	8-5	@ TOR 12/19/24
Opp w/30+ pt scorer	6-18	@ MIN 4/11/25
All 5 Starters w/10+ pts	4-8	vs. NYK 4/13/25
Opp 5 Starters w/10+ pts	0-0	
2+ reserves w/10+ pts	16-28	vs. ATL 4/10/25
Opp 2+ reserves w/10+ pts	0-0	
3+ reserves w/10+ pts	3-9	vs. ATL 4/10/25
Opp 3+ reserves w/10+ pts	0-0	
Nets <20 pts. in 1st qtr	1-15	@ MIN 4/11/25
Opp <20 pts. in 1st qtr	2-7	@ IND 3/20/25
Nets w/30+ pts in 1st qtr	10-11	vs. NYK 4/13/25
Opp w/30+ pts in 1st qtr	8-22	vs. NYK 4/13/25
Nets under 50 pts 1st half	3-22	vs. ATL 4/10/25
Opp under 50 pts 1st half	10-8	vs. MIN 4/3/25
Nets 50+ pts 1st half	23-34	vs. NYK 4/13/25
Opp 50+ pts 1st half	16-48	vs. NYK 4/13/25
Nets 60+ pts in 1st half	8-12	vs. NYK 4/13/25
Opp 60+ pts in 1st half	7-28	vs. NYK 4/13/25
Nets lead by 10+ pts	18-16	vs. NYK 4/13/25
Opp leads by 10+ pts	9-47	@ MIN 4/11/25
Games decided by 10+ points	7-32	@ MIN 4/11/25
Games decided by 4-9 points	11-17	vs. NYK 4/13/25
Games decided by 3 or less points	8-7	@ WAS 3/29/25
Both teams score 100+ pts	18-34	vs. NYK 4/13/25
Both teams under 100 pts	3-2	vs. CHA 2/10/25
Nets score under 100 pts	3-22	@ MIN 4/11/25
Opp scores under 100 pts	8-2	vs. PHI 2/12/25
Nets score 100+ pts	23-34	vs. NYK 4/13/25
Opp scores 100+ pts	18-54	vs. NYK 4/13/25
Nets score 110+ pts	15-13	vs. NOP 4/8/25
Opp scores 110+ pts	9-38	vs. NYK 4/13/25
Nets tied or lead after the 3rd qtr	17-10	vs. NOP 4/8/25
Nets tied or lead at halftime	18-17	vs. NYK 4/13/25
Nets tied or lead after 1st qtr	19-21	vs. NOP 4/8/25
Nets trailing after the 3rd qtr	9-46	vs. NYK 4/13/25
Nets trailing at halftime	8-39	@ MIN 4/11/25
Nets trailing after 1st qtr	7-35	vs. NYK 4/13/25
1st game Back-to-Back	5-10	vs. ATL 4/10/25
2nd game Back-to-Back	0-0	
1st game after a win	8-18	vs. ATL 4/10/25
1st game after a loss	18-37	vs. NYK 4/13/25
On Monday	6-7	@ DAL 3/31/25
On Tuesday	4-5	vs. NOP 4/8/25
On Wednesday	5-9	vs. TOR 3/26/25
On Thursday	3-6	vs. ATL 4/10/25
On Friday	2-12	@ MIN 4/11/25
On Saturday	3-8	@ WAS 3/29/25
On Sunday	3-9	vs. NYK 4/13/25
January	3-13	@ CHA 1/29/25
February	6-5	vs. POR 2/28/25
March	4-13	@ DAL 3/31/25
April	1-5	vs. NYK 4/13/25
October	2-3	@ MEM 10/30/24
November	7-8	vs. ORL 11/29/24
December	3-9	@ ORL 12/29/24

TEAM TREND	W-L	LAST GAME
Nets shoot 50.0% or better	5-6	vs. NYK 4/13/25
Opp shoots 50.0% or better	1-31	@ MIN 4/11/25
Nets shoot 45.0% or better	16-17	vs. NYK 4/13/25
Nets shoot 44.0% or below	9-37	@ MIN 4/11/25
Nets shoot 40.0% or below	1-18	@ MIN 4/11/25
Opp shoots 45.0% or better	11-43	@ MIN 4/11/25
Opp shoots 40.0% or below	4-0	vs. MIA 2/7/25
Nets w/10+ 3-pointers made	23-48	vs. NYK 4/13/25
Opp w/10+ 3-pointers made	19-49	vs. NYK 4/13/25
Nets w/15+ 3-pointers made	14-16	vs. ATL 4/10/25
Opp w/15+ 3-pointers made	7-21	vs. NYK 4/13/25
Nets 3FG% 40.0% or better	10-11	vs. ATL 4/10/25
Opp 3FG% 40.0% or better	4-20	vs. ATL 4/10/25
Nets FT% 80.0 or better	16-22	vs. NOP 4/8/25
Opp FT% 80.0 or better	9-25	vs. NYK 4/13/25
Nets FT% below 70.0	3-13	vs. NYK 4/13/25
Opp FT% below 70.0	9-11	vs. ATL 4/10/25
Nets FTM >= Opp FTA	7-10	vs. LAL 3/10/25
Opp FTM >= Nets FTA	11-29	@ MIN 4/11/25
Nets FG% >= Opp FG%	13-5	vs. NYK 4/13/25
Opp FG% >= Nets FG%	8-48	@ MIN 4/11/25
Nets w/30+ FTA	3-6	vs. LAL 3/10/25
Opp w/30+ FTA	4-11	vs. ATL 4/10/25
Nets w/20+ asts	24-50	vs. NYK 4/13/25
Opp w/20+ asts	23-54	vs. NYK 4/13/25
Nets w/25+ asts	15-26	vs. ATL 4/10/25
Opp w/25+ asts	12-45	vs. NYK 4/13/25
Nets w/30+ asts	7-11	vs. ATL 4/10/25
Opp w/30+ asts	3-23	vs. ATL 4/10/25
Nets asts >= Opp asts	18-15	vs. NOP 4/8/25
Opp asts >= Nets asts	7-41	vs. NYK 4/13/25
Nets w/12 or fewer TOs	12-19	@ MIN 4/11/25
Opp w/12 or fewer TOs	6-21	vs. NYK 4/13/25
Nets w/20+ TOs	1-6	vs. TOR 4/6/25
Opp w/20+ TOs	3-6	@ IND 3/20/25
Nets TO >= Opp TO	6-34	vs. NYK 4/13/25
Opp TO >= Nets TO	16-21	@ MIN 4/11/25
Nets w/50+ REB	15-23	vs. TOR 4/6/25
Opp w/50+ REB	15-41	@ MIN 4/11/25
Nets REB >= Opp REB	13-18	vs. NYK 4/13/25
Opp REB >= Nets REB	12-37	@ MIN 4/11/25
Nets w/10+ more REB than Opp	2-6	vs. BOS 3/15/25
Opp w/10+ more REB than BKN	6-20	@ MIN 4/11/25
Nets w/10+ stls	11-10	vs. NOP 4/8/25
Opp w/10+ stls	5-21	vs. NYK 4/13/25
2+ Nets w/double-double	1-5	@ CHI 3/13/25
2+ Opp w/double-double	3-13	vs. ATL 4/10/25
3+ Nets w/double-double	0-0	
3+ Opp w/double-double	0-0	
Nets PITP >= Opp PITP	13-11	vs. NYK 4/13/25
Opp PITP >= Nets PITP	12-42	@ MIN 4/11/25
Nets 2CP >= Opp 2CP	11-24	vs. NYK 4/13/25
Opp 2CP >= Nets 2CP	12-29	@ MIN 4/11/25
Nets FB Pts >= Opp FB Pts	15-16	vs. NOP 4/8/25
Opp FB Pts >= Nets FB Pts	11-36	vs. ATL 4/10/25
+3 Blocks	21-40	vs. NOP 4/8/25
+5 Blocks	15-18	vs. TOR 4/6/25



GAMES MISSED 2024-25 SEASON - INJURY & ILLNESS

NAME	REASON	DATES OUT	GAMES MISSED
Reece Beekman	Right Calf; Soreness	4/13	1
Bojan Bogdanović	Left Foot; Injury Recovery	10/23 through 2/12	54
Nic Claxton	Left Hamstring Injury Managment	10/30	1
	Lower Back; Strain	11/15 through 11/19	3
	Lower Back; Soreness	11/25	1
	Lower Back; Injury Management	11/27	1
	Right Hamstring; Tightness	1/14	1
Noah Clowney	Right Hip; Soreness	11/4	1
	Left Ankle; Sprain	11/25 through 12/4; 1/29 through 3/6	21
	Left Hip; Contusion	1/2	1
	Right Ankle; Sprain	3/13 through 3/16; 3/31 through 4/13	10
	Illness	3/28	1
Dorian Finney-Smith	Left Ankle; Sprain	11/11 through 11/13; 11/24 through 11/25; 11/29 through 12/4	8
	Left Calf; Contusion	12/21 through 12/26	3
Cam Johnson	Left Ankle; Sprain	12/2	1
	Right Hip; Contusion	12/27	1
	Right Ankle; Sprain	1/4 through 1/12; 1/15 through 1/17; 1/22 through 2/4	13
	Left Knee; Soreness	3/8	1
	Lower Back; Contusion	3/31 through 4/13	7
Maxwell Lewis	Left Knee; Injury	1/2	1
	Left Tibia; Fracture	1/4 through 2/10	19
Jaylen Martin	Right Knee; Bone Contusion	11/29 through 12/1	2
De'Anthony Melton	Left Knee; ACL Tear	12/19 through 4/13	56
D'Angelo Russell	Right Shin; Contusion	1/6 through 1/12	4
	Right Shin Contusion/ Left Hamstring Tightness	1/15	1
	Left Hamstring; Tightness, Injury Management	1/22	1
	Right Ankle; Sprain	2/22 through 3/1; 4/8	6
	Right Ankle; Injury Management	3/11; 3/16; 3/29	3
	Right Ankle; Soreness	3/22 through 3/24; 4/6	3
	Right Ankle; Sprain/Illness	4/10 through 4/13	3
Dennis Schröder	Right Ankle; Soreness	11/24	1
DayRon Sharpe	Left Hamstring; Strain	10/23 through 12/1	21
	Illness	1/8	1
	Right Knee; Sprain	3/26 through 4/13	10
Ben Simmons	Lower Back; Injury Management	10/29; 11/4; 11/9; 11/25; 12/27; 1/2; 1/8; 1/15; 2/4	9
	Left Calf; Tightness	11/13	1
	Lower Back; Injury Management/Left Knee Soreness	12/2	1
	Left Calf; Soreness	1/4	1
	Lower Back; Injury Management/Left Calf Soreness	1/6	1
	N/a; Illness	1/19 through 1/22	3
	Lower Back; Soreness	1/25 through 1/27	2
Cam Thomas	Lower Back; Tightness	11/19	1
	Left Hamstring; Strain	11/27 through 12/27; 1/4 through 2/26; 3/15 through 4/13	53
	Left Hamstring; Injury Management	1/1; 3/1; 3/10	3
Trendon Watford	Left Hamstring; Strain	10/23 through 11/15; 12/19 through 1/27	34
	Left Hamstring; Injury Management	2/5; 3/1; 3/10; 3/15	4
Dariq Whitehead	Concussion Protocol	1/8 through 1/10	2
	Right Knee; Injury	2/26	1
	Right Knee; Soreness	2/28 through 3/1	2
Ziaire Williams	Left Knee; Sprain	12/2 through 12/29	11
	Left Knee; Injury Management	1/1	1
	Left Ankle; Sprain	1/21 through 1/22	2
	Left Achilles; Soreness	3/16	1
	Right Hamstring; Tightness	3/22	1
	Right Patella; Tendinopathy	4/11 through 4/13	2
Jalen Wilson	Right Calf; Tightness	11/27	1
	Right Ankle; Soreness	4/3	1
Cui Yongxi	Left Knee; ACL Tear	12/13	1
TOTAL GAMES MISSED			401



GAMES MISSED 2024-25 SEASON - REST, COACH'S DECISION, ETC.			
NAME	REASON	DATES OUT	GAMES MISSED
Reece Beekman	Inactive - Trade	12/16	1
	DNP - Coaches Decision	12/21; 12/29; 1/2; 1/17; 1/21; 1/25; 2/1; 2/7; 3/29 through 3/31	10
	Inactive - G League Two-Way	2/20; 3/4; 3/8; 3/18 through 3/26	8
	Inactive - Coaches Decision	3/6; 3/11 through 3/13	3
Kendall Brown	Inactive - G League Two-Way	2/26 through 3/1	3
Nic Claxton	Inactive - League Suspension	2/26	1
	Inactive - Rest	3/15; 3/29; 4/6; 4/11	4
Noah Clowney	DNP - Coaches Decision	11/8; 12/8	2
Tyson Etienne	Inactive - G League Two-Way	3/4; 3/8 through 3/26	12
	DNP - Coaches Decision	3/6; 3/29 through 3/31	3
Tosan Evbuomwan	Inactive - G League Two-Way	1/1 through 1/2; 2/20 through 2/24; 2/28 through 3/4; 3/8 through 3/26	19
	Inactive - Coaches Decision	3/6	1
	DNP - Coaches Decision	3/29 through 3/31	2
Dorian Finney-Smith	Inactive - Not With Team	12/29	1
Cam Johnson	Inactive - Rest	3/20; 3/26	2
Keon Johnson	DNP - Coaches Decision	10/23; 11/22	2
	Inactive - Rest	4/8	1
Maxwell Lewis	DNP - Coaches Decision	2/22 through 2/26; 3/6 through 3/13; 4/13	9
Jaylen Martin	DNP - Coaches Decision	10/23 through 10/25; 10/29; 11/4; 11/13; 12/26 through 12/27	7
	Inactive - G League Two-Way	11/1 through 11/3; 11/8 through 11/11; 11/15 through 11/27; 12/2 through 12/21; 12/29	20
Tyrese Martin	DNP - Coaches Decision	10/23 through 10/29; 11/1; 11/4 through 11/11; 11/15; 11/19; 11/24; 12/4 through 12/8; 3/26; 4/3 through 4/8	18
	Inactive - G League Two-Way	12/13	1
	Inactive - Coaches Decision	1/29 through 2/1	2
De'Anthony Melton	Inactive - Trade	12/16	1
Shake Milton	DNP - Coaches Decision	11/1; 11/8; 11/11; 11/22	4
	Inactive - Not With Team	12/29	1
Dennis Schröder	Inactive - Personal	11/29	1
Ben Simmons	Inactive - Not With Team	2/7	1
Dariq Whitehead	DNP - Coaches Decision	10/23 through 10/25; 10/29; 11/13; 11/25 through 11/29; 12/4; 12/26 through 12/27; 1/12; 1/25 through 1/27; 3/6	14
	Inactive - G League On Assignment	10/30 through 11/11; 11/15 through 11/24; 12/8 through 12/21; 12/29 through 1/4; 1/17 through 1/21; 1/29 through 2/10; 2/20 through 2/24; 3/8 through 3/24	43
Ziaire Williams	Inactive - Rest	4/3	1
Jalen Wilson	DNP - Coaches Decision	4/6	1
Cui Yongxi	DNP - Coaches Decision	10/23 through 10/25; 11/3 through 11/15; 11/25 through 11/29; 12/4	13
	Inactive - Coaches Decision	10/29	1
	Inactive - G League Two-Way	11/1; 11/19 through 11/24; 12/8	5
TOTAL GAMES MISSED			218



	BROOKLYN NETS		OPPONENTS	
Points	43	Cam Thomas at NYK 11/15/2024	40	Stephen Curry vs. GSW 03/06/2025
Points in a Quarter	20	Cam Thomas (4th) at ATL 10/23/2024	19	Kawhi Leonard (2nd) vs. LAC 03/28/2025
Points in a Half	27	Cam Thomas (1st) at NYK 11/15/2024	25	Scot Henderson (1st) at POR 01/14/2025
Field Goals	16	Cam Thomas at NYK 11/15/2024	15	Zacharie Risacher vs. ATL 04/10/2025
Field Goal Attempts	27	Cam Thomas at ATL 10/23/2024	26	Luka Dončić vs. LAL 03/10/2025
Field Goal Percentage	1.000	Ben Simmons (3-3) vs. IND 12/04/2024	1.000	Ivica Zubac (9-9) vs. LAC 03/28/2025
3-PT Field Goal	9	Cam Johnson at PHI 11/22/2024	8	Devin Vassell at SAS 03/04/2025
			8	Isaiah Joe at OKC 01/19/2025
			8	Scot Henderson at POR 01/14/2025
			8	Stephen Curry at GSW 11/25/2024
			16	Stephen Curry at GSW 11/25/2024
3-PT FG Attempts	13	D'Angelo Russell at BOS 03/18/2025		
	13	Cam Thomas at SAS 03/04/2025		
	13	Ziaire Williams vs. OKC 02/26/2025		
	13	Cam Johnson vs. IND 12/04/2024		
	13	Cam Johnson at PHI 11/22/2024		
	13	Cam Thomas at ATL 10/23/2024		
3-PT FG Percentage	1.000	Maxwell Lewis (3-3) vs. BOS 03/15/2025	1.000	Bobby Portis (5-5) vs. MIL 12/08/2024
	1.000	Jalen Wilson (3-3) vs. ORL 11/29/2024		
Free Throws	11	Cam Johnson at TOR 12/19/2024	14	Trae Young at ATL 10/23/2024
Free Throw Attempts	13	Cam Johnson vs. CLE 12/16/2024	16	Trae Young at ATL 10/23/2024
Free Throw Percentage	1.000	Cam Johnson (10-10) vs. ATL 03/16/2025	1.000	Jimmy Butler III (10-10) vs. GSW 03/06/2025
	1.000	Cam Johnson (10-10) at NYK 11/15/2024	1.000	Shai Gilgeous-Alexander (10-10) at OKC 01/19/2025
			1.000	Joel Embiid (10-10) vs. PHI 01/04/2025
			1.000	Russell Westbrook (10-10) vs. DEN 10/29/2024
Offensive Rebounds	10	DayRon Sharpe vs. BOS 03/15/2025	10	Moussa Diabate at CHA 03/08/2025
Defensive Rebounds	11	Nic Claxton at CHI 03/13/2025	16	Domantas Sabonis vs. SAC 01/27/2025
Total Rebounds	16	DayRon Sharpe vs. BOS 03/15/2025	22	Domantas Sabonis vs. SAC 01/27/2025
Assists	4	Dennis Schröder vs. DEN 10/29/2024	16	Nikola Jokic vs. DEN 10/29/2024
Steals	4	DayRon Sharpe vs. DAL 03/24/2025	5	Jaren Jackson Jr. at MEM 12/13/2024
	4	DayRon Sharpe at DET 03/01/2025	5	Dyson Daniels at ATL 10/23/2024
	4	Keon Johnson at WAS 02/24/2025		
	4	D'Angelo Russell at POR 01/14/2025		
	4	Keon Johnson vs. IND 01/06/2025		
	4	Dennis Schröder at BOS 11/08/2024		
	4	Ziaire Williams at MEM 10/30/2024		
Blocks	6	Nic Claxton at CHA 01/29/2025	6	Jalen Duren at DET 03/01/2025
			6	Victor Wembanyama vs. SAS 12/27/2024
Minutes	41:38	Dennis Schröder vs. DEN 10/29/2024	46:05	Josh Hart at NYK 11/17/2024
Points in Paint	20	Nic Claxton vs. TOR 03/26/2025	26	Rudy Gobert at MIN 04/11/2025
			26	Giannis Antetokounmpo vs. MIL 12/08/2024
Second Chance Points	12	DayRon Sharpe vs. IND 01/06/2025	12	Moussa Diabate at CHA 03/08/2025
			12	Miles Bridges at CHA 03/08/2025
			12	Goga Bitadze at ORL 12/29/2024
Fast Break Points	15	Cam Johnson at PHI 11/22/2024	17	Zacharie Risacher vs. ATL 04/10/2025

NETS HIGHS	NETS LOWS	CATEGORY	OPPONENTS HIGHS	OPPONENTS LOWS
139 vs. DEN 10/29/2024	67 at LAC 01/15/2025	Points	144 vs. DEN 10/29/2024	83 at CHA 01/29/2025
40 (4) vs. OKC 02/26/2025	14 vs. ATL 04/10/2025	Points/1st Qtr.	39 (4) at DET 03/01/2025	11 vs. SAS 12/27/2024
39 at WAS 02/24/2025	14 at LAC 01/15/2025	Points/2nd Qtr.	42 vs. LAC 03/28/2025	15 at HOU 02/01/2025
76 vs. OKC 02/26/2025	35 at LAC 01/15/2025	Points/1st Half	72 vs. CLE 12/16/2024	35 vs. IND 12/04/2024
43 vs. NOP 04/08/2025	12 vs. WAS 02/05/2025	Points/3rd Qtr.	44 at LAC 01/15/2025	13 (2) at DET 03/01/2025
41 at GSW 11/25/2024	12 (2) at WAS 02/24/2025	Points/4th Qtr.	39 vs. OKC 02/26/2025	9 vs. MIA 02/07/2025
70 at GSW 11/25/2024	32 at LAC 01/15/2025	Points/2nd Half	74 vs. BOS 11/13/2024	33 vs. MIA 02/07/2025
49 (3) at POR 01/14/2025	25 at LAC 01/15/2025	Field Goals	52 (3) at SAS 03/04/2025	28 at CHA 01/29/2025
101 at IND 03/20/2025	71 vs. DET 11/03/2024	Field Goal Attempts	102 vs. TOR 03/26/2025	68 vs. MIL 12/08/2024
.544 at POR 01/14/2025	.301 at LAC 01/15/2025	Field Goal Percentage	.591 at TOR 01/01/2025	.337 at CHA 01/29/2025
23 vs. OKC 02/26/2025	5 at LAC 01/15/2025	3-PT Field Goal	22 vs. BOS 11/13/2024	6 vs. CHA 02/10/2025
61 vs. OKC 02/26/2025	27 (2) vs. HOU 02/04/2025	3-PT FG Attempts	53 at BOS 11/08/2024	24 at DEN 01/10/2025
.487 at SAC 11/24/2024	.154 at DET 03/01/2025	3-PT FG Percentage	.541 vs. CHA 11/19/2024	.194 vs. CHA 02/10/2025
30 at DET 03/01/2025	3 vs. MIN 04/03/2025	Free Throws	39 vs. DEN 10/29/2024	5 at SAS 03/04/2025
35 (2) at DET 03/01/2025	4 vs. MIN 04/03/2025	Free Throw Attempts	47 vs. DEN 10/29/2024	10 at SAS 03/04/2025
1.000 at PHI 11/22/2024	.545 at LAC 01/15/2025	Free Throw Percentage	.960 at WAS 02/24/2025	.500 at SAS 03/04/2025
21 vs. POR 02/28/2025	3 vs. BOS 11/13/2024	Offensive Rebounds	22 at CHA 03/08/2025	2 vs. LAC 03/28/2025
39 (3) vs. MIA 02/07/2025	23 (4) at WAS 02/24/2025	Defensive Rebounds	47 at IND 03/20/2025	24 at TOR 12/19/2024
57 vs. MIA 02/07/2025	27 vs. DET 11/03/2024	Total Rebounds	63 vs. TOR 03/26/2025	31 vs. MIL 12/08/2024
37 vs. DEN 10/29/2024	15 at LAC 01/15/2025	Assists	40 vs. WAS 02/05/2025	18 (4) at IND 03/20/2025
16 at WAS 02/24/2025	1 (2) at PHI 11/22/2024	Steals	16 vs. TOR 04/06/2025	3 (2) vs. GSW 03/06/2025
20 (82) at ATL 10/23/2024	20 (82) at ATL 10/23/2024	Team Fouls	16 (82) vs. LAC 03/28/2025	16 (82) vs. LAC 03/28/2025
32 (2) vs. DEN 10/29/2024	11 (2) vs. PHX 01/22/2025	Personal Fouls	30 at UTA 01/12/2025	10 (2) at CLE 03/11/2025
23 vs. TOR 04/06/2025	7 vs. LAL 03/10/2025	Turnovers	24 at WAS 02/24/2025	5 vs. DEN 10/29/2024
13 vs. MIA 02/07/2025	0 vs. MIN 04/03/2025	Blocks	15 at DET 03/01/2025	1 (3) vs. ATL 04/10/2025
66 vs. CHI 11/01/2024	24 (2) vs. ATL 04/10/2025	Points in Paint	68 (4) vs. TOR 04/06/2025	32 at MIA 12/23/2024
33 vs. IND 01/06/2025	4 at CHA 01/29/2025	Second Chance Points	36 at HOU 02/01/2025	2 vs. IND 12/04/2024
29 at POR 01/14/2025	0 vs. PHX 01/22/2025	Fast Break Points	36 (2) at DET 03/01/2025	1 at CHA 01/29/2025
24 (2) at CHA 01/29/2025	0 (5) vs. ATL 04/10/2025	Biggest Lead	64 at LAC 01/15/2025	0 (2) at CHA 01/29/2025
75 vs. ATL 04/10/2025	13 at CLE 11/09/2024	Bench Points	60 vs. MIL 12/08/2024	9 at SAC 11/24/2024
35 vs. ORL 12/01/2024	3 vs. DEN 10/29/2024	Points Off Turnovers	34 (2) vs. CLE 12/16/2024	4 vs. LAL 03/10/2025



BY NETS

BY OPPONENT

LAST TIME A PLAYER...

33 PTS, Cam Johnson: (BKN W, 101-94) @ Toronto, 12/19/24	Scored 30+ points	35 PTS, Rudy Gobert: (BKN L, 91-117) @ Minnesota, 4/11/25
43 PTS, Cam Thomas: (BKN L, 122-124) @ New York, 11/15/24	Scored 40+ points	40 PTS, Stephen Curry: (BKN L, 119-121) vs. Golden State, 3/6/25
55 PTS, Kevin Durant: (BKN L, 115-122) @ Atlanta, 4/2/22	Scored 50+ points	54 PTS, Jayson Tatum: (BKN L, 120-126) @ Boston, 3/6/22
Cam Thomas (45 PTS)/Mikal Bridges (31 PTS): (BKN L, 125-129) vs. Milwaukee, 11/6/23	Two Players with 30+ Points	Quentin Grimes (30 PTS)/Kelly Oubre Jr. (30 PTS): (BKN W, 100-96) vs. Philadelphia, 2/12/25
16 FGM, Cam Thomas: (BKN L, 122-124) @ New York, 11/15/24	Made 15+ Field Goals	15 FGM, Zaccharie Risacher: (BKN L, 109-133) vs. Atlanta, 4/10/25
20 FGM, Kyrie Irving: (BKN W, 150-108) @ Orlando, 3/15/22	Made 20+ Field Goals	21 FGM, Giannis Antetokounmpo: (BKN L, 114-117) @ Milwaukee, 5/2/21
7 3FGM, Cam Johnson: (BKN W, 99-90) vs. Indiana, 12/4/24	Made 7+ 3-Pointers	7 3FGM, Landry Shamet: (BKN L, 105-113) vs. New York, 4/13/25
12 3FGM/10 3FGM, Tyson Etienne/Jalen Wilson: (BKN L, 109-133) vs. Atlanta, 4/10/25	10+ 3-Pointer Attempts	13 3FGM, Landry Shamet: (BKN L, 105-113) vs. New York, 4/13/25
15 FTM, Mikal Bridges: (BKN W, 129-101) vs. Orlando, 12/2/23	Made 15+ Free Throws	15 FTM, Jimmy Butler: (BKN L, 95-96 (OT)) vs. Miami, 1/15/24
21 FTM, Deron Williams: (BKN W, 104-101) @ Charlotte, 3/4/12	Made 20+ Free Throws	21 FTM, James Harden: (BKN W, 145-142 (OT)) @ Houston, 1/16/19
16 REB, Day'Ron Sharpe: (BKN L, 113-115) vs. Boston, 3/15/25	Had 15+ Rebounds	15 REB, Onyeka Okongwu: (BKN L, 109-133) vs. Atlanta, 4/10/25
21 REB, Alize Johnson: (BKN W, 130-113) @ Indiana, 4/29/21	Had 20+ Rebounds	20 REB, Jarrett Allen: (BKN L, 97-110) vs. Cleveland, 2/20/25
10 OREB, Day'Ron Sharpe: (BKN L, 113-115) vs. Boston, 3/15/25	Had 10+ Offensive Rebounds	10 OREB, Moussa Diabate: (BKN L, 102-105) @ Charlotte, 3/8/25
15 DREB, Nic Claxton: (BKN L, 117-122) vs. Denver, 12/22/23	Had 15+ Defensive Rebounds	16 DREB, Domantas Sabonis: (BKN L, 96-110) vs. Sacramento, 1/27/25
16 AST, Spencer Dinwiddie: (BKN W, 123-108) @ Detroit, 4/5/23	Had 15+ assists	15 AST, Nikola Jokić: (BKN L, 105-124) @ Denver, 1/10/25
20 AST, Deron Williams: (BKN W, 102-100) @ Golden State, 3/30/12	Had 20+ assists	25 AST, Rajon Rondo: (BKN L, 113-128) @ New Orleans, 12/27/17
5 BLK, Nic Claxton: (BKN L, 86-116) vs. Toronto, 3/26/25	Had 5+ Blocks	5 BLK, Myles Turner: (BKN L, 99-105 (OT)) @ Indiana, 3/20/25
11 BLK, Shawn Bradley: (BKN L, 100-104) vs. Indiana, 2/6/97	Had 10+ Blocks	10 BLK, Dikembe Mutombo: (BKN W, 95-85) @ New York, 1/4/04
5 STL, Dennis Smith Jr.: (BKN L, 95-118) vs. Cleveland, 2/8/24	Had 5+ Steals	5 STL, Jaren Jackson Jr.: (BKN L, 119-135) @ Memphis, 12/13/24
20 PTS, 21 REB, Alize Johnson: (BKN W, 130-113) @ Indiana, 4/29/21	Had a 20/20 game	24 PTS, 20 REB, Alperen Sengun: (BKN W, 99-97) vs. Houston, 2/4/25
10 PTS, 10 REB, 11 AST, Ben Simmons: (BKN L, 98-106) @ San Antonio, 1/17/23	Had a triple-double	22 PTS, 12 REB, 12 AST, Luka Dončić: (BKN W, 111-108) vs. LA Lakers, 3/10/25
2nd period, D'Angelo Russell: (BKN W, 99-97) vs. Houston, 2/4/25	Had a four-point play	3rd period, James Harden: (BKN L, 67-126) @ LA Clippers, 1/15/25

LAST TIME A TEAM...

122 PTS, (BKN W, 122-114) vs. Atlanta, 3/16/25	Scored 120+ points	133 PTS, (BKN L, 109-133) vs. Atlanta, 4/10/25
132 PTS, (BKN W, 132-114) @ Portland, 1/14/25	Scored 130+ points	133 PTS, (BKN L, 109-133) vs. Atlanta, 4/10/25



147 PTS, (BKN W, 147-114) vs. Utah, 1/29/24	Scored 140+ points	144 PTS, (BKN L, 139-144 (OT)) vs. Denver, 10/29/24
150 PTS, (BKN W, 150-108) @ Orlando, 3/15/22	Scored 150+ points	153 PTS, (BKN L, 121-153) @ Sacramento, 11/15/22
54 FGM, (BKN W, 147-114) vs. Utah, 1/29/24	Made 50+ field goals	52 FGM, (BKN L, 113-127) @ San Antonio, 3/4/25
22 3FGM, (BKN L, 109-133) vs. Atlanta, 4/10/25	Made 20+ 3-pointers	20 3FGM, (BKN L, 102-119) vs. Washington, 2/5/25
35 FTM, (BKN W, 110-107) vs. Chicago, 3/8/20	Made 35+ free throws	39 FTM, (BKN L, 139-144 (OT)) vs. Denver, 10/29/24
.645 (49-76), (BKN L, 133-137) @ Philadelphia, 1/25/23	Shot .600+ from the field	.620 (49-79), (BKN L, 120-136) vs. Phoenix, 1/31/24
43 PTS (3rd), (BKN W, 119-114) vs. New Orleans, 4/8/25	40+ points scored in a quarter	42 PTS (2nd), (BKN L, 100-132) vs. LA Clippers, 3/28/25
76 PTS (1st), (BKN L, 121-129) vs. Oklahoma City, 2/26/25	70+ points scored in a half	72 PTS (1st), (BKN L, 101-130) vs. Cleveland, 12/16/24
33 PTS, (BKN W, 147-114) vs. Utah, 1/29/24	Won by 30+ points	32 PTS, (BKN L, 100-132) vs. LA Clippers, 3/28/25
42 PTS, (BKN W, 128-86) @ Washington, 11/4/22	Won by 40+ points	59 PTS, (BKN L, 67-126) @ LA Clippers, 1/15/25
* Never Has Happened *	Won by 50+ points	59 PTS, (BKN L, 67-126) @ LA Clippers, 1/15/25
60 REB, (BKN L, 110-116) @ Chicago, 3/13/25	Had 60+ rebounds	62 REB, (BKN W, 113-109) @ Dallas, 3/31/25
10 BLK, (BKN L, 102-105) @ Charlotte, 3/8/25	Had 10+ blocks	10 BLK, (BKN L, 90-105) vs. Minnesota, 4/3/25
41 AST, (BKN W, 147-114) vs. Utah, 1/29/24	Had 40+ assists	40 AST, (BKN L, 102-119) vs. Washington, 2/5/25
1st OT, (BKN W, 122-119 (OT)) @ Washington, 3/27/24	Overtime Win	1st OT, (BKN L, 99-105 (OT)) @ Indiana, 3/20/25
3rd OT, (BKN W, 148-139 (3OT)) @ Cleveland, 2/13/19	Double-Overtime Win	2nd OT, (BKN L, 135-147 (2OT)) @ Cleveland, 1/20/21
3rd OT, (BKN W, 148-139 (3OT)) @ Cleveland, 2/13/19	Triple-Overtime Win	3rd OT, (BKN L, 118-122 (3OT)) vs. Milwaukee, 11/19/14

LAST TIME THE NETS (IN A SINGLE SEASON)...

12/7/2022 — 1/2/2023 (12)	Won 5 straight	--
12/7/2022 — 1/2/2023 (12)	Won 10 straight	--
12/7/2022 — 1/2/2023 (5)	Won 5 straight at home	--
2/3/2014 — 4/4/2014 (15)	Won 10 straight at home	--
12/10/2022 — 12/31/2022 (7)	Won 5 straight on road	--
* Never Has Happened *	Won 10 straight on road	--
3/18/2025 — 3/28/2025 (6)	Lost 5 straight	--
1/23/2022 — 2/12/2022 (11)	Lost 10 straight	--



FIRST GAME		SECOND GAME	
DATE/OPPONENT	TIME (ET)/RESULT	DATE/OPPONENT	TIME (ET)/RESULT
10/29/24 vs. Denver	L – 144-139 (OT)	10/30/24 @ Memphis	W – 119-106
11/03/24 vs. Detroit	L – 106-92	11/04/24 vs. Memphis	W – 106-104
11/08/24 @ Boston	L – 108-104 (OT)	11/09/24 @ Cleveland	L – 105-100
11/24/24 @ Sacramento	W – 108-103	11/25/24 @ Golden State	W – 128-120
12/01/24 vs. Orlando	L – 100-92	12/02/24 @ Chicago	L – 128-102
12/26/24 @ Milwaukee	W – 111-105	12/27/24 vs. San Antonio	L – 96-87
01/01/25 @ Toronto	L – 130-113	01/02/25 @ Milwaukee	W – 113-110
01/14/25 @ Portland	W – 132-114	01/15/25 @ LA Clippers	L – 126-67
01/21/25 vs. New York	L – 99-95	01/22/25 vs. Phoenix	L – 108-84
02/04/25 vs. Houston	W – 99-97	02/05/25 vs. Washington	L – 119-102
02/28/25 vs. Portland	L – 121-102	03/01/25 @ Detroit	L – 115-94
03/10/25 vs. L.A. Lakers	W – 111-108	03/11/25 @ Cleveland	L – 109-104
03/15/25 vs. Boston	L – 115-113	03/16/25 vs. Atlanta	W – 122-114
03/28/25 vs. LA Clippers	L – 132-100	03/29/25 @ Washington	W – 115-112
04/10/25 vs. Atlanta	L – 133-109	04/11/25 @ Minnesota	L – 117-91

	TOTAL		FIRST GAME		SECOND GAME		SWEEPS	
	23-24	24-25	23-24	24-25	23-24	24-25	23-24	24-25
Home/Away	2	6	0-2	1-5	0-2	2-4	0	0
Away/Away	5	4	2-3	2-2	1-4	2-2	0	1
Home/Home	5	4	2-3	1-3	3-2	2-2	1	0
Away/Home	2	1	2-0	1-0	0-2	0-1	0	0
TOTAL	14	15	6-8	5-10	4-10	6-9	1	1

SEASON	# B2BS	1ST GAME	2ND GAME	SWEEPS
2024-25	15	5-10	6-9	1
2023-24	14	6-8	4-10	1
2022-23	14	6-8	7-7	3
2021-22	14	9-5	3-11	1
2020-21	15	10-5	8-7	5
2019-20	10	6-4	2-8	1
2018-19	14	8-6	4-10	3
2017-18	15	7-8	4-11	0
2016-17	14	6-8	1-13	1
2015-16	15	3-12	2-13	0
2014-15	19	11-8	6-13	5
2013-14	20	14-6	6-14	3
2012-13	23*	10-13	13-10	6

*Marked a league-high

TRANSACTIONS – SINCE JULY 1, 2024

July 6, 2024	Re-signed Nic Claxton to a multi-year contract
July 6, 2024	Acquired first round draft picks in 2025, 2027, 2029 and 2031, a first round pick swap in 2028, a 2025 first round draft pick (via MIL, protected one through four) and own second round draft pick in 2025 from the New York Knicks in exchange for Mikal Bridges and Keita Bates-Diop, a 2026 second round draft pick (least favorable of Detroit, Milwaukee and Orlando's) and the draft rights to Juan Pablo Vaulet
July 9, 2024	Re-signed Trendon Watford to a contract
July 19, 2024	Acquired Ziaire Williams and a 2030 second round draft pick (via DAL) from the Memphis Grizzlies in exchange for Mamadi Diakite and the draft rights to Nemanja Dangubić.
July 21, 2024	Signed Keon Johnson to a multi-year contract
Sept. 10, 2024	Signed Tyson Etienne to a contract
Sept. 11, 2024	Requested waivers on Tyson Etienne
Sept. 20, 2024	Signed Cui Yongxi to a two-way contract
Sept. 20, 2024	Signed Killian Hayes to a contract
Sept. 20, 2024	Signed Tyrese Martin to a contract
Sept. 21, 2024	Signed Amari Bailey to a contract
Sept. 21, 2024	Signed Patrick Gardner to a contract
Sept. 22, 2024	Requested waivers on Patrick Gardner
Oct. 9, 2024	Signed Mark Armstrong to a contract
Oct. 13, 2024	Requested waivers on Mark Armstrong
Oct. 14, 2024	Signed KJ Jones to a contract
Oct. 16, 2024	Requested waivers on KJ Jones
Oct. 19, 2024	Converted Tyrese Martin's contract to a two-way contract
Oct. 19, 2024	Requested waivers on Amari Bailey and Killian Hayes
Oct. 28, 2024	Exercised the third-year team option for the 2025-26 season on Noah Clowney and Dariq Whitehead
Oct. 28, 2024	Assigned Dariq Whitehead to the Long Island Nets
Oct. 29, 2024	Recalled Dariq Whitehead from Long Island
Oct. 30, 2024	Assigned Dariq Whitehead to the Long Island Nets
Nov. 13, 2024	Recalled Dariq Whitehead from Long Island
Nov. 14, 2024	Assigned Dariq Whitehead to the Long Island Nets
Nov. 25, 2024	Recalled Dariq Whitehead from Long Island
Dec. 6, 2024	Assigned Dariq Whitehead to the Long Island Nets
Dec. 15, 2024	Acquired Reece Beekman, De'Anthony Melton and second round picks in 2026 (via ATL), 2028 (via ATL) and 2029 from the Golden State Warriors in exchange for Dennis Schröder and a second round pick in 2025 (via MIA). In a related transaction, requested waivers on Cui Yongxi
Dec. 22, 2024	Recalled Dariq Whitehead from Long Island
Dec. 28, 2024	Assigned Dariq Whitehead to the Long Island Nets
Dec. 29, 2024	Acquired Maxwell Lewis, D'Angelo Russell and second round picks in 2027, 2030 and 2031 from the Los Angeles Lakers in exchange for Dorian Finney-Smith and Shake Milton
Jan. 1, 2025	Signed Tosan Evbuomwan to a two-way contract. In a related transaction, requested waivers on Jaylen Martin
Jan. 6, 2025	Recalled Dariq Whitehead from Long Island
Jan. 7, 2025	Assigned Dariq Whitehead to the Long Island Nets
Jan. 8, 2025	Recalled Dariq Whitehead from Long Island
Jan. 11, 2025	Assigned Dariq Whitehead to the Long Island Nets. Recalled Dariq Whitehead from Long Island
Jan. 16, 2025	Assigned Dariq Whitehead to the Long Island Nets
Jan. 22, 2025	Recalled Dariq Whitehead from Long Island
Jan. 28, 2025	Assigned Dariq Whitehead to the Long Island Nets
Feb. 8, 2025	Requested waivers on guard/forward Ben Simmons
Feb. 11, 2025	Recalled Dariq Whitehead from Long Island
Feb. 19, 2025	Assigned Dariq Whitehead to the Long Island Nets
Feb. 20, 2025	Signed Tyrese Martin to a multi-year contract and Killian Hayes to a 10-day contract. In a related transaction, requested waivers on Bojan Bogdanović
Feb. 25, 2025	Signed Kendall Brown to a two-way contract
Feb. 26, 2025	Recalled Dariq Whitehead from Long Island
March 4, 2025	Signed Tyson Etienne to a two-way contract. In a related transaction requested waivers on Kendall Brown
March 7, 2025	Assigned Dariq Whitehead to the Long Island Nets
March 25, 2025	Recalled Dariq Whitehead from Long Island
March 28, 2025	Signed Drew Timme to a multi-year contract



HOW THE NETS WERE BUILT

FREE AGENTS

2023

- **Trendon Watford** (Signed a contract on Aug. 3, 2023; re-signed on July 9, 2024)
- **Keon Johnson** (Signed to a two-way contract on Nov. 1, 2023; signed a multi-year contract on July 21, 2024)

2024

- **Tyrese Martin** (Signed a contract on Sept. 20, 2024; converted to two-way deal on Oct. 19, 2024; signed a multi-year contract on Feb. 20, 2025)

2025

- **Tosan Evbuomwan** (Signed a two-way contract on Jan. 1, 2025)
- **Kendall Brown** (Signed a two-way contract on Feb. 25, 2025)
- **Tyson Etienne** (Signed a two-way contract on March 4, 2025)
- **Drew Timme** (Signed a multi-year contract on March 28, 2025)

OBTAINED VIA TRADE

2023

- **Cam Johnson** (From Phoenix, along with Mikal Bridges, four first round draft picks in 2023, 2025, 2027 and 2029, a first round pick swap in 2028, two second round picks in 2028 and 2029 and the draft rights to Juan Pablo Vaulet on Feb. 9, 2023)

2024

- **Ziaire Williams** (From Memphis, along with a second round draft pick in 2030 on July 19, 2024)
- **Reece Beekman** (From Golden State, along with De'Anthony Melton and second round picks in 2026, 2028 and 2029 on Dec. 15, 2024)
- **De'Anthony Melton** (From Golden State, along with De'Anthony Melton and second round picks in 2026, 2028 and 2029 on Dec. 15, 2024)
- **Maxwell Lewis** (From L.A. Lakers, along with D'Angelo Russell and second round picks in 2027, 2030 and 2031 on Dec. 29, 2024)
- **D'Angelo Russell** (From L.A. Lakers, along with Maxwell Lewis and second round picks in 2027, 2030 and 2031 on Dec. 29, 2024)

OBTAINED VIA DRAFT

2019

- **Nic Claxton** (31st overall pick - second round - on June 20, 2019; signed a multi-year contract on July 7, 2019; signed a multi-year contract on July 7, 2022; signed a multi-year contract on July 6, 2024)

2021

- **Cam Thomas** (27th overall pick - first round - on July 29, 2021; signed a multi-year contract on Aug. 5, 2021)
- **Day'Ron Sharpe** (29th overall pick - first round - on July 29, 2021 via PHX; signed a multi-year contract on August 6, 2021)


2023

- **Noah Clowney** (21st overall pick - first round - on June 22, 2023; signed a multi-year contract on July 11, 2023)
- **Dariq Whitehead** (22nd overall pick - first round - on June 22, 2023; signed a multi-year contract on July 10, 2023)
- **Jalen Wilson** (51st overall pick - second round - on June 22, 2023; signed a two-way contract on July 5, 2023; signed a multi-year contract on March 1, 2024)



JORDI FERNÁNDEZ

Head coach



Jordi Fernández was named the head coach of the Brooklyn Nets on April 22, 2024, and he begins his first season at the helm in Brooklyn.

Fernández joins the Nets after spending the last two seasons (2022-24) as associate head coach of the Sacramento Kings. In 2022-23, he helped lead the Kings to the 2023 Pacific Division title and the No. 3 seed in the Western Conference in Sacramento's first postseason appearance since the 2005-06 season. The Badalona, Spain, native also currently serves as the head coach of Canada's Senior Men's National Team, a position he has held since June 2023. Last summer, he led Canada to a bronze medal at the 2023 FIBA Basketball World Cup, representing Canada's first-ever medal in the event. Under Fernández's direction, Canada registered an overall record of 6-2, including a win over Team USA for third place.

Prior to joining the Kings, Fernández spent six seasons (2016-22) as an assistant coach with the Denver Nuggets. The Nuggets made four consecutive playoff appearances (2019-22) during Fernández's time in Denver, including a trip to the Western Conference Finals in 2020. He previously served two seasons (2014-16) as head coach of the Canton Charge in the NBA G League after spending four seasons (2009-13) as a player development coach with the Cleveland Cavaliers and one season (2013-14) as Canton's lead assistant coach. While at the helm in Canton, Fernández led the Charge to a 62-38 regular season record and consecutive appearances in the NBA G League Eastern Conference Finals.

Fernández has also held a number of other coaching roles on the global stage, including serving as the lead assistant for the Nigerian National Team at the 2020 Olympics and the Spanish National Team at both EuroBasket 2017 and the 2013 FIBA U19 World Championships in Prague. He has also spent time coaching for Club Basquet L'Hospitalet in Spain and as a player development coach with Impact Basketball in Las Vegas.

ASSISTANT COACHES



**STEVE
HETZEL**



**JUWAN
HOWARD**



**JAY
HERNANDEZ**



**DUTCH
GAITLEY**



**DEIVIDAS
DULKYS**



**RYAN
FOREHAN-KELLY**



**CONNOR
GRIFFIN**



**COREY
VINSON**



**TRAVIS
BADER**



#4 Reece Beekman

Guard • 6-1 • 198 • 23 • Virginia/USA

Rookie

⑩ Joined the Nets via trade from Golden State on Dec. 15, 2024

⑩ Appeared in nine Tip-Off Tournament games (seven starts) with the Santa Cruz Warriors, recording averages of 18.7 ppg, 5.2 rpg, 7.3 apg (ninth in the NBA G League) and 2.8 spg (third in the NBA G League) in 31.5 mpg

⑩ Played four collegiate seasons (2020-24) at the University of Virginia, where he earned back-to-back ACC Defensive Player of the Year honors as a junior and senior

⑩ Went undrafted in the 2024 NBA Draft before signing a two-way deal with Golden State on July 3, 2024

SEASON	GP	GS	PPG	RPG	APG	SPG	BPG	MPG	FG%	3FG%	FT%
2024-25	36	4	2.6	1.1	1.8	0.92	0.06	13.0	.327	.175	.762

RECENT GAMES

OPPONENT	W/L	MIN	FG-A	3P-A	FT-A	OR	DR	TR	A	PF	ST	TO	BS	PTS
4/13 vs. NYK	L													
4/11 at MIN	L	31:59	4-7	1-2	2-2	1	1	2	3	4	3	0	0	11
4/10 vs. ATL	L	12:49	0-3	0-2	0-0	1	0	1	4	2	1	1	0	0
4/8 vs. NOP	W	31:02	0-3	0-0	0-0	2	2	4	10	3	3	1	0	0
4/6 vs. TOR	L	35:39	6-13	0-4	2-2	0	4	4	5	3	3	2	0	14

	2024-25 HIGHS	CAREER HIGHS
PTS	14 BKN vs. TOR 4/6/25	14 BKN vs. TOR 4/6/25
FGM	6 BKN vs. TOR 4/6/25	6 BKN vs. TOR 4/6/25
FGA	13 BKN vs. TOR 4/6/25	13 BKN vs. TOR 4/6/25
3FGM	1 7 times (BKN @ MIN, 4/11/25)	1 7 times (BKN @ MIN, 4/11/25)
3FGA	4 2 times (BKN vs. TOR, 4/6/25)	4 2 times (BKN vs. TOR, 4/6/25)
FTM	6 BKN vs. LAC 3/28/25	6 BKN vs. LAC 3/28/25
FTA	6 BKN vs. LAC 3/28/25	6 BKN vs. LAC 3/28/25
OREB	2 3 times (BKN vs. NOP, 4/8/25)	2 3 times (BKN vs. NOP, 4/8/25)
DREB	4 2 times (BKN vs. TOR, 4/6/25)	4 2 times (BKN vs. TOR, 4/6/25)
TREB	4 3 times (BKN vs. NOP, 4/8/25)	4 3 times (BKN vs. NOP, 4/8/25)
ASTS	10 BKN vs. NOP 4/8/25	10 BKN vs. NOP 4/8/25
STLS	3 5 times (BKN @ MIN, 4/11/25)	3 5 times (BKN @ MIN, 4/11/25)
BLKS	1 2 times (BKN vs. DET, 1/8/25)	1 2 times (BKN vs. DET, 1/8/25)
MINS	36 BKN vs. TOR 4/6/25	36 BKN vs. TOR 4/6/25



#33 Nic Claxton

Center • 6-11 • 226 • 25 • Georgia/USA

5 Years Pro

⑩ Re-signed on a multi-year contract with Brooklyn on July 6, 2024

⑩ Played in and started 71 games with the Nets last season, setting a new career high in rebounds per game (9.9) and finishing top ten in the league in field goal percentage (.629 - fifth) blocks (146 - eighth)

⑩ Holds the highest (.705 - 2022-23) and third-highest (.629 - 2023-24) field goal percentage marks in a season in franchise history, and enters the 2024-25 campaign ninth all-time in blocks by a Net (434)

⑩ Spent two seasons (2017-19) at the University of Georgia, earning All-SEC second team accolades as a sophomore

SEASON	GP	GS	PPG	RPG	APG	SPG	BPG	MPG	FG%	3FG%	FT%
2024-25	70	62	10.3	7.4	2.2	0.89	1.43	26.9	.563	.238	.513

RECENT GAMES

OPPONENT	W/L	MIN	FG-A	3P-A	FT-A	OR	DR	TR	A	PF	ST	TO	BS	PTS
4/13 vs. NYK	L	22:16	5-6	0-0	2-3	1	1	2	0	1	0	1	0	12
4/11 at MIN	L													
4/10 vs. ATL	L	18:45	3-4	1-1	0-1	1	1	2	1	2	0	0	1	7
4/8 vs. NOP	W	16:42	6-9	1-1	0-0	2	2	4	3	0	3	0	0	13
4/6 vs. TOR	L													

	2024-25 HIGHS	CAREER HIGHS
PTS	22 BKN vs. TOR 3/26/25	27 BKN vs. DET 1/26/23
FGM	10 BKN vs. TOR 3/26/25	11 3 times (BKN @ LAL, 1/19/24)
FGA	14 3 times (BKN vs. TOR, 3/26/25)	16 BKN at LAL 1/19/24
3FGM	2 BKN vs. DAL 3/24/25	2 BKN vs. DAL 3/24/25
3FGA	2 3 times (BKN vs. DAL, 3/24/25)	2 7 times (BKN vs. DAL, 3/24/25)
FTM	6 BKN at MIL 1/2/25	7 2 times (BKN vs. OKC, 1/5/24)
FTA	12 BKN vs. DET 11/3/24	15 BKN at GSW 1/22/23
OREB	7 BKN vs. PHI 2/12/25	9 BKN vs. CHA 11/30/23
DREB	11 BKN at CHI 3/13/25	15 BKN vs. DEN 12/22/23
TREB	14 2 times (BKN @ IND, 3/20/25)	17 BKN vs. NYK 1/23/24
ASTS	10 BKN vs. GSW 3/6/25	10 BKN vs. GSW 3/6/25
STLS	3 4 times (BKN vs. NOP, 4/8/25)	4 3 times (BKN vs. LAL, 3/31/24)
BLKS	6 BKN at CHA 1/29/25	7 BKN vs. GSW 2/5/24
MINS	37 BKN at UTA 1/12/25	43 BKN vs. MIA 1/15/24



#21 Noah Clowney

Forward/Center • 6-9 • 230 • 20 • Alabama/USA

1 Year Pro

⑩ Enters his second season in Brooklyn after being drafted by the franchise with the 21st pick on the 2023 NBA Draft.

⑩ Over the final nine games of the 2023-24 season, averaged 10.1 points, 5.7 rebounds, 1.0 assists and 1.4 blocks over 26.2 minutes per game

⑩ Rejected a Nets' season-best-tying seven shots in the home finale against Toronto (4/10), becoming the 12th teenager in NBA history to block seven or more shots in a game

⑩ Played one season (2022-23) at the University of Alabama, earning All-SEC freshman team honors

SEASON	GP	GS	PPG	RPG	APG	SPG	BPG	MPG	FG%	3FG%	FT%
2024-25	46	20	9.1	3.9	0.9	0.52	0.46	22.7	.358	.333	.838

RECENT GAMES

OPPONENT	W/L	MIN	FG-A	3P-A	FT-A	OR	DR	TR	A	PF	ST	TO	BS	PTS
4/13 vs. NYK	L													
4/11 at MIN	L													
4/10 vs. ATL	L													
4/8 vs. NOP	W													
4/6 vs. TOR	L													

	2024-25 HIGHS	CAREER HIGHS
PTS	29 BKN vs. DET 1/8/25	29 BKN vs. DET 1/8/25
FGM	9 BKN vs. DET 1/8/25	9 BKN vs. DET 1/8/25
FGA	20 BKN vs. DET 1/8/25	20 BKN vs. DET 1/8/25
3FGM	6 BKN at MIL 12/26/24	6 BKN at MIL 12/26/24
3FGA	11 BKN vs. DET 1/8/25	11 BKN vs. DET 1/8/25
FTM	7 BKN at DEN 1/10/25	7 BKN at DEN 1/10/25
FTA	7 2 times (BKN vs. LAL, 3/10/25)	7 3 times (BKN vs. LAL, 3/10/25)
OREB	4 BKN at NOP 11/11/24	5 BKN vs. IND 4/3/24
DREB	8 BKN at TOR 12/19/24	9 BKN vs. SAC 4/7/24
TREB	9 BKN at TOR 12/19/24	10 2 times (BKN vs. SAC, 4/7/24)
ASTS	3 BKN vs. DET 1/8/25	3 BKN vs. DET 1/8/25
STLS	2 5 times (BKN vs. TOR, 3/26/25)	2 6 times (BKN vs. TOR, 3/26/25)
BLKS	2 4 times (BKN vs. NYK, 1/21/25)	7 BKN vs. TOR 4/10/24
MINS	37 BKN vs. DET 1/8/25	41 BKN at PHI 4/14/24



#10 Tyson Etienne

Guard • 6-2 • 200 • 25 • Wichita State/USA

Rookie

⑩ Signed a two-way contract with Brooklyn on March 4, 2025

⑩ Played in and started 25 regular season games this season with Brooklyn's NBA G League affiliate, the Long Island Nets, and held averages of 20.0 ppg (.506 FG %, .475 3FG %, .790 FT %) 3.1 rpg, 3.5 apg and 1.4 spg in 35.5 mpg at the time of signing

⑩ Led the NBA G League in 3FG (84) at the time of signing (and was eighth in 3FG %)

⑩ Spent three seasons (2019-22) at Wichita State University, where he departed tied for third on the Shockers' all-time 3-pointers made leaderboard (200) and earned American Athletic Conference Co-Player of the Year accolades as a sophomore

SEASON	GP	GS	PPG	RPG	APG	SPG	BPG	MPG	FG%	3FG%	FT%
2024-25	7	0	7.9	1.3	1.7	0.43	0.14	21.6	.327	.295	.800

RECENT GAMES

OPPONENT	W/L	MIN	FG-A	3P-A	FT-A	OR	DR	TR	A	PF	ST	TO	BS	PTS
4/13 vs. NYK	L	17:08	1-3	1-3	2-2	0	0	0	1	1	0	0	0	5
4/11 at MIN	L	11:15	1-4	1-4	0-0	1	0	1	0	2	0	2	0	3
4/10 vs. ATL	L	29:58	5-14	4-12	2-2	1	0	1	2	5	1	1	0	16
4/8 vs. NOP	W	25:35	3-9	3-9	2-2	0	1	1	1	3	0	2	0	11
4/6 vs. TOR	L	32:11	2-7	1-6	2-4	1	3	4	2	2	0	3	1	7

	2024-25 HIGHS	CAREER HIGHS
PTS	16 BKN vs. ATL 4/10/25	16 BKN vs. ATL 4/10/25
FGM	5 BKN vs. ATL 4/10/25	5 BKN vs. ATL 4/10/25
FGA	14 BKN vs. ATL 4/10/25	14 BKN vs. ATL 4/10/25
3FGM	4 BKN vs. ATL 4/10/25	4 BKN vs. ATL 4/10/25
3FGA	12 BKN vs. ATL 4/10/25	12 BKN vs. ATL 4/10/25
FTM	2 4 times (BKN vs. NYK, 4/13/25)	2 4 times (BKN vs. NYK, 4/13/25)
FTA	4 BKN vs. TOR 4/6/25	4 BKN vs. TOR 4/6/25
OREB	1 3 times (BKN @ MIN, 4/11/25)	1 3 times (BKN @ MIN, 4/11/25)
DREB	3 BKN vs. TOR 4/6/25	3 BKN vs. TOR 4/6/25
TREB	4 BKN vs. TOR 4/6/25	4 BKN vs. TOR 4/6/25
ASTS	5 BKN vs. MIN 4/3/25	5 BKN vs. MIN 4/3/25
STLS	2 BKN vs. MIN 4/3/25	2 BKN vs. MIN 4/3/25
BLKS	1 BKN vs. TOR 4/6/25	1 BKN vs. TOR 4/6/25
MINS	32 BKN vs. TOR 4/6/25	32 BKN vs. TOR 4/6/25



#12 Tosan Evbuomwan

Forward • 6-7 • 217 • 24 • Princeton/England

1 Year Pro

⑩ Signed a two-way contract with the Nets on Jan. 1, 2025

⑩ Appeared in 16 Tip-Off Tournament games with the San Diego Clippers of the NBA G League this season, averaging averaging 18.4 points on 51.9 percent shooting from the field, 6.9 rebounds and 1.9 assists in 32.6 minutes per game

⑩ Appeared in 17 games last season with the Grizzlies and Pistons as a rookie and averaged 5.9 points and 3.5 rebounds over 21.6 minutes per contest

⑩ Spent four years (2019-23) at Princeton and won 2022 Ivy League Player of the Year

SEASON	GP	GS	PPG	RPG	APG	SPG	BPG	MPG	FG%	3FG%	FT%
2024-25	28	0	9.5	4.3	2.0	0.86	0.36	23.7	.427	.312	.753

RECENT GAMES

OPPONENT	W/L	MIN	FG-A	3P-A	FT-A	OR	DR	TR	A	PF	ST	TO	BS	PTS
4/13 vs. NYK	L	20:26	0-1	0-0	2-2	0	4	4	5	4	1	1	0	2
4/11 at MIN	L	21:51	2-11	0-5	3-6	2	1	3	3	3	3	1	0	7
4/10 vs. ATL	L	27:48	7-15	3-6	1-2	1	5	6	3	3	1	0	1	18
4/8 vs. NOP	W	23:38	3-8	2-3	5-5	0	4	4	2	0	1	3	1	13
4/6 vs. TOR	L	25:09	4-7	1-2	3-3	2	5	7	3	4	1	2	1	12

	2024-25 HIGHS	CAREER HIGHS
PTS	22 BKN at UTA 1/12/25	22 BKN at UTA 1/12/25
FGM	7 3 times (BKN vs. ATL, 4/10/25)	7 3 times (BKN vs. ATL, 4/10/25)
FGA	15 2 times (BKN vs. ATL, 4/10/25)	15 2 times (BKN vs. ATL, 4/10/25)
3FGM	3 2 times (BKN vs. ATL, 4/10/25)	3 2 times (BKN vs. ATL, 4/10/25)
3FGA	6 BKN vs. ATL 4/10/25	6 BKN vs. ATL 4/10/25
FTM	6 BKN at UTA 1/12/25	6 BKN at UTA 1/12/25
FTA	9 BKN at UTA 1/12/25	9 BKN at UTA 1/12/25
OREB	3 3 times (BKN vs. SAC, 1/27/25)	7 MEM at BOS 2/4/24
DREB	7 BKN vs. MIN 4/3/25	7 BKN vs. MIN 4/3/25
TREB	8 2 times (BKN vs. MIN, 4/3/25)	12 MEM at BOS 2/4/24
ASTS	5 BKN vs. NYK 4/13/25	5 BKN vs. NYK 4/13/25
STLS	3 2 times (BKN @ MIN, 4/11/25)	3 2 times (BKN @ MIN, 4/11/25)
BLKS	2 BKN vs. MIA 2/7/25	2 BKN vs. MIA 2/7/25
MINS	30 BKN vs. MIN 4/3/25	35 DET vs. MEM 4/1/24



#2 Cam Johnson

Forward • 6-8 • 225 • 29 • North Carolina/USA

5 Years Pro

⑩ Re-signed on a multi-year contract with Brooklyn last offseason on July 6, 2023, after joining the team via trade on Feb. 9, 2023

⑩ Made a career-high 47 starts last season, shooting .391 (138-of-353) from distance and averaging a career-best 2.4 assists per game

⑩ Drained at least one 3-pointer in his first 55 games with the Nets (2/11/23 - 1/11/24), good for the third-longest streak in team history

⑩ Competed for Team USA at the FIBA Men's World Cup in 2023

SEASON	GP	GS	PPG	RPG	APG	SPG	BPG	MPG	FG%	3FG%	FT%
2024-25	57	57	18.8	4.3	3.4	0.93	0.44	31.6	.475	.390	.893

RECENT GAMES

OPPONENT	W/L	MIN	FG-A	3P-A	FT-A	OR	DR	TR	A	PF	ST	TO	BS	PTS
4/13 vs. NYK	L										Inactive - Injury			
4/11 at MIN	L										Inactive - Injury			
4/10 vs. ATL	L										Inactive - Injury			
4/8 vs. NOP	W										Inactive - Injury			
4/6 vs. TOR	L										Inactive - Injury			

	2024-25 HIGHS	CAREER HIGHS
PTS	37 BKN at PHI 11/22/24	38 PHX vs. NYK 3/4/22
FGM	14 BKN at PHI 11/22/24	14 BKN at PHI 11/22/24
FGA	21 BKN at PHI 11/22/24	21 BKN at PHI 11/22/24
3FGM	9 BKN at PHI 11/22/24	9 2 times (BKN @ PHI, 11/22/24)
3FGA	13 2 times (BKN vs. IND, 12/4/24)	13 3 times (BKN vs. IND, 12/4/24)
FTM	11 BKN at TOR 12/19/24	11 BKN at TOR 12/19/24
FTA	13 BKN vs. CLE 12/16/24	13 BKN vs. CLE 12/16/24
OREB	3 2 times (BKN vs. BOS, 3/15/25)	6 BKN vs. CHA 11/30/23
DREB	10 BKN at TOR 12/19/24	12 PHX vs. DAL 8/2/20
TREB	10 2 times (BKN vs. BOS, 3/15/25)	12 2 times (PHX vs. IND, 8/6/20)
ASTS	8 BKN vs. DAL 3/24/25	8 BKN vs. DAL 3/24/25
STLS	3 5 times (BKN @ CHI, 3/13/25)	4 3 times (BKN vs. ORL, 4/7/23)
BLKS	2 3 times (BKN vs. NYK, 1/21/25)	3 2 times (PHX @ DET, 1/8/21)
MINS	40 BKN vs. DEN 10/29/24	40 PHX vs. DAL 8/2/20



#45 Keon Johnson

Guard • 6-4 • 192 • 23 • Tennessee/USA

3 Years Pro

- ⑩ Signed a multi-year contract with the Nets on July 21, 2024
- ⑩ Joined Brooklyn on a two-way contract on Nov. 1, 2023, after beginning his professional career with the Clippers (2021-22) and the Trail Blazers (2022-23)
- ⑩ Saw action in 26 regular season games last season with the Long Island Nets, averaging 18.2 points, 6.4 rebounds, 3.4 assists and 1.1 steals over 27.7 minutes per contest
- ⑩ Spent one season (2020-21) at the University of Tennessee; set the NBA Draft Combine record for max vertical jump with a leap of 48 inches in 2021

SEASON	GP	GS	PPG	RPG	APG	SPG	BPG	MPG	FG%	3FG%	FT%			
2024-25	79	56	10.6	3.8	2.2	1.04	0.38	24.4	.389	.314	.770			
RECENT GAMES														
OPPONENT	W/L	MIN	FG-A	3P-A	FT-A	OR	DR	TR	A	PF	ST	TO	BS	PTS
4/13 vs. NYK	L	36:44	5-13	1-8	3-4	2	7	9	4	5	1	4	0	14
4/11 at MIN	L	23:53	5-7	2-4	8-8	1	4	5	6	2	1	1	0	20
4/10 vs. ATL	L	17:13	4-9	2-4	0-2	0	3	3	3	4	0	6	0	10
4/8 vs. NOP	W	Inactive - Rest												
4/6 vs. TOR	L	20:26	4-9	2-5	3-4	0	7	7	4	0	0	3	1	13

	2024-25 HIGHS	CAREER HIGHS
PTS	25 2 times (BKN vs. WAS, 2/5/25)	25 2 times (BKN vs. WAS, 2/5/25)
FGM	10 2 times (BKN @ DAL, 3/31/25)	10 2 times (BKN @ DAL, 3/31/25)
FGA	21 BKN at DEN 1/10/25	21 BKN at DEN 1/10/25
3FGM	5 2 times (BKN @ WAS, 3/29/25)	5 2 times (BKN @ WAS, 3/29/25)
3FGA	12 2 times (BKN @ DEN, 1/10/25)	12 2 times (BKN @ DEN, 1/10/25)
FTM	8 BKN at MIN 4/11/25	8 BKN at MIN 4/11/25
FTA	8 BKN at MIN 4/11/25	8 BKN at MIN 4/11/25
OREB	4 2 times (BKN @ DET, 3/1/25)	4 2 times (BKN @ DET, 3/1/25)
DREB	8 BKN at HOU 2/1/25	8 BKN at HOU 2/1/25
TREB	9 3 times (BKN vs. NYK, 4/13/25)	9 3 times (BKN vs. NYK, 4/13/25)
ASTS	8 BKN vs. PHI 1/4/25	8 2 times (BKN vs. PHI, 1/4/25)
STLS	4 2 times (BKN @ WAS, 2/24/25)	4 4 times (BKN @ WAS, 2/24/25)
BLKS	2 3 times (BKN @ CHI, 3/13/25)	2 6 times (BKN @ CHI, 3/13/25)
MINS	37 BKN vs. MIA 1/25/25	42 POR vs. OKC 3/28/22



#27 Maxwell Lewis

Forward • 6-7 • 215 • 22 • Pepperdine/USA

1 Year Pro

- ⑩ Joined the Nets via trade from L.A. Lakers on Dec. 29, 2024
- ⑩ Appeared in 41 games as a reserve over two seasons (2023-24) as a member of the Lakers
- ⑩ Also saw action in 27 games (all starts) with the South Bay Lakers of the NBA G League and averaged 15.0 ppg, 5.1 rpg, 2.0 apg, 1.3 spg and 1.2 bpg over 29.0 mpg
- ⑩ Attended Pepperdine University for two years (2021-23), where he earned All-WCC Second Team honors while leading the Waves in scoring (17.1 ppg)

SEASON	GP	GS	PPG	RPG	APG	SPG	BPG	MPG	FG%	3FG%	FT%			
2024-25	28	1	4.1	2.0	0.7	0.32	0.25	11.7	.417	.380	.700			
RECENT GAMES														
OPPONENT	W/L	MIN	FG-A	3P-A	FT-A	OR	DR	TR	A	PF	ST	TO	BS	PTS
4/13 vs. NYK	L	DNP - Coaches Decision												
4/11 at MIN	L	7:23	0-0	0-0	0-0	0	1	1	0	1	0	0	0	0
4/10 vs. ATL	L	9:02	1-2	1-2	0-0	0	3	3	1	1	0	1	0	3
4/8 vs. NOP	W	28:03	5-13	0-4	2-2	1	4	5	2	4	1	3	1	12
4/6 vs. TOR	L	27:01	6-12	1-4	0-0	2	2	4	1	3	1	1	2	13

	2024-25 HIGHS	CAREER HIGHS
PTS	15 BKN vs. BOS 3/15/25	15 BKN vs. BOS 3/15/25
FGM	6 2 times (BKN vs. TOR, 4/6/25)	6 2 times (BKN vs. TOR, 4/6/25)
FGA	13 BKN vs. NOP 4/8/25	13 BKN vs. NOP 4/8/25
3FGM	3 BKN vs. BOS 3/15/25	3 BKN vs. BOS 3/15/25
3FGA	8 BKN vs. MIN 4/3/25	8 BKN vs. MIN 4/3/25
FTM	2 3 times (BKN vs. NOP, 4/8/25)	2 4 times (BKN vs. NOP, 4/8/25)
FTA	2 5 times (BKN vs. NOP, 4/8/25)	3 LAL vs. GSW 4/9/24
OREB	2 4 times (BKN vs. TOR, 4/6/25)	2 4 times (BKN vs. TOR, 4/6/25)
DREB	4 3 times (BKN vs. NOP, 4/8/25)	4 3 times (BKN vs. NOP, 4/8/25)
TREB	6 BKN vs. MIN 4/3/25	6 BKN vs. MIN 4/3/25
ASTS	2 6 times (BKN vs. NOP, 4/8/25)	2 8 times (BKN vs. NOP, 4/8/25)
STLS	2 BKN vs. ATL 3/16/25	2 2 times (BKN vs. ATL, 3/16/25)
BLKS	2 BKN vs. TOR 4/6/25	2 BKN vs. TOR 4/6/25
MINS	28 BKN vs. NOP 4/8/25	28 BKN vs. NOP 4/8/25



#13 Tyrese Martin

Forward • 6-6 • 215 • 26 • Connecticut/USA

1 Year Pro

- ⑩ Signed a contract with the Nets on Sept. 20, 2024; began the season on a two-way contract and signed a multi-year deal on Feb. 20, 2025
- ⑩ Played with the Nets' 2024 Summer League squad in Las Vegas, appearing in all five games (one start)
- ⑩ Spent last season with the Iowa Wolves of the NBA G League, averaging 17.8 points, 8.0 rebounds, 3.5 assists and 1.0 steals in 35.1 minutes per game
- ⑩ Concluded his collegiate career at Connecticut (2020-22) after two seasons at Rhode Island, earning 2022 All-Big East Tournament team honors as a senior

SEASON	GP	GS	PPG	RPG	APG	SPG	BPG	MPG	FG%	3FG%	FT%			
2024-25	60	11	8.7	3.7	2.0	0.57	0.15	21.9	.406	.351	.793			
RECENT GAMES														
OPPONENT	W/L	MIN	FG-A	3P-A	FT-A	OR	DR	TR	A	PF	ST	TO	BS	PTS
4/13 vs. NYK	L	31:20	8-14	2-6	2-2	2	5	7	1	2	0	6	1	20
4/11 at MIN	L	15:46	2-8	0-4	0-0	0	0	0	2	0	0	2	0	4
4/10 vs. ATL	L	25:27	2-7	1-6	0-0	0	2	2	5	1	2	1	0	5
4/8 vs. NOP	W	DNP - Coaches Decision												
4/6 vs. TOR	L	DNP - Coaches Decision												

	2024-25 HIGHS	CAREER HIGHS
PTS	30 BKN at PHX 11/27/24	30 BKN at PHX 11/27/24
FGM	10 BKN at PHX 11/27/24	10 BKN at PHX 11/27/24
FGA	18 BKN vs. PHI 1/4/25	18 BKN vs. PHI 1/4/25
3FGM	8 BKN at PHX 11/27/24	8 BKN at PHX 11/27/24
3FGA	10 BKN at PHX 11/27/24	10 BKN at PHX 11/27/24
FTM	7 BKN at DET 3/1/25	7 BKN at DET 3/1/25
FTA	7 BKN at DET 3/1/25	7 BKN at DET 3/1/25
OREB	4 BKN vs. POR 2/28/25	4 BKN vs. POR 2/28/25
DREB	8 BKN vs. DET 1/8/25	8 BKN vs. DET 1/8/25
TREB	10 BKN vs. DET 1/8/25	10 BKN vs. DET 1/8/25
ASTS	6 BKN vs. BOS 3/15/25	6 BKN vs. BOS 3/15/25
STLS	3 2 times (BKN vs. POR, 2/28/25)	3 2 times (BKN vs. POR, 2/28/25)
BLKS	1 9 times (BKN vs. NYK, 4/13/25)	1 9 times (BKN vs. NYK, 4/13/25)
MINS	37 BKN at LAC 1/15/25	37 BKN at LAC 1/15/25



#14 De'Anthony Melton

Guard • 6-2 • 201 • 26 • Southern California/USA

6 Years Pro

⑩ Joined the Nets via trade from Golden State on Dec. 15, 2024

⑩ Appeared in six games this season with Golden State and averaged 10.3 ppg, 3.3 rpg, 2.8 apg and 1.2 spg in 20.2 mpg before suffering a season-ending partially torn left ACL on Nov. 12

⑩ In 356 career games (148 starts) with Golden State (2024), Philadelphia (2022-24), Memphis (2019-22) and Phoenix (2018-19), holds career averages of 9.1 ppg, 3.7 rpg, 2.8 apg and 1.4 spg in 22.9 mpg

⑩ Was selected 46th overall in the second round of the 2018 NBA Draft by Houston before being traded to Phoenix

SEASON	GP	GS	PPG	RPG	APG	SPG	BPG	MPG	FG%	3FG%	FT%	2024-25 HIGHS					CAREER HIGHS				
2024-25	6	2	10.3	3.3	2.8	1.17	0.33	20.2	.407	.371	.625	PTS	19 GSW at OKC 11/10/24	33 PHI vs. LAL 12/9/22							
RECENT GAMES												FGM	6 GSW vs. DAL 11/12/24	11 PHI vs. LAL 12/9/22							
												FGA	12 GSW vs. DAL 11/12/24	19 PHI at BOS 12/1/23							
												3FGM	5 GSW at OKC 11/10/24	8 PHI vs. LAL 12/9/22							
												3FGA	8 2 times (GSW @ OKC, 11/10/24)	12 3 times (PHI @ BOS, 12/1/23)							
												FTM	4 GSW at OKC 11/10/24	10 2 times (PHI vs. IND, 11/14/23)							
OPPONENT	W/L	MIN	FG-A	3P-A	FT-A	OR	DR	TR	A	PF	ST	TO	BS	PTS	FTA	6 GSW at OKC 11/10/24	11 2 times (MEM @ DEN, 1/21/22)				
4/13 vs. NYK	L														OREB	2 2 times (GSW @ OKC, 11/10/24)	4 6 times (PHI vs. CLE, 11/21/23)				
4/11 at MIN	L														DREB	8 GSW at OKC 11/10/24	9 2 times (MEM @ UTA, 4/5/22)				
4/10 vs. ATL	L														TREB	10 GSW at OKC 11/10/24	11 MEM at LAC 1/8/22				
4/8 vs. NOP	W														ASTS	4 3 times (GSW vs. DAL, 11/12/24)	10 PHX vs. DEN 1/12/19				
4/6 vs. TOR	L														STLS	3 2 times (GSW @ OKC, 11/10/24)	7 PHI vs. LAL 12/9/22				
												BLKS	1 2 times (GSW vs. LAC, 10/27/24)	3 5 times (PHI vs. BKN, 1/25/23)							
												MINS	27 GSW at OKC 11/10/24	43 PHI vs. LAL 12/9/22							



#1 D'Angelo Russell

Guard • 6-3 • 200 • 29 • Ohio State/USA

9 Years Pro

⑩ Joined the Nets via trade from L.A. Lakers on Dec. 29, 2024

⑩ Appeared in 29 games (10 starts) with the Lakers this season, averaging 12.4 ppg, 2.8 rpg and 4.7 apg in 26.3 mpg

⑩ Spent two previous seasons (2017-19) with the Lakers, over which he averaged 19.0 ppg, 3.9 rpg and 6.3 apg in 28.5 mpg, including an All-Star Game appearance in 2019

⑩ Was selected second overall in the 2015 NBA Draft by the L.A. Lakers, where he spent the first two seasons of his NBA career before joining the Nets for his first tenure with the franchise

SEASON	GP	GS	PPG	RPG	APG	SPG	BPG	MPG	FG%	3FG%	FT%	2024-25 HIGHS				CAREER HIGHS				
2024-25	58	36	12.6	2.8	5.1	0.97	0.40	25.5	.390	.314	.834	PTS	28 2 times (BKN @ CHA, 3/8/25)				52 GSW at MIN 11/8/19			
RECENT GAMES												FGM	10 BKN at CHA 3/8/25				19 GSW at MIN 11/8/19			
												FGA	22 BKN at IND 3/20/25				37 GSW at MIN 11/8/19			
												3FGM	5 2 times (BKN @ LAL, 1/17/25)				9 4 times (LAL vs. MIL, 3/8/24)			
												3FGA	13 BKN at BOS 3/18/25				17 2 times (MIN vs. GSW, 2/1/23)			
												FTM	9 BKN vs. SAC 1/27/25				11 LAL at NOP 4/8/16			
												FTA	10 BKN vs. SAC 1/27/25				13 LAL at NOP 4/8/16			
												OREB	2 BKN at CHA 1/29/25				5 LAL at ATL 12/4/15			
DREB	9 LAL vs. OKC 11/29/24				9 6 times (LAL vs. OKC, 11/29/24)															
TREB	9 LAL vs. OKC 11/29/24				11 BKN at TOR 3/23/18															
ASTS	14 LAL vs. POR 12/8/24				17 LAL at UTA 2/14/24															
STLS	4 BKN at POR 1/14/25				7 MIN vs. LAL 10/28/22															
BLKS	3 BKN vs. NYK 1/21/25				3 5 times (BKN vs. NYK, 1/21/25)															
MINS	34 LAL vs. MIN 10/22/24				50 LAL at MIL 3/26/24															
OPPONENT	W/L	MIN	FG-A	3P-A	FT-A	OR	DR	TR	A	PF	ST	TO	BS	PTS						
4/13 vs. NYK	L																			
4/11 at MIN	L																			
4/10 vs. ATL	L																			
4/8 vs. NOP	W																			
4/6 vs. TOR	L																			



#20 Day'Ron Sharpe

Center • 6-9 • 265 • 23 • North Carolina/USA

3 Years Pro

⑩ Enters his fourth NBA season after being selected 29th overall in the 2021 NBA Draft by the Nets (via Phoenix)

⑩ Played in a career-high 61 games last season, led the team in defensive rating (108.0) and was a team-best +64

⑩ Ranked third in the NBA in rebound percentage (.199) and was third among reserves in total second chance points (156)

⑩ Spent one season at the University of North Carolina, earning ACC All-Freshman team honors while leading the conference in offensive rebounds per game (3.4)

SEASON	GP	GS	PPG	RPG	APG	SPG	BPG	MPG	FG%	3FG%	FT%	2024-25 HIGHS				CAREER HIGHS			
2024-25	50	2	7.9	6.6	1.8	0.82	0.84	18.1	.521	.244	.757	PTS	25 BKN vs. OKC 2/26/25	25 BKN vs. OKC 2/26/25	FGM	8 2 times (BKN vs. OKC, 2/26/25)	10 BKN at CHI 1/12/22		
RECENT GAMES																			
OPPONENT	W/L	MIN	FG-A	3P-A	FT-A	OR	DR	TR	A	PF	ST	TO	BS	PTS	FGA	13 2 times (BKN @ LAC, 1/15/25)	14 2 times (BKN vs. NOP, 1/15/22)		
4/13 vs. NYK	L														3FGM	2 BKN vs. OKC 2/26/25	2 2 times (BKN vs. OKC, 2/26/25)		
4/11 at MIN	L														3FGA	4 2 times (BKN vs. PHI, 1/4/25)	4 2 times (BKN vs. PHI, 1/4/25)		
4/10 vs. ATL	L														FTM	7 BKN vs. OKC 2/26/25	7 BKN vs. OKC 2/26/25		
4/8 vs. NOP	W														FTA	7 2 times (BKN vs. OKC, 2/26/25)	8 BKN vs. BOS 11/4/23		
4/6 vs. TOR	L														OREB	10 BKN vs. BOS 3/15/25	10 BKN vs. BOS 3/15/25		
															DREB	8 2 times (BKN vs. OKC, 2/26/25)	9 3 times (BKN @ DEN, 12/14/23)		
															TREB	16 BKN vs. BOS 3/15/25	17 BKN vs. NOP 3/19/24		
															ASTS	6 BKN at DET 3/1/25	6 BKN at DET 3/1/25		
															STLS	4 2 times (BKN vs. DAL, 3/24/25)	4 2 times (BKN vs. DAL, 3/24/25)		
															BLKS	4 BKN vs. CLE 2/20/25	4 2 times (BKN vs. CLE, 2/20/25)		
															MINS	31 BKN vs. OKC 2/26/25	32 BKN at IND 12/10/22		



#24 Cam Thomas

Guard • 6-3 • 215 • 23 • Louisiana State/USA

3 Years Pro

- ⑩ Enters his fourth NBA season after being selected 27th overall in the 2021 NBA Draft by the Nets
- ⑩ Averaged a career-best and team-leading 22.5 points per game last season and tallied four 40-point performances
- ⑩ Had the largest points per game increase year-over-year (+11.9 points) in the NBA last season and the largest in franchise history
- ⑩ Played one season at Louisiana State University, averaging 23.0 points per game and earned AP Honorable Mention All-American accolades

SEASON	GP	GS	PPG	RPG	APG	SPG	BPG	MPG	FG%	3FG%	FT%
2024-25	25	23	24.0	3.3	3.8	0.60	0.08	31.2	.438	.349	.881

RECENT GAMES

OPPONENT	W/L	MIN	FG-A	3P-A	FT-A	OR	DR	TR	A	PF	ST	TO	BS	PTS
4/13 vs. NYK	L													
4/11 at MIN	L													
4/10 vs. ATL	L													
4/8 vs. NOP	W													
4/6 vs. TOR	L													

	2024-25 HIGHS	CAREER HIGHS
PTS	43 BKN at NYK 11/15/24	47 BKN vs. LAC 2/6/23
FGM	16 BKN at NYK 11/15/24	17 BKN vs. MIL 11/6/23
FGA	27 BKN at ATL 10/23/24	33 BKN vs. MIL 11/6/23
3FGM	7 2 times (BKN @ NYK, 11/15/24)	7 3 times (BKN @ NYK, 11/15/24)
3FGA	13 2 times (BKN @ SAS, 3/4/25)	16 BKN vs. MIL 11/6/23
FTM	10 3 times (BKN @ ORL, 12/29/24)	18 BKN vs. PHX 2/7/23
FTA	11 4 times (BKN @ ORL, 12/29/24)	20 BKN vs. PHX 2/7/23
OREB	3 2 times (BKN @ CHI, 3/13/25)	3 2 times (BKN @ CHI, 3/13/25)
DREB	7 BKN at NOP 11/11/24	8 2 times (BKN vs. DAL, 2/6/24)
TREB	7 2 times (BKN @ MIL, 1/2/25)	8 5 times (BKN vs. CHI, 3/29/24)
ASTS	10 BKN at CHI 3/13/25	10 BKN at CHI 3/13/25
STLS	3 BKN at ATL 10/23/24	3 3 times (BKN @ ATL, 10/23/24)
BLKS	1 2 times (BKN @ CHI, 3/13/25)	2 2 times (BKN vs. IND, 4/3/24)
MINS	39 BKN at NYK 11/15/24	45 BKN at WAS 3/27/24



#26 Drew Timme

Forward • 6-10 • 235 • 24 • Gonzaga/USA

Rookie

- ⑩ Signed a multi-year contract with Brooklyn on March 28, 2025
- ⑩ Appeared in 29 regular season games this season with Brooklyn's NBA G League affiliate, the Long Island Nets, averaging 23.9 ppg, 10.3 rpg, 4.1 apg and 1.0 spg in 35.6 mpg
- ⑩ Earned NBA G League player of the Week honors for 3/17 - 3/23/25, when he tallied 50 points on 3/22 at Motor City, becoming just the second player in franchise history to tally a 50-point game.
- ⑩ Went undrafted in the 2023 NBA Draft after four years (2019-23) at Gonzaga, where he was a consensus Second Team All-American as a sophomore and junior and First Team All-America as a senior

SEASON	GP	GS	PPG	RPG	APG	SPG	BPG	MPG	FG%	3FG%	FT%
2024-25	9	2	12.1	7.2	2.2	0.44	0.11	28.2	.441	.257	.625

RECENT GAMES

OPPONENT	W/L	MIN	FG-A	3P-A	FT-A	OR	DR	TR	A	PF	ST	TO	BS	PTS
4/13 vs. NYK	L	30:43	4-11	1-6	2-4	0	8	8	2	2	0	2	0	11
4/11 at MIN	L	39:40	5-21	1-7	0-1	6	4	10	2	4	0	2	0	11
4/10 vs. ATL	L	29:15	4-11	3-6	2-2	1	10	11	6	3	0	2	0	13
4/8 vs. NOP	W	29:28	7-10	1-1	1-3	0	9	9	1	3	0	1	0	16
4/6 vs. TOR	L	26:14	5-12	1-4	2-2	2	5	7	2	1	1	2	0	13

	2024-25 HIGHS	CAREER HIGHS
PTS	19 BKN at WAS 3/29/25	19 BKN at WAS 3/29/25
FGM	9 BKN at WAS 3/29/25	9 BKN at WAS 3/29/25
FGA	21 BKN at MIN 4/11/25	21 BKN at MIN 4/11/25
3FGM	3 BKN vs. ATL 4/10/25	3 BKN vs. ATL 4/10/25
3FGA	7 BKN at MIN 4/11/25	7 BKN at MIN 4/11/25
FTM	2 4 times (BKN vs. NYK, 4/13/25)	2 4 times (BKN vs. NYK, 4/13/25)
FTA	4 BKN vs. NYK 4/13/25	4 BKN vs. NYK 4/13/25
OREB	6 BKN at MIN 4/11/25	6 BKN at MIN 4/11/25
DREB	10 BKN vs. ATL 4/10/25	10 BKN vs. ATL 4/10/25
TREB	11 BKN vs. ATL 4/10/25	11 BKN vs. ATL 4/10/25
ASTS	6 BKN vs. ATL 4/10/25	6 BKN vs. ATL 4/10/25
STLS	3 BKN vs. MIN 4/3/25	3 BKN vs. MIN 4/3/25
BLKS	1 BKN at DAL 3/31/25	1 BKN at DAL 3/31/25
MINS	40 BKN at MIN 4/11/25	40 BKN at MIN 4/11/25



#9 Trendon Watford

Guard/Forward • 6-9 • 242 • 24 • Louisiana State/USA

3 Years Pro

- ⑩ Re-signed with Brooklyn on July 9, 2024
- ⑩ Played in a career-high 63 games last season with the Nets, averaging 12.1 points, 5.7 rebounds and 2.4 assists over 26.6 minutes per game in seven April games
- ⑩ Played his first two NBA seasons (2021-23) with Portland after going undrafted in the 2021 NBA Draft
- ⑩ Was collegiate teammates with Cam Thomas at Louisiana State University, where he spent two seasons (2019-21) and earned All-SEC first team honors as a sophomore

SEASON	GP	GS	PPG	RPG	APG	SPG	BPG	MPG	FG%	3FG%	FT%
2024-25	44	6	10.2	3.6	2.6	0.61	0.27	20.7	.469	.330	.762

RECENT GAMES

OPPONENT	W/L	MIN	FG-A	3P-A	FT-A	OR	DR	TR	A	PF	ST	TO	BS	PTS
4/13 vs. NYK	L	33:23	8-12	1-2	3-5	0	7	7	4	5	2	4	1	20
4/11 at MIN	L	31:57	7-15	1-3	0-0	2	6	8	4	2	0	1	0	15
4/10 vs. ATL	L	20:13	1-6	0-0	6-6	4	1	5	3	1	0	4	0	8
4/8 vs. NOP	W	22:47	7-8	2-3	6-6	0	3	3	5	2	0	3	0	22
4/6 vs. TOR	L	22:13	3-5	0-0	7-10	1	4	5	4	2	0	1	0	13

	2024-25 HIGHS	CAREER HIGHS
PTS	26 BKN at IND 3/22/25	27 POR vs. WAS 3/12/22
FGM	9 BKN at IND 3/22/25	11 POR vs. WAS 3/12/22
FGA	15 BKN at MIN 4/11/25	19 POR at ATL 3/14/22
3FGM	3 BKN vs. CHA 2/10/25	3 BKN vs. CHA 2/10/25
3FGA	8 BKN at CHA 3/8/25	8 BKN at CHA 3/8/25
FTM	7 BKN vs. TOR 4/6/25	9 POR at UTA 3/9/22
FTA	10 2 times (BKN vs. TOR, 4/6/25)	10 2 times (BKN vs. TOR, 4/6/25)
OREB	4 2 times (BKN vs. ATL, 4/10/25)	5 POR vs. HOU 3/26/22
DREB	7 2 times (BKN vs. NYK, 4/13/25)	11 3 times (BKN @ NYK, 4/12/24)
TREB	10 BKN at SAS 3/4/25	14 2 times (POR @ UTA, 12/3/22)
ASTS	6 2 times (BKN @ CLE, 3/11/25)	8 POR vs. BOS 3/17/23
STLS	3 2 times (BKN @ SAS, 3/4/25)	3 7 times (BKN @ SAS, 3/4/25)
BLKS	2 2 times (BKN @ WAS, 3/29/25)	4 POR at ATL 3/14/22
MINS	33 BKN vs. NYK 4/13/25	40 POR vs. NYK 3/14/23



#0 Dariq Whitehead

Guard/Forward • 6-6 • 224 • 20 • Duke/USA

1 Year Pro

- ⑩ Enters his second season in Brooklyn after being selected 22nd overall in the 2023 NBA Draft by the franchise
- ⑩ Made his NBA debut on 11/25 vs Miami, becoming the second-youngest player in franchise history (19 years, 116 days), trailing only Derrick Favors (19 years, 104 days)
- ⑩ Played in 17 games with the Long Island Nets, split between the regular season (four games) and the Showcase Cup (13 games) last season
- ⑩ Spent one collegiate season (2022-23) at Duke University, departing with the fifth-best 3-point field goal percentage (.429) by a Blue Devil freshman all-time

SEASON	GP	GS	PPG	RPG	APG	SPG	BPG	MPG	FG%	3FG%	FT%
2024-25	20	0	5.7	1.5	0.6	0.30	0.05	12.3	.406	.446	.600

RECENT GAMES

OPPONENT	W/L	MIN	FG-A	3P-A	FT-A	OR	DR	TR	A	PF	ST	TO	BS	PTS
4/13 vs. NYK	L	10:02	1-3	1-2	0-0	1	0	1	0	2	0	0	0	3
4/11 at MIN	L	21:03	2-5	2-4	0-0	0	2	2	1	3	0	0	0	6
4/10 vs. ATL	L	9:44	0-2	0-1	0-0	0	2	2	0	1	0	1	0	0
4/8 vs. NOP	W	24:38	5-9	4-7	0-0	0	2	2	2	3	2	1	0	14
4/6 vs. TOR	L	27:34	5-12	3-8	0-0	0	4	4	3	2	0	5	0	13

	2024-25 HIGHS	CAREER HIGHS
PTS	18 BKN at CHI 12/2/24	18 BKN at CHI 12/2/24
FGM	6 BKN at CHI 12/2/24	6 BKN at CHI 12/2/24
FGA	13 BKN vs. MIN 4/3/25	13 BKN vs. MIN 4/3/25
3FGM	6 BKN at CHI 12/2/24	6 BKN at CHI 12/2/24
3FGA	10 BKN at CHI 12/2/24	10 BKN at CHI 12/2/24
FTM	2 BKN vs. MIN 4/3/25	2 BKN vs. MIN 4/3/25
FTA	3 BKN vs. PHX 1/22/25	3 BKN vs. PHX 1/22/25
OREB	1 4 times (BKN vs. NYK, 4/13/25)	1 4 times (BKN vs. NYK, 4/13/25)
DREB	4 BKN vs. TOR 4/6/25	4 2 times (BKN vs. TOR, 4/6/25)
TREB	4 2 times (BKN vs. TOR, 4/6/25)	4 3 times (BKN vs. TOR, 4/6/25)
ASTS	3 BKN vs. TOR 4/6/25	3 2 times (BKN vs. TOR, 4/6/25)
STLS	2 2 times (BKN vs. NOP, 4/8/25)	2 2 times (BKN vs. NOP, 4/8/25)
BLKS	1 BKN at CHI 12/2/24	1 2 times (BKN @ CHI, 12/2/24)
MINS	28 BKN vs. TOR 4/6/25	28 BKN vs. TOR 4/6/25



#8 Ziaire Williams

Forward • 6-9 • 205 • 23 • Stanford/USA

3 Years Pro

- ⑩ Joined Brooklyn via trade on July 19, 2024
- ⑩ Spent the first three seasons (2021-24) with Memphis; averaged career bests in points per game (8.2), rebounds per game (3.5) and assists per game (1.5) last season with the Grizzlies
- ⑩ Also posted career highs in usage percentage (.192) and free-throw percentage (.827) last season
- ⑩ Spent one season at Stanford University, finishing as a top-10 finalist for the Julius Erving Small Forward of the Year award

SEASON	GP	GS	PPG	RPG	APG	SPG	BPG	MPG	FG%	3FG%	FT%
2024-25	63	45	10.0	4.6	1.3	0.98	0.44	24.5	.412	.341	.821

RECENT GAMES

OPPONENT	W/L	MIN	FG-A	3P-A	FT-A	OR	DR	TR	A	PF	ST	TO	BS	PTS
4/13 vs. NYK	L													
4/11 at MIN	L													
4/10 vs. ATL	L	15:28	3-7	1-2	2-3	1	0	1	0	2	2	0	0	9
4/8 vs. NOP	W	16:56	2-5	2-5	3-4	0	4	4	1	2	0	1	2	9
4/6 vs. TOR	L	23:33	4-5	1-2	2-2	0	4	4	1	1	2	4	2	11

	2024-25 HIGHS	CAREER HIGHS
PTS	23 BKN vs. BOS 11/13/24	27 MEM vs. MIL 2/15/24
FGM	8 3 times (BKN @ IND, 3/20/25)	9 3 times (MEM vs. MIL, 2/15/24)
FGA	15 3 times (BKN @ IND, 3/20/25)	19 MEM at OKC 4/9/23
3FGM	6 BKN at IND 3/20/25	6 BKN at IND 3/20/25
3FGA	13 BKN vs. OKC 2/26/25	13 BKN vs. OKC 2/26/25
FTM	8 BKN at UTA 1/12/25	8 BKN at UTA 1/12/25
FTA	8 BKN at UTA 1/12/25	8 2 times (BKN @ UTA, 1/12/25)
OREB	4 BKN at BOS 11/8/24	4 2 times (BKN @ BOS, 11/8/24)
DREB	8 4 times (BKN vs. OKC, 2/26/25)	10 MEM at WAS 10/28/23
TREB	12 BKN at BOS 11/8/24	12 BKN at BOS 11/8/24
ASTS	4 3 times (BKN vs. IND, 1/6/25)	9 MEM at OKC 4/9/23
STLS	4 BKN at MEM 10/30/24	4 BKN at MEM 10/30/24
BLKS	2 6 times (BKN vs. NOP, 4/8/25)	2 9 times (BKN vs. NOP, 4/8/25)
MINS	37 BKN at GSW 11/25/24	37 BKN at GSW 11/25/24



#22 Jalen Wilson

Forward • 6-6 • 230 • 24 • Kansas/USA

1 Year Pro


- ⑩ Begins his second season with Brooklyn after being selected 51st overall in the second round of the 2023 NBA Draft by the franchise
- ⑩ Averaged season-highs in April in points (7.6), rebounds (5.3) and minutes (24.1) per game
- ⑩ Was named Most Valuable Player of the 2024 Las Vegas Summer League after averaging 21.8 points, 4.6 rebounds and 1.0 assists over 29.4 minutes per contest over five games
- ⑩ Played four seasons (2019-23) at the University of Kansas, earning unanimous Big 12 Player of the Year honors as a redshirt junior after helping lead the Jayhawks to the 2022 national title as a redshirt sophomore

SEASON	GP	GS	PPG	RPG	APG	SPG	BPG	MPG	FG%	3FG%	FT%
2024-25	79	22	9.5	3.4	1.8	0.51	0.06	25.7	.397	.337	.818

RECENT GAMES

OPPONENT	W/L	MIN	FG-A	3P-A	FT-A	OR	DR	TR	A	PF	ST	TO	BS	PTS
4/13 vs. NYK	L	37:58	6-11	5-8	1-3	0	4	4	4	2	0	0	0	18
4/11 at MIN	L	35:13	5-12	4-8	0-0	2	7	9	3	3	0	0	1	14
4/10 vs. ATL	L	24:18	6-10	6-10	2-4	0	4	4	3	1	1	0	0	20
4/8 vs. NOP	W	21:11	3-9	2-7	1-2	2	2	4	3	2	1	1	0	9
4/6 vs. TOR	L													


	2024-25 HIGHS	CAREER HIGHS
PTS	20 2 times (BKN vs. ATL, 4/10/25)	21 BKN vs. MIL 12/27/23
FGM	6 5 times (BKN vs. NYK, 4/13/25)	6 5 times (BKN vs. NYK, 4/13/25)
FGA	16 BKN vs. SAC 1/27/25	16 BKN vs. SAC 1/27/25
3FGM	6 BKN vs. ATL 4/10/25	6 BKN vs. ATL 4/10/25
3FGA	10 BKN vs. ATL 4/10/25	10 BKN vs. ATL 4/10/25
FTM	8 BKN at ATL 10/23/24	11 BKN vs. MIL 12/27/23
FTA	8 3 times (BKN vs. LAC, 3/28/25)	11 BKN vs. MIL 12/27/23
OREB	4 4 times (BKN vs. MIA, 2/7/25)	7 BKN vs. MIL 12/27/23
DREB	7 2 times (BKN @ MIN, 4/11/25)	7 3 times (BKN @ MIN, 4/11/25)
TREB	9 2 times (BKN @ MIN, 4/11/25)	10 BKN vs. MIL 12/27/23
ASTS	8 BKN vs. MIA 1/25/25	8 BKN vs. MIA 1/25/25
STLS	2 9 times (BKN vs. LAC, 3/28/25)	2 9 times (BKN vs. LAC, 3/28/25)
BLKS	1 5 times (BKN @ MIN, 4/11/25)	2 BKN at PHI 4/14/24
MINS	41 BKN at GSW 11/25/24	41 BKN at GSW 11/25/24




4
REECE BEEKMAN*
G
VIRGINIA



33
NIC CLAXTON
C
GEORGIA




21
NOAH CLOWNEY
F/C
ALABAMA




10
TYSON ETIENNE*
G
WICHITA STATE




12
TOSAN EVBUOMWAN*
F
PRINCETON




2
CAM JOHNSON
F
NORTH CAROLINA




45
KEON JOHNSON
G
TENNESSEE




27
MAXWELL LEWIS
F
PEPPERDINE




13
TYRESE MARTIN
F
CONNECTICUT




14
DE'ANTHONY MELTON
G
SOUTHERN CALIFORNIA




1
D'ANGELO RUSSELL
G
OHIO STATE



20
DAY'RON SHARPE
C
NORTH CAROLINA




24
CAM THOMAS
G
LOUISIANA STATE




26
DREW TIMME
F
GONZAGA




9
TRENDON WATFORD
G/F
LOUISIANA STATE



0
DARIQ WHITEHEAD
G/F
DUKE



8
ZIAIRE WILLIAMS
F
STANFORD



22
JALEN WILSON
F
KANSAS

*Player under two-way contract

END OF SEASON - TEAM STATS



TEAMS' STATISTICS / INCLUDED GAMES OF SUNDAY, APRIL 13, 2025

TEAM	GAMES	FIELD GOALS			3-PT. F.G.'S			FREE THROWS			REBOUNDS			MISCELLANEOUS					SCORING	
		MADE	ATT.	PCT	MADE	ATT.	PCT	MADE	ATT.	PCT	OFF	DEF	TOT	AST	PF	STL	BLK	TO	PTS	AVG
Cleveland	82	3652	7444	0.491	1303	3401	0.383	1392	1793	0.776	917	2806	3723	2304	1487	670	350	1082	9999	121.9
Memphis	82	3670	7654	0.480	1141	3107	0.367	1499	1908	0.786	1056	2819	3875	2330	1711	726	462	1285	9980	121.7
Denver	82	3724	7360	0.506	984	2619	0.376	1470	1909	0.770	919	2832	3751	2542	1444	656	402	1169	9902	120.8
Oklahoma City	82	3660	7600	0.482	1192	3184	0.374	1369	1672	0.819	871	2801	3672	2202	1631	847	465	961	9881	120.5
Atlanta	82	3556	7528	0.472	1107	3089	0.358	1472	1900	0.775	974	2675	3649	2426	1564	798	419	1273	9691	118.2
Chicago	82	3543	7545	0.470	1266	3447	0.367	1308	1617	0.809	825	2935	3760	2383	1444	621	386	1203	9660	117.8
Indiana	82	3574	7326	0.488	1081	2934	0.368	1395	1768	0.789	752	2678	3430	2398	1533	694	448	1082	9624	117.4
Boston	82	3413	7382	0.462	1457	3955	0.368	1251	1565	0.799	933	2783	3716	2144	1303	589	452	973	9534	116.3
New York	82	3553	7315	0.486	1031	2794	0.369	1357	1696	0.800	890	2607	3497	2254	1407	671	324	1088	9494	115.8
Sacramento	82	3529	7385	0.478	1032	2887	0.358	1400	1738	0.806	901	2723	3624	2169	1548	620	357	1092	9490	115.7
Milwaukee	82	3445	7082	0.486	1161	3003	0.387	1421	1895	0.750	674	2882	3556	2090	1469	601	384	1097	9472	115.5
Detroit	82	3503	7363	0.476	1051	2901	0.362	1414	1826	0.774	931	2739	3670	2165	1695	652	431	1219	9471	115.5
Houston	82	3484	7659	0.455	1038	2938	0.353	1366	1851	0.738	1200	2774	3974	1914	1557	689	411	1139	9372	114.3
Minnesota	82	3364	7182	0.468	1233	3269	0.377	1411	1789	0.789	908	2726	3634	2142	1498	654	406	1186	9372	114.3
Dallas	82	3443	7194	0.479	1020	2801	0.364	1458	1894	0.770	828	2702	3530	2070	1458	636	445	1151	9364	114.2
San Antonio	82	3426	7362	0.465	1158	3246	0.357	1332	1721	0.774	896	2685	3581	2348	1363	674	455	1138	9342	113.9
San Francisco	82	3342	7412	0.451	1264	3475	0.364	1383	1811	0.764	1029	2692	3721	2386	1571	771	391	1152	9331	113.8
Phoenix	82	3381	7075	0.478	1176	3112	0.378	1379	1702	0.810	783	2701	3484	2277	1471	593	392	1153	9317	113.6
Los Angeles	82	3356	7007	0.479	1092	2981	0.366	1494	1902	0.786	792	2687	3479	2131	1415	633	367	1145	9298	113.4
Los Angeles	82	3409	7075	0.482	1022	2738	0.373	1416	1776	0.797	841	2750	3591	2064	1503	773	370	1220	9256	112.9
Utah	82	3305	7272	0.455	1144	3267	0.350	1421	1836	0.774	983	2741	3724	2093	1549	555	360	1412	9175	111.9
Portland	82	3325	7396	0.450	1057	3095	0.342	1386	1820	0.762	1095	2576	3671	1952	1558	678	433	1309	9093	110.9
Toronto	82	3414	7462	0.458	969	2786	0.348	1294	1729	0.748	1034	2666	3700	2340	1738	664	348	1257	9091	110.9
Miami	82	3318	7138	0.465	1124	3060	0.367	1309	1654	0.791	798	2760	3558	2166	1275	668	314	1114	9069	110.6
New Orleans	82	3332	7368	0.452	986	2839	0.347	1356	1799	0.754	993	2583	3576	2119	1499	701	429	1201	9006	109.8
Philadelphia	82	3254	7168	0.454	1041	3050	0.341	1439	1844	0.780	852	2411	3263	1901	1556	752	366	1117	8988	109.6
Washington	82	3233	7371	0.439	1075	3210	0.335	1315	1690	0.778	867	2716	3583	2058	1618	623	420	1276	8856	108.0
Orlando	82	3130	7034	0.445	921	2892	0.319	1464	1890	0.775	914	2517	3431	1887	1648	729	488	1165	8645	105.4
Brooklyn	82	3086	7060	0.437	1113	3232	0.344	1334	1696	0.787	894	2493	3387	2063	1698	639	352	1244	8619	105.1
Charlotte	82	3142	7308	0.430	1065	3143	0.339	1269	1621	0.783	1003	2703	3706	1994	1535	607	368	1271	8618	105.1

OPPONENTS' STATISTICS / INCLUDED GAMES OF SUNDAY, APRIL 13, 2025

TEAM	FIELD GOALS			3-PT. F.G.'S			FREE THROWS			REBOUNDS			MISCELLANEOUS					SCORING		
	MADE	ATT.	PCT	MADE	ATT.	PCT	MADE	ATT.	PCT	OFF	DEF	TOT	AST	PF	STL	BLK	TO	PTS	AVG	DIFF
Orlando	3125	6680	0.468	938	2571	0.365	1467	1916	0.766	751	2703	3454	1870	1666	635	361	1329	8655	105.5	-0.1
Boston	3302	7331	0.450	1055	3041	0.347	1128	1451	0.777	878	2704	3582	1968	1438	567	295	1048	8787	107.2	+9.1
Oklahoma City	3109	7130	0.436	1104	3225	0.342	1504	1942	0.775	952	2727	3679	2018	1485	549	392	1396	8826	107.6	+12.9
Los Angeles	3240	7032	0.461	1064	3038	0.350	1330	1723	0.772	798	2605	3403	2105	1458	723	352	1233	8874	108.2	+4.7
Minnesota	3319	7213	0.460	1040	2949	0.353	1284	1674	0.767	906	2611	3517	2032	1571	687	368	1205	8962	109.3	+5.0
Houston	3322	7244	0.459	1010	2833	0.357	1348	1776	0.759	867	2589	3456	1926	1577	651	467	1175	9002	109.8	+4.5
Miami	3383	7262	0.466	1118	3109	0.360	1139	1468	0.776	880	2783	3663	2176	1390	618	382	1133	9023	110.0	+0.6
San Francisco	3316	7126	0.465	1080	2976	0.363	1348	1752	0.769	869	2744	3613	2120	1523	621	441	1291	9060	110.5	+3.3
New York	3411	7192	0.474	1072	2924	0.367	1264	1603	0.789	893	2538	3431	2069	1554	575	406	1189	9158	111.7	+4.1
Los Angeles	3392	7319	0.464	1112	3124	0.356	1302	1680	0.775	919	2609	3528	2236	1576	673	344	1121	9198	112.2	+1.2
Brooklyn	3317	6909	0.480	1059	2928	0.362	1509	1936	0.779	829	2754	3583	2219	1550	660	457	1228	9202	112.2	-7.1
Cleveland	3382	7454	0.454	1104	3075	0.359	1349	1732	0.779	947	2624	3571	2101	1553	641	361	1189	9217	112.4	+9.5
Milwaukee	3414	7473	0.457	1140	3232	0.353	1301	1661	0.783	900	2812	3712	2166	1552	602	315	1055	9269	113.0	+2.5
Detroit	3326	7210	0.461	1119	3054	0.366	1544	1989	0.776	863	2618	3481	2035	1551	728	413	1235	9315	113.6	+1.9
Portland	3410	7238	0.471	1042	2884	0.361	1475	1846	0.799	978	2650	3628	2147	1582	781	453	1271	9337	113.9	-3.0
Charlotte	3409	7293	0.467	1163	3277	0.355	1384	1752	0.790	927	2783	3710	2196	1488	718	435	1089	9365	114.2	-9.1
Indiana	3493	7372	0.474	1058	2978	0.355	1397	1807	0.773	918	2775	3693	2131	1541	588	366	1230	9441	115.1	+2.2
Toronto	3377	7242	0.466	1079	3093	0.349	1610	2070	0.778	940	2750	3690	2124	1484	752	484	1238	9443	115.2	-4.3
Sacramento	3409	7196	0.474	1193	3131	0.381	1440	1838	0.784	819	2653	3472	2212	1515	649	350	1140	9451	115.3	+0.5
Dallas	3531	7521	0.470	1054	2905	0.363	1346	1728	0.779	996	2719	3715	2220	1532	664	375	1086	9462	115.4	-1.2
Philadelphia	3475	7118	0.488	1167	3084	0.378	1382	1741	0.794	946	2787	3733	2317	1530	610	420	1311	9499	115.8	-6.2
Phoenix	3493	7386	0.473	1163	3145	0.370	1414	1790	0.790	945	2678	3623	2235	1509	696	329	1001	9563	116.6	-3.0
San Antonio	3595	7587	0.474	1177	3226	0.365	1201	1520	0.790	992	2794	3786	2296	1428	664	356	1121	9568	116.7	-2.8
Memphis	3435	7529	0.456	1162	3230	0.360	1550	2013	0.770	945	2625	3570	2217	1653	710	450	1242	9582	116.9	+4.9
Denver	3554	7629	0.466	1156	3170	0.365	1319	1697	0.777	963	2518	3481	2379	1562	717	420	1062	9583	116.9	+3.9
New Orleans	3585	7419	0.483	1199	3289	0.365	1410	1794	0.786	972	2778	3750	2349	1471	739	428	1148	9779	119.3	-9.4
Atlanta	3562	7398	0.482	1169	3098	0.377	1491	1858	0.803	845	2735	3580	2315	1563	755	403	1315	9784	119.3	-1.1
Chicago	3642	7791	0.468	1118	3250	0.344	1386	1764	0.786	899	2878	3777	2370	1374	663	417	1032	9788	119.4	-1.6
Washington	3583	7611	0.471	1170	3213	0.364	1540	1941	0.793	1059	2949	4008	2334	1490	746	428	1093	9876	120.4	-12.4
Utah	3655	7622	0.480	1219	3403	0.358	1412	1850	0.763	957	2670	3627	2429	1580	802	527	968	9941	121.2	-9.3

END OF SEASON - TEAM STATS



TEAMS' STATISTICS (PER GAME) / INCLUDED GAMES OF SUNDAY, APRIL 13, 2025

TEAM	GAME	FIELD GOALS			3-PT. F.G.'S			FREE THROWS			REBOUNDS			MISCELLANEOUS					
		MADE	ATT.	PCT	MADE	ATT.	PCT	MADE	ATT.	PCT	OFF	DEF	TOT	AST	PF	STL	BLK	TO	PTS
Atlanta	82	43.4	91.8	0.472	13.5	37.7	0.358	18.0	23.2	0.775	11.9	32.6	44.50	29.6	19.1	9.7	5.1	15.5	118.2
Boston	82	41.6	90.0	0.462	17.8	48.2	0.368	15.3	19.1	0.799	11.4	33.9	45.32	26.1	15.9	7.2	5.5	11.9	116.3
Brooklyn	82	37.6	86.1	0.437	13.6	39.4	0.344	16.3	20.7	0.787	10.9	30.4	41.30	25.2	20.7	7.8	4.3	15.2	105.1
Charlotte	82	38.3	89.1	0.430	13.0	38.3	0.339	15.5	19.8	0.783	12.2	33.0	45.20	24.3	18.7	7.4	4.5	15.5	105.1
Chicago	82	43.2	92.0	0.470	15.4	42.0	0.367	16.0	19.7	0.809	10.1	35.8	45.85	29.1	17.6	7.6	4.7	14.7	117.8
Cleveland	82	44.5	90.8	0.491	15.9	41.5	0.383	17.0	21.9	0.776	11.2	34.2	45.40	28.1	18.1	8.2	4.3	13.2	121.9
Dallas	82	42.0	87.7	0.479	12.4	34.2	0.364	17.8	23.1	0.770	10.1	33.0	43.05	25.2	17.8	7.8	5.4	14.0	114.2
Denver	82	45.4	89.8	0.506	12.0	31.9	0.376	17.9	23.3	0.770	11.2	34.5	45.74	31.0	17.6	8.0	4.9	14.3	120.8
Detroit	82	42.7	89.8	0.476	12.8	35.4	0.362	17.2	22.3	0.774	11.4	33.4	44.76	26.4	20.7	8.0	5.3	14.9	115.5
Houston	82	42.5	93.4	0.455	12.7	35.8	0.353	16.7	22.6	0.738	14.6	33.8	48.46	23.3	19.0	8.4	5.0	13.9	114.3
Indiana	82	43.6	89.3	0.488	13.2	35.8	0.368	17.0	21.6	0.789	9.2	32.7	41.83	29.2	18.7	8.5	5.5	13.2	117.4
Los Angeles	82	41.6	86.3	0.482	12.5	33.4	0.373	17.3	21.7	0.797	10.3	33.5	43.79	25.2	18.3	9.4	4.5	14.9	112.9
Los Angeles	82	40.9	85.5	0.479	13.3	36.4	0.366	18.2	23.2	0.785	9.7	32.8	42.43	26.0	17.3	7.7	4.5	14.0	113.4
Memphis	82	44.8	93.3	0.479	13.9	37.9	0.367	18.3	23.3	0.786	12.9	34.4	47.26	28.4	20.9	8.9	5.6	15.7	121.7
Miami	82	40.5	87.0	0.465	13.7	37.3	0.367	16.0	20.2	0.791	9.7	33.7	43.39	26.4	15.5	8.1	3.8	13.6	110.6
Milwaukee	82	42.0	86.4	0.486	14.2	36.6	0.387	17.3	23.1	0.750	8.2	35.1	43.37	25.5	17.9	7.3	4.7	13.4	115.5
Minnesota	82	41.0	87.6	0.468	15.0	39.9	0.377	17.2	21.8	0.789	11.1	33.2	44.32	26.1	18.3	8.0	5.0	14.5	114.3
New Orleans	82	40.6	89.9	0.452	12.0	34.6	0.347	16.5	21.9	0.754	12.1	31.5	43.61	25.8	18.3	8.5	5.2	14.6	109.8
New York	82	43.3	89.2	0.486	12.6	34.1	0.369	16.5	20.7	0.800	10.9	31.8	42.65	27.5	17.2	8.2	4.0	13.3	115.8
Oklahoma City	82	44.6	92.7	0.482	14.5	38.8	0.374	16.7	20.4	0.819	10.6	34.2	44.78	26.9	19.9	10.3	5.7	11.7	120.5
Orlando	82	38.2	85.8	0.445	11.2	35.3	0.318	17.9	23.0	0.775	11.1	30.7	41.84	23.0	20.1	8.9	6.0	14.2	105.4
Philadelphia	82	39.7	87.4	0.454	12.7	37.2	0.341	17.5	22.5	0.780	10.4	29.4	39.79	23.2	19.0	9.2	4.5	13.6	109.6
Phoenix	82	41.2	86.3	0.478	14.3	38.0	0.378	16.8	20.8	0.810	9.5	32.9	42.49	27.8	17.9	7.2	4.8	14.1	113.6
Portland	82	40.5	90.2	0.450	12.9	37.7	0.342	16.9	22.2	0.762	13.4	31.4	44.77	23.8	19.0	8.3	5.3	16.0	110.9
Sacramento	82	43.0	90.1	0.478	12.6	35.2	0.357	17.1	21.2	0.806	11.0	33.2	44.20	26.5	18.9	7.6	4.4	13.3	115.7
San Antonio	82	41.8	89.8	0.465	14.1	39.6	0.357	16.2	21.0	0.774	10.9	32.7	43.67	28.6	16.6	8.2	5.5	13.9	113.9
San Francisco	82	40.8	90.4	0.451	15.4	42.4	0.364	16.9	22.1	0.764	12.5	32.8	45.38	29.1	19.2	9.4	4.8	14.0	113.8
Toronto	82	41.6	91.0	0.458	11.8	34.0	0.348	15.8	21.1	0.748	12.6	32.5	45.12	28.5	21.2	8.1	4.2	15.3	110.9
Utah	82	40.3	88.7	0.454	14.0	39.8	0.350	17.3	22.4	0.774	12.0	33.4	45.41	25.5	18.9	6.8	4.4	17.2	111.9
Washington	82	39.4	89.9	0.439	13.1	39.1	0.335	16.0	20.6	0.778	10.6	33.1	43.70	25.1	19.7	7.6	5.1	15.6	108.0

OPPONENTS' STATISTICS (PER GAME) / INCLUDED GAMES OF SUNDAY, APRIL 13, 2025

		FIELD GOALS			3-PT. F.G.'S			FREE THROWS			REBOUNDS			MISCELLANEOUS					
TEAM	GAME	MADE	ATT.	PCT	MADE	ATT.	PCT	MADE	ATT.	PCT	OFF	DEF	TOT	AST	PF	STL	TO	BLK	PTS
Atlanta	82	43.4	90.2	0.481	14.3	37.8	0.377	18.2	22.7	0.802	10.3	33.4	43.7	28.2	19.1	9.2	16.0	4.9	119.3
Boston	82	40.3	89.4	0.450	12.9	37.1	0.347	13.8	17.7	0.777	10.7	33.0	43.7	24.0	17.5	6.9	12.8	3.6	107.2
Brooklyn	82	40.5	84.3	0.480	12.9	35.7	0.362	18.4	23.6	0.779	10.1	33.6	43.7	27.1	18.9	8.0	15.0	5.6	112.2
Charlotte	82	41.6	88.9	0.467	14.2	40.0	0.355	16.9	21.4	0.790	11.3	33.9	45.2	26.8	18.1	8.8	13.3	5.3	114.2
Chicago	82	44.4	95.0	0.467	13.6	39.6	0.344	16.9	21.5	0.786	11.0	35.1	46.1	28.9	16.8	8.1	12.6	5.1	119.4
Cleveland	82	41.2	90.9	0.454	13.5	37.5	0.359	16.5	21.1	0.779	11.5	32.0	43.5	25.6	18.9	7.8	14.5	4.4	112.4
Dallas	82	43.1	91.7	0.469	12.9	35.4	0.363	16.4	21.1	0.779	12.1	33.2	45.3	27.1	18.7	8.1	13.2	4.6	115.4
Denver	82	43.3	93.0	0.466	14.1	38.7	0.365	16.1	20.7	0.777	11.7	30.7	42.5	29.0	19.0	8.7	13.0	5.1	116.9
Detroit	82	40.6	87.9	0.461	13.6	37.2	0.366	18.8	24.3	0.776	10.5	31.9	42.5	24.8	18.9	8.9	15.1	5.0	113.6
Houston	82	40.5	88.3	0.459	12.3	34.5	0.357	16.4	21.7	0.759	10.6	31.6	42.1	23.5	19.2	7.9	14.3	5.7	109.8
Indiana	82	42.6	89.9	0.474	12.9	36.3	0.355	17.0	22.0	0.773	11.2	33.8	45.0	26.0	18.8	7.2	15.0	4.5	115.1
Los Angeles	82	39.5	85.8	0.461	13.0	37.0	0.350	16.2	21.0	0.772	9.7	31.8	41.5	25.7	17.8	8.8	15.0	4.3	108.2
Los Angeles	82	41.4	89.3	0.463	13.6	38.1	0.356	15.9	20.5	0.775	11.2	31.8	43.0	27.3	19.2	8.2	13.7	4.2	112.2
Memphis	82	41.9	91.8	0.456	14.2	39.4	0.360	18.9	24.5	0.770	11.5	32.0	43.5	27.0	20.2	8.7	15.1	5.5	116.9
Miami	82	41.3	88.6	0.466	13.6	37.9	0.360	13.9	17.9	0.776	10.7	33.9	44.7	26.5	17.0	7.5	13.8	4.7	110.0
Milwaukee	82	41.6	91.1	0.457	13.9	39.4	0.353	15.9	20.3	0.783	11.0	34.3	45.3	26.4	18.9	7.3	12.9	3.8	113.0
Minnesota	82	40.5	88.0	0.460	12.7	36.0	0.353	15.7	20.4	0.767	11.0	31.8	42.9	24.8	19.2	8.4	14.7	4.5	109.3
New Orleans	82	43.7	90.5	0.483	14.6	40.1	0.365	17.2	21.9	0.786	11.9	33.9	45.7	28.6	17.9	9.0	14.0	5.2	119.3
New York	82	41.6	87.7	0.474	13.1	35.7	0.367	15.4	19.5	0.789	10.9	31.0	41.8	25.2	19.0	7.0	14.5	5.0	111.7
Oklahoma City	82	37.9	87.0	0.436	13.5	39.3	0.342	18.3	23.7	0.774	11.6	33.3	44.9	24.6	18.1	6.7	17.0	4.8	107.6
Orlando	82	38.1	81.5	0.468	11.4	31.4	0.365	17.9	23.4	0.766	9.2	33.0	42.1	22.8	20.3	7.7	16.2	4.4	105.5
Philadelphia	82	42.4	86.8	0.488	14.2	37.6	0.378	16.9	21.2	0.794	11.5	34.0	45.5	28.3	18.7	7.4	16.0	5.1	115.8
Phoenix	82	42.6	90.1	0.473	14.2	38.4	0.370	17.2	21.8	0.790	11.5	32.7	44.2	27.3	18.4	8.5	12.2	4.0	116.6
Portland	82	41.6	88.3	0.471	12.7	35.2	0.361	18.0	22.5	0.799	11.9	32.3	44.2	26.2	19.3	9.5	15.5	5.5	113.9
Sacramento	82	41.6	87.8	0.474	14.5	38.2	0.381	17.6	22.4	0.783	10.0	32.4	42.3	27.0	18.5	7.9	13.9	4.3	115.3
San Antonio	82	43.8	92.5	0.474	14.4	39.3	0.365	14.6	18.5	0.790	12.1	34.1	46.2	28.0	17.4	8.1	13.7	4.3	116.7
San Francisco	82	40.4	86.9	0.465	13.2	36.3	0.363	16.4	21.4	0.769	10.6	33.5	44.1	25.9	18.6	7.6	15.7	5.4	110.5
Toronto	82	41.2	88.3	0.466	13.2	37.7	0.349	19.6	25.2	0.778	11.5	33.5	45.0	25.9	18.1	9.2	15.1	5.9	115.2
Utah	82	44.6	93.0	0.480	14.9	41.5	0.358	17.2	22.6	0.763	11.7	32.6	44.2	29.6	19.3	9.8	11.8	6.4	121.2
Washington	82	43.7	92.8	0.471	14.3	39.2	0.364	18.8	23.7	0.793	12.9	36.0	48.9	28.5	18.2	9.1	13.3	5.2	120.4

END OF SEASON - MISC. STATS



DATE	OPPONENT	W/L	NETS										OPPONENTS										
			BENCH PTS	AVG	PITP	AVG 2ND	CHANCE	AVG FB	PTS	AVG	PTS	OFF TO	AVG	BENCH PTS	AVG	PITP	AVG 2ND	CHANCE	AVG FB	PTS	AVG	PTS	OFF TO
10/23	at Atlanta	L	39	39.0	40	40.0	17	17.0	14	14.0	20	20.0	46	46.0	54	54.0	19	19.0	15	15.0	17	17.0	
10/25	at Orlando	L	23	31.0	34	37.0	9	13.0	5	9.5	15	17.5	44	45.0	44	49.0	9	14.0	10	12.5	25	21.0	
10/27	Milwaukee	W	36	32.7	38	37.3	21	15.7	13	10.7	21	18.7	32	40.7	34	44.0	7	11.7	7	10.7	13	18.3	
10/29	Denver	L	48	36.5	54	41.5	12	14.8	9	10.3	3	14.8	39	40.3	56	47.0	16	12.8	14	11.5	11	16.5	
10/30	at Memphis	W	38	36.8	46	42.4	12	14.2	13	10.8	31	18.0	39	40.0	58	49.2	19	14.0	11	11.4	18	16.8	
11/1	Chicago	W	48	38.7	66	46.3	10	13.5	19	12.2	13	17.2	25	37.5	40	47.7	17	14.5	10	11.2	14	16.3	
11/3	Detroit	L	29	37.3	40	45.4	10	13.0	10	11.9	14	16.7	27	36.0	44	47.1	14	14.4	12	11.3	19	16.7	
11/4	Memphis	W	26	35.9	48	45.8	15	13.3	12	11.9	15	16.5	24	34.5	66	49.5	14	14.4	16	11.9	17	16.8	
11/8	at Boston	L	28	35.0	54	46.7	16	13.6	10	11.7	7	15.4	31	34.1	50	49.6	12	14.1	20	12.8	20	17.1	
11/9	at Cleveland	L	13	32.8	30	45.0	11	13.3	7	11.2	18	15.7	33	34.0	56	50.2	8	13.5	16	13.1	26	18.0	
11/11	at New Orleans	W	36	33.1	28	43.5	17	13.6	6	10.7	14	15.5	42	34.7	52	50.4	12	13.4	25	14.2	20	18.2	
11/13	Boston	L	46	34.2	40	43.2	8	13.2	13	10.9	13	15.3	46	35.7	52	50.5	18	13.8	7	13.6	18	18.2	
11/15	at New York	L	29	33.8	28	42.0	19	13.6	11	10.9	19	15.6	22	34.6	46	50.2	17	14.0	16	13.8	15	17.9	
11/17	at New York	L	42	34.4	24	40.7	9	13.3	8	10.7	8	15.1	11	32.9	50	50.1	14	14.0	16	13.9	14	17.6	
11/19	Charlotte	W	26	33.8	46	41.1	11	13.1	8	10.5	24	15.7	34	33.0	36	49.2	19	14.3	15	14.0	19	17.7	
11/22	at Philadelphia	L	28	33.4	46	41.4	7	12.8	17	10.9	12	15.4	26	32.6	42	48.8	16	14.4	17	14.2	28	18.4	
11/24	at Sacramento	W	44	34.1	30	40.7	10	12.6	7	10.7	24	15.9	9	31.2	46	48.6	17	14.6	11	14.0	18	18.4	
11/25	at Golden State	W	32	33.9	34	40.3	8	12.3	14	10.9	26	16.5	47	32.1	52	48.8	8	14.2	31	14.9	12	17.8	
11/27	at Phoenix	W	54	35.0	46	40.6	9	12.2	24	11.6	24	16.9	23	31.6	54	49.1	11	14.1	13	14.8	14	18.0	
11/29	Orlando	L	58	36.2	42	40.7	6	11.9	14	11.7	19	17.0	43	32.2	48	49.0	11	13.9	8	14.5	34	18.6	
12/1	Orlando	L	31	35.9	38	40.6	11	11.8	14	11.8	35	17.9	26	31.9	54	49.2	16	14.0	17	14.6	33	19.3	
12/2	at Chicago	L	50	36.5	40	40.5	5	11.5	15	12.0	15	17.7	48	32.6	62	49.8	10	13.8	32	15.4	21	19.4	
12/4	Indiana	W	38	36.6	44	40.7	8	11.3	20	12.3	21	17.9	40	32.9	36	49.2	2	13.3	13	15.3	19	19.3	
12/8	Milwaukee	L	17	35.8	40	40.7	8	11.2	12	12.3	15	17.8	60	34.0	36	48.7	6	13.0	17	15.4	17	19.3	
12/13	at Memphis	L	53	36.5	42	40.7	9	11.1	20	12.6	21	17.9	40	34.3	68	49.4	14	13.0	22	15.6	26	19.5	
12/16	Cleveland	L	46	36.8	36	40.5	11	11.1	16	12.7	22	18.0	56	35.1	38	49.0	24	13.5	21	15.8	34	20.1	
12/19	at Toronto	W	41	37.0	46	40.7	14	11.2	5	12.4	8	17.7	24	34.7	36	48.5	18	13.6	8	15.6	16	19.9	
12/21	Utah	L	33	36.9	58	41.4	18	11.5	16	12.6	11	17.4	30	34.5	50	48.6	22	13.9	15	15.5	23	20.0	
12/23	at Miami	L	32	36.7	40	41.3	12	11.5	19	12.8	20	17.5	41	34.8	32	48.0	8	13.7	12	15.4	23	20.1	
12/26	at Milwaukee	W	29	36.4	40	41.3	13	11.5	12	12.8	32	18.0	31	34.6	42	47.8	19	13.9	9	15.2	25	20.3	
12/27	San Antonio	L	22	36.0	38	41.2	16	11.7	13	12.8	10	17.7	41	34.8	36	47.4	9	13.7	19	15.3	20	20.3	
12/29	at Orlando	L	53	36.5	32	40.9	18	11.9	8	12.6	20	17.8	36	34.9	46	47.4	21	14.0	6	15.0	12	20.0	
1/1	at Toronto	L	49	36.9	62	41.5	8	11.8	21	12.9	16	17.8	28	34.7	60	47.8	8	13.8	33	15.6	22	20.1	
1/2	at Milwaukee	W	38	36.9	44	41.6	10	11.7	16	13.0	27	18.0	39	34.8	46	47.7	18	13.9	22	15.8	8	19.7	
1/4	Philadelphia	L	34	36.8	40	41.5	9	11.6	12	12.9	25	18.2	40	34.9	44	47.6	11	13.8	13	15.7	32	20.1	
1/6	Indiana	L	44	37.0	54	41.9	33	12.2	20	13.1	16	18.2	33	34.9	48	47.6	8	13.7	14	15.6	23	20.2	
1/8	Detroit	L	22	36.6	36	41.7	20	12.4	15	13.2	17	18.1	50	35.3	54	47.8	9	13.5	36	16.2	20	20.2	
1/10	at Denver	L	39	36.7	46	41.8	9	12.3	27	13.6	19	18.2	29	35.1	68	48.3	20	13.7	23	16.4	21	20.2	
1/12	at Utah	L	56	37.2	58	42.3	14	12.4	19	13.7	16	18.1	50	35.5	38	48.1	7	13.5	12	16.3	13	20.0	
1/14	at Portland	W	50	37.5	56	42.6	10	12.3	29	14.1	26	18.3	18	35.1	40	47.9	14	13.6	14	16.2	22	20.1	
1/15	at LA Clippers	L	43	37.6	40	42.5	12	12.3	11	14.0	11	18.1	42	35.2	50	47.9	7	13.4	15	16.2	28	20.2	
1/17	at LA Lakers	L	49	37.9	36	42.4	16	12.4	17	14.1	13	18.0	12	34.7	46	47.9	3	13.1	16	16.2	21	20.3	
1/19	at Oklahoma City	L	50	38.2	46	42.5	12	12.4	16	14.1	12	17.9	53	35.1	56	48.0	15	13.2	19	16.2	24	20.3	
1/21	New York	L	31	38.0	38	42.4	21	12.6	17	14.2	8	17.6	20	34.8	56	48.2	15	13.2	16	16.2	22	20.4	
1/22	Phoenix	L	30	37.8	50	42.5	14	12.6	0	13.9	10	17.5	30	34.7	52	48.3	15	13.3	15	16.2	13	20.2	
1/25	Miami	L	15	37.3	30	42.3	11	12.6	20	14.0	29	17.7	42	34.8	42	48.2	8	13.2	12	16.1	11	20.0	
1/27	Sacramento	L	40	37.4	38	42.2	16	12.7	9	13.9	16	17.7	17	34.4	62	48.5	8	13.0	19	16.2	23	20.1	
1/29	at Charlotte	W	40	37.5	54	42.4	4	12.5	21	14.0	24	17.8	34	34.4	34	48.2	24	13.3	1	15.9	7	19.8	
2/1	at Houston	W	28	37.3	60	42.8	21	12.7	7	13.9	12	17.7	31	34.4	50	48.2	36	13.7	8	15.7	12	19.7	
2/4	Houston	W	38	37.3	52	43.0	10	12.6	21	14.0	25	17.8	37	34.4	40	48.0	21	13.9	5	15.5	15	19.6	
2/5	Washington	L	46	37.5	44	43.0	9	12.5	6	13.9	16	17.8	47	34.7	44	48.0	10	13.8	12	15.4	9	19.4	
2/7	Miami	W	36	37.4	52	43.2	14																



2024-25 REGULAR SEASON GAME-BY-GAME STATS

DATE	GAME	W/L	FG	FGA	PCT	3FG	3FGA	PCT	FT	FTA	PCT	OR	DR	REB	AST	PF	ST	TO	BS	PTS
10/23	Nets	L	40	91	0.440	17	43	0.395	19	25	0.760	12	31	43	21	32	8	19	6	116
17,548	at Hawks		39	80	0.488	9	28	0.321	33	46	0.717	12	33	45	25	20	12	16	9	120
10/25	Nets	L	35	83	0.422	14	37	0.378	17	21	0.810	8	29	37	22	31	7	19	3	101
19,087	at Magic		39	75	0.520	15	30	0.500	23	33	0.697	5	34	39	28	19	10	13	7	116
10/27	Nets	W	39	91	0.429	16	45	0.356	21	23	0.913	12	35	47	23	26	9	12	3	115
17,926	vs. Bucks		33	74	0.446	10	33	0.303	26	31	0.839	7	36	43	20	17	7	18	3	102
10/29	Nets	L	49	96	0.510	20	52	0.385	21	27	0.778	7	34	41	37	32	4	9	6	139
17,926	vs. Nuggets		46	89	0.517	13	27	0.481	39	47	0.830	9	34	43	31	22	3	5	4	144
10/30	Nets	W	41	80	0.513	15	41	0.366	22	25	0.880	8	26	34	27	25	10	19	2	119
14,745	at Grizzlies		38	81	0.469	8	27	0.296	22	29	0.759	12	26	38	27	21	9	22	3	106
11/1	Nets	W	49	94	0.521	11	36	0.306	11	13	0.846	9	37	46	34	20	11	11	6	120
17,977	vs. Bulls		38	88	0.432	17	44	0.386	19	24	0.792	10	34	44	24	15	5	16	3	112
11/3	Nets	L	32	71	0.451	9	31	0.290	19	31	0.613	4	23	27	23	24	9	14	3	92
17,086	vs. Pistons		37	77	0.481	11	36	0.306	21	26	0.808	9	38	47	25	25	4	21	6	106
11/4	Nets	W	40	84	0.476	13	36	0.361	13	18	0.722	12	25	37	28	22	7	14	1	106
18,088	vs. Grizzlies		43	91	0.473	8	30	0.267	10	13	0.769	13	31	44	29	16	5	15	8	104
11/8	Nets	L	41	100	0.410	10	38	0.263	12	15	0.800	12	39	51	24	22	6	13	3	104
19,156	at Celtics		39	90	0.433	14	53	0.264	16	19	0.842	4	35	39	23	15	7	13	9	108
11/9	Nets	L	34	76	0.447	15	43	0.349	17	18	0.944	10	26	36	21	14	4	20	2	100
19,432	at Cavaliers		40	74	0.541	10	28	0.357	15	19	0.789	4	29	33	24	18	12	16	5	105
11/11	Nets	W	36	84	0.429	19	42	0.452	16	19	0.842	14	32	46	24	14	4	17	5	107
16,895	at Pelicans		42	94	0.447	10	30	0.333	11	12	0.917	14	31	45	31	15	13	11	4	105
11/13	Nets	L	40	79	0.506	19	43	0.442	15	18	0.833	3	31	34	26	20	4	13	3	114
18,112	vs. Celtics		50	93	0.538	22	46	0.478	17	24	0.708	12	33	45	35	17	7	8	6	139
11/15	Nets	L	39	89	0.438	19	46	0.413	25	28	0.893	10	27	37	27	22	8	9	2	122
19,812	at Knicks		44	83	0.530	13	38	0.342	23	28	0.821	8	37	45	25	21	7	13	6	124
11/17	Nets	L	32	76	0.421	17	41	0.415	23	30	0.767	7	28	35	31	19	1	9	3	104
19,812	at Knicks		43	88	0.489	13	40	0.325	15	19	0.789	10	37	47	33	23	4	8	5	114
11/19	Nets	W	42	85	0.494	18	41	0.439	14	19	0.737	10	26	36	31	19	8	15	8	116
18,117	vs. Hornets		38	82	0.463	20	37	0.541	19	22	0.864	13	31	44	25	20	6	23	8	115
11/22	Nets	L	39	79	0.494	13	37	0.351	7	7	1.000	7	27	34	28	17	1	19	4	98
19,817	at 76ers		41	92	0.446	16	43	0.372	15	20	0.750	15	25	40	25	16	13	12	9	113
11/24	Nets	W	36	75	0.480	19	39	0.487	17	25	0.680	6	25	31	24	23	7	14	5	108
16,750	at Kings		37	77	0.481	9	25	0.360	20	31	0.645	11	33	44	21	22	6	16	6	103
11/25	Nets	W	41	83	0.494	20	45	0.444	26	30	0.867	7	35	42	23	18	6	12	3	128
18,064	at Warriors		45	93	0.484	19	46	0.413	11	17	0.647	11	32	43	32	21	8	13	5	120
11/27	Nets	W	44	87	0.506	18	42	0.429	21	22	0.955	7	29	36	32	24	8	13	1	127
17,071	at Suns		41	77	0.532	12	31	0.387	23	28	0.821	3	34	37	25	26	7	17	5	117
11/29	Nets	L	38	77	0.494	14	29	0.483	10	14	0.714	5	30	35	22	21	5	20	5	100
18,143	vs. Magic		44	83	0.530	18	35	0.514	17	22	0.773	11	29	40	29	21	13	17	13	123
12/1	Nets	L	30	79	0.380	8	31	0.258	24	31	0.774	8	25	33	19	31	10	17	3	92
16,505	vs. Magic		34	74	0.459	7	28	0.250	25	32	0.781	14	38	52	23	29	10	22	11	100
12/2	Nets	L	38	95	0.400	14	42	0.333	12	15	0.800	10	31	41	24	19	9	13	5	102
19,131	at Bulls		48	92	0.522	16	47	0.340	16	19	0.842	11	43	54	33	16	8	17	5	128
12/4	Nets	W	35	81	0.432	12	36	0.333	17	23	0.739	7	36	43	24	18	12	17	6	99
16,748	vs. Pacers		32	75	0.427	8	33	0.242	18	22	0.818	5	34	39	20	19	6	16	10	90
12/8	Nets	L	41	81	0.506	16	35	0.457	15	16	0.938	7	23	30	24	25	9	13	3	113
17,926	vs. Bucks		39	68	0.574	15	31	0.484	25	32	0.781	3	28	31	26	18	6	16	7	118
12/13	Nets	L	42	92	0.457	20	53	0.377	15	19	0.789	8	33	41	30	20	9	18	7	119
15,983	at Grizzlies		52	99	0.525	17	36	0.472	14	21	0.667	12	37	49	33	19	9	13	4	135
12/16	Nets	L	34	81	0.420	14	34	0.412	19	24	0.792	9	26	35	25	28	11	22	2	101
16,588	vs. Cavaliers		43	81	0.531	19	47	0.404	25	29	0.862	12	30	42	33	19	14	17	6	130
12/19	Nets	W	33	82	0.402	9	39	0.231	26	31	0.839	15	38	53	18	21	3	17	6	101
19,214	at Raptors		34	86	0.395	15	44	0.341	11	14	0.786	10	24	34	26	29	6	12	4	94
12/21	Nets	L	38	94	0.404	7	40	0.175	11	12	0.917	16	34	50	24	17	9	19	3	94
17,926	vs. Jazz		41	86	0.477	14	41	0.341	9	17	0.529	10	35	45	25	16	11	18	8	105
12/23	Nets	L	33	84	0.393	13	34	0.382	16	20	0.800	11	31	42	23	18	9	15	2	95
19,832	at Heat		36	73	0.493	17	41	0.415	21	24	0.875	5	39	44	27	17	6	16	3	110
12/26	Nets	W	39	82	0.476	16	38	0.421	17	22	0.773	9	29	38	25	11	8	21	1	111
17,957	at Bucks		41	83	0.494	15	38	0.395	8	12	0.667	8	31	39	23	18	12	23	3	105
12/27	Nets	L	35	90	0.389	12	41	0.293	5	8	0.625	12	33	45	22	22	8	18	4	87
17,990	vs. Spurs		32	78	0.410	12	28	0.429	20	27	0.741	11	32	43	26	11	10	15	8	96
12/29	Nets	L	32	73	0.438	13	30	0.433	24	28	0.857	9	29	38	22	19	7	17	3	101
19,397	at Magic		37	83	0.446	12	36	0.333	16	25	0.640	16	26	42	30	23	7	13	3	102
1/1	Nets	L	42	87	0.483	11	37	0.297	18	20	0.900	4	28	32	28	17	8	13	2	113
19,104	at Raptors		52	88	0.591	16	32	0.500	10	13	0.769	8	31	39	36	20	8	11	6	130
1/2	Nets	W	38	88	0.432	12	39	0.308	25	28	0.893	14	37	51	26	21	8	14	3	113
17,341	at Bucks		40	90	0.444	11	37	0.297	19	28	0.679	13	33	46	21	21	6	14	6	110
1/4	Nets	L	34	82	0.415	14	41	0.341	12	19	0.632	6	33	39	22	21	6	22	4	94
17,926	vs. 76ers		42	82	0.512	15	40	0.375	24	30	0.800	8	42	50	31	17	11	18	2	123

END OF SEASON - GAME-BY-GAME



DATE	GAME	W/L	FG	FGA	PCT	3FG	3FGA	PCT	FT	FTA	PCT	OR	DR	REB	AST	PF	ST	TO	BS	PTS
1/6	Nets	L	41	98	0.418	10	33	0.303	7	11	0.636	20	31	51	23	19	8	14	3	99
16,088	vs. Pacers		40	79	0.506	12	31	0.387	21	23	0.913	5	30	35	22	17	8	12	5	113
1/8	Nets	L	33	86	0.384	13	39	0.333	19	21	0.905	9	29	38	24	15	10	15	4	98
16,098	vs. Pistons		45	86	0.523	15	37	0.405	8	12	0.667	7	35	42	30	20	9	15	9	113
1/10	Nets	L	38	90	0.422	14	45	0.311	15	19	0.789	10	29	39	26	24	9	17	5	105
19,959	at Nuggets		45	87	0.517	9	24	0.375	25	33	0.758	12	37	49	34	18	12	15	5	124
1/12	Nets	L	39	92	0.424	10	40	0.250	23	35	0.657	15	39	54	26	17	5	11	5	111
18,175	at Jazz		40	90	0.444	17	44	0.386	15	20	0.750	6	35	41	25	30	7	11	6	112
1/14	Nets	W	49	90	0.544	19	41	0.463	15	18	0.833	10	34	44	36	21	11	13	2	132
16,127	at Trail Blazers		39	86	0.453	17	38	0.447	19	24	0.792	13	25	38	20	16	8	17	3	114
1/15	Nets	L	25	83	0.301	5	28	0.179	12	22	0.545	15	24	39	15	16	9	22	2	67
13,091	at Clippers		43	79	0.544	12	32	0.375	28	30	0.933	6	40	46	26	17	13	16	3	126
1/17	Nets	L	37	82	0.451	17	38	0.447	10	13	0.769	12	33	45	28	14	5	17	6	101
18,473	at Lakers		38	82	0.463	12	34	0.353	14	18	0.778	6	28	34	24	12	6	10	7	102
1/19	Nets	L	37	87	0.425	12	43	0.279	15	19	0.789	12	29	41	25	13	5	17	3	101
18,203	at Thunder		48	87	0.552	19	43	0.442	12	13	0.923	8	35	43	37	19	8	12	5	127
1/21	Nets	L	32	86	0.372	12	40	0.300	19	25	0.760	14	33	47	21	18	4	17	9	95
17,926	vs. Knicks		40	87	0.460	8	28	0.286	11	14	0.786	9	33	42	29	20	11	12	3	99
1/22	Nets	L	34	91	0.374	7	36	0.194	9	14	0.643	20	32	52	16	11	8	17	1	84
17,077	vs. Suns		42	88	0.477	14	41	0.341	10	13	0.769	11	37	48	28	12	9	11	1	108
1/25	Nets	L	30	80	0.375	14	40	0.350	23	26	0.885	8	27	35	23	21	11	15	5	97
17,962	vs. Heat		35	79	0.443	13	28	0.464	23	24	0.958	12	39	51	22	23	9	22	6	106
1/27	Nets	L	30	82	0.366	10	36	0.278	26	30	0.867	16	23	39	19	20	9	16	3	96
16,093	vs. Kings		45	82	0.549	9	28	0.321	11	17	0.647	11	33	44	31	24	7	18	4	110
1/29	Nets	W	39	80	0.488	10	32	0.313	16	20	0.800	7	33	40	27	18	11	11	8	104
14,307	at Hornets		28	83	0.337	10	35	0.286	17	25	0.680	18	34	52	18	19	6	17	7	83
2/1	Nets	W	43	87	0.494	10	27	0.370	14	21	0.667	13	33	46	24	16	5	11	8	110
18,055	at Rockets		38	95	0.400	12	39	0.308	10	15	0.667	14	30	44	18	20	6	11	6	98
2/4	Nets	W	38	82	0.463	10	27	0.370	13	17	0.765	10	29	39	26	25	10	14	9	99
16,564	vs. Rockets		34	83	0.410	11	32	0.344	18	27	0.667	16	29	45	23	18	6	18	6	97
2/5	Nets	L	36	83	0.434	13	38	0.342	17	23	0.739	12	25	37	26	20	7	10	3	102
16,035	vs. Wizards		44	81	0.543	20	43	0.465	11	14	0.786	7	33	40	40	21	6	15	3	119
2/7	Nets	W	39	93	0.419	10	37	0.270	14	18	0.778	18	39	57	17	15	8	14	13	102
17,926	vs. Heat		32	90	0.356	12	40	0.300	10	12	0.833	11	28	39	23	19	9	14	5	86
2/10	Nets	W	37	93	0.398	10	42	0.238	13	14	0.929	19	28	47	24	24	10	17	6	97
16,013	vs. Hornets		32	78	0.410	6	31	0.194	19	28	0.679	11	29	40	18	10	7	18	7	89
2/12	Nets	W	40	85	0.471	8	30	0.267	12	15	0.800	16	34	50	23	18	13	18	7	100
16,133	vs. 76ers		35	81	0.432	8	33	0.242	18	22	0.818	9	29	38	25	15	10	15	9	96
2/20	Nets	L	38	95	0.400	10	38	0.263	11	19	0.579	14	31	45	25	23	7	16	10	97
17,926	vs. Cavaliers		40	94	0.426	11	39	0.282	19	27	0.704	17	35	52	19	20	8	17	5	110
2/22	Nets	W	41	81	0.506	7	28	0.250	16	19	0.842	9	30	39	27	19	10	16	8	105
20,431	at 76ers		36	85	0.424	10	39	0.256	21	24	0.875	15	28	43	21	15	8	13	5	103
2/24	Nets	L	33	84	0.393	14	36	0.389	19	24	0.792	16	23	39	25	28	16	18	4	99
13,785	at Wizards		35	70	0.500	13	31	0.419	24	25	0.960	7	30	37	26	26	7	24	8	107
2/26	Nets	L	38	93	0.409	23	61	0.377	22	25	0.880	18	28	46	31	25	7	15	5	121
17,926	vs. Thunder		48	90	0.533	9	30	0.300	24	29	0.828	11	34	45	27	21	10	12	4	129
2/28	Nets	L	36	87	0.414	7	29	0.241	23	27	0.852	21	24	45	20	23	13	21	2	102
18,018	vs. Trail Blazers		45	78	0.577	15	36	0.417	16	27	0.593	9	27	36	31	20	11	22	4	121
3/1	Nets	L	29	95	0.305	6	39	0.154	30	35	0.857	14	24	38	19	24	12	14	8	94
20,062	at Pistons		39	72	0.542	12	28	0.429	25	29	0.862	6	41	47	31	29	5	27	15	115
3/4	Nets	L	39	86	0.453	17	50	0.340	18	21	0.857	11	29	40	29	16	8	13	2	113
16,703	at Spurs		52	95	0.547	18	39	0.462	5	10	0.500	13	33	46	37	15	9	15	4	127
3/6	Nets	L	44	87	0.506	15	33	0.455	16	18	0.889	8	24	32	30	24	7	12	5	119
18,413	vs. Warriors		40	82	0.488	12	32	0.375	29	32	0.906	15	30	45	31	19	3	17	4	121
3/8	Nets	L	38	82	0.463	14	50	0.280	12	15	0.800	8	29	37	20	19	6	13	10	102
18,652	at Hornets		40	98	0.408	11	34	0.324	14	16	0.875	22	28	50	25	13	4	10	2	105
3/10	Nets	W	37	90	0.411	18	45	0.400	19	30	0.633	16	31	47	22	16	10	7	6	111
18,215	vs. Lakers		37	85	0.435	19	40	0.475	15	19	0.789	8	35	43	31	20	4	15	4	108
3/11	Nets	L	39	84	0.464	16	44	0.364	10	14	0.714	8	30	38	31	21	9	15	3	104
19,432	at Cavaliers		39	89	0.438	10	42	0.238	21	25	0.840	12	36	48	23	10	7	15	4	109
3/13	Nets	L	43	96	0.448	11	34	0.324	13	18	0.722	15	35	50	32	26	6	9	7	110
21,647	at Bulls		41	90	0.456	11	37	0.297	23	26	0.885	13	34	47	24	16	8	8	4	116
3/15	Nets	L	42	90	0.467	20	46	0.435	9	13	0.692	18	27	45	34	21	4	9	3	113
18,016	vs. Celtics		44	84	0.524	13	38	0.342	14	19	0.737	13	25	38	29	14	5	8	7	115
3/16	Nets	W	43	90	0.478	17	35	0.486	19	23	0.826	12	28	40	33	18	7	17	5	122
17,926	vs. Hawks		42	90	0.467	11	37	0.297	19	24	0.792	10	28	38	27	17	12	14	11	114
3/18	Nets	L	36	88	0.409	13	45	0.289	11	17	0.647	8	31	39	21	19	9	9	2	96
19,156	at Celtics		35	79	0.443	16	48	0.333	18	22	0.818	6	42	48	24	14	6	13	5	104
3/20	Nets	L	36	101	0.356	14	50	0.280	13	18	0.722	14	33	47	20	24	11	16	4	99
15,008	at Pacers		35	81	0.432	8	31	0.258	27	31	0.871	10	47	57	18	21	10	25	8	105

END OF SEASON - GAME-BY-GAME



DATE	GAME	W/L	FG	FGA	PCT	3FG	3FGA	PCT	FT	FTA	PCT	OR	DR	REB	AST	PF	ST	TO	BS	PTS
3/22	Nets	L	39	90	0.433	15	43	0.349	10	17	0.588	11	37	48	20	20	6	15	1	103
17,274	at Pacers		40	84	0.476	11	35	0.314	17	21	0.810	6	38	44	32	24	5	15	6	108
3/24	Nets	L	40	78	0.513	11	33	0.333	10	14	0.714	9	28	37	30	15	7	19	2	101
16,434	vs. Mavericks		49	87	0.563	10	31	0.323	12	16	0.750	11	30	41	34	15	10	11	1	120
3/26	Nets	L	31	87	0.356	8	41	0.195	16	19	0.842	10	33	43	16	21	6	20	9	86
16,413	vs. Raptors		43	102	0.422	10	33	0.303	20	23	0.870	17	46	63	34	22	5	12	3	116
3/28	Nets	L	33	89	0.371	14	47	0.298	20	26	0.769	10	33	43	27	21	10	15	3	100
17,926	vs. Clippers		44	80	0.550	19	37	0.514	25	28	0.893	2	46	48	29	22	11	13	4	132
3/29	Nets	W	39	88	0.443	18	46	0.391	19	20	0.950	12	37	49	25	23	2	14	4	115
16,316	at Wizards		37	85	0.435	9	34	0.265	29	33	0.879	7	33	40	21	15	5	6	7	112
3/31	Nets	W	39	90	0.433	20	51	0.392	15	20	0.750	7	33	40	32	23	6	8	3	113
19,790	at Mavericks		41	86	0.477	10	30	0.333	17	29	0.586	12	37	49	29	19	4	10	3	109
4/3	Nets	L	38	89	0.427	11	36	0.306	3	4	0.750	8	26	34	30	17	11	12	0	90
17,926	vs. Timberwolves		39	78	0.500	13	42	0.310	14	21	0.667	10	35	45	27	13	6	18	10	105
4/6	Nets	L	39	82	0.476	10	35	0.286	21	27	0.778	8	38	46	25	18	8	24	7	109
17,007	vs. Raptors		47	94	0.500	12	36	0.333	14	22	0.636	13	34	47	30	21	16	19	4	120
4/8	Nets	W	41	83	0.494	17	40	0.425	20	24	0.833	7	33	40	30	22	11	16	4	119
16,407	vs. Pelicans		39	82	0.476	12	33	0.364	24	31	0.774	9	33	42	26	18	10	17	6	114
4/10	Nets	L	36	90	0.400	22	52	0.423	15	22	0.682	10	31	41	31	26	8	19	2	109
17,926	vs. Hawks		48	84	0.571	15	36	0.417	22	33	0.667	7	44	51	36	19	11	15	1	133
4/11	Nets	L	33	90	0.367	12	41	0.293	13	17	0.765	15	26	41	24	24	7	10	1	91
18,978	at Timberwolves		42	77	0.545	11	31	0.355	22	29	0.759	7	41	48	27	15	5	12	5	117
4/13	Nets	L	38	74	0.514	12	35	0.343	17	25	0.680	6	36	42	21	24	4	19	2	105
17,926	vs. Knicks		37	86	0.430	16	42	0.381	23	26	0.885	10	30	40	27	25	10	12	3	113
TOTALS		82	3,086	7,060	0.437	1,113	3,232	0.344	1,334	1,696	0.787	894	2,493	3,387	2,063	1,698	639	1,244	352	8,619
OPPONENTS		82	3,317	6,909	0.480	1,059	2,928	0.362	1,509	1,936	0.779	829	2,754	3,583	2,219	1,550	660	1,228	457	9,202

END OF SEASON - GAME-BY-GAME STAT LEADERS



DATE	OPPONENT	H-R	W-L	SCORE BKN-OPP	HOME RECORD	ROAD RECORD	TOTAL RECORD	NETS HI SCORER	PT	NETS HI REBR	RB	NETS HI ASSISTS	AST	OPPONENT HI SCORER	PT	ATTEND
10/23	at Atlanta	R	L	116-120	0-0	0-1	0-1	C. Thomas	36	D. Finney-Smith	8	B. Simmons	8	T. Young	30	17,548
10/25	at Orlando	R	L	101-116	0-0	0-2	0-2	C. Thomas	24	Z. Williams	7	D. Schröder	6	F. Wagner	29	19,087
10/27	Milwaukee	H	W	115-102	1-0	0-2	1-2	C. Thomas	32	N. Claxton	11	D. Schröder/B. Simmons	6	G. Antetokounmpo	22	17,926
10/29	Denver	H	L	139-144	1-1	0-2	1-3	D. Schröder	28	N. Claxton	12	D. Schröder	14	N. Jokic	29	17,926
10/30	at Memphis	R	W	119-106	1-1	1-2	2-3	D. Schröder	33	K. Johnson/J. Wilson	7	D. Schröder	8	J. Jackson Jr.	30	14,745
11/1	Chicago	H	W	120-112	2-1	1-2	3-3	C. Thomas	32	N. Claxton	9	B. Simmons	11	N. Vučević	28	17,977
11/3	Detroit	H	L	92-106	2-2	1-2	3-4	C. Johnson	26	B. Simmons	6	B. Simmons	6	C. Cunningham	19	17,086
11/4	Memphis	H	W	106-104	3-2	1-2	4-4	C. Johnson/D. Schröder	20	N. Claxton	8	C. Thomas/D. Schröder	6	J. Morant/Z. Edey	25	18,088
11/8	at Boston	R	L	104-108	3-2	1-3	4-5	C. Thomas	31	Z. Williams	12	B. Simmons	8	J. Tatum	33	19,156
11/9	at Cleveland	R	L	100-105	3-2	1-4	4-6	C. Johnson	23	N. Claxton	10	C. Thomas	6	E. Mobley	23	19,432
11/11	at New Orleans	R	W	107-105	3-2	2-4	5-6	C. Thomas	17	Z. Williams/N. Claxton	9	B. Simmons	12	B. Ingram	24	16,895
11/13	Boston	H	L	114-139	3-3	2-4	5-7	Z. Williams	23	Z. Williams	6	S. Milton	8	J. Tatum	36	18,112
11/15	at New York	R	L	122-124	3-3	2-5	5-8	C. Thomas	43	Z. Williams	8	D. Schröder	8	J. Brunson	37	19,812
11/17	at New York	R	L	104-114	3-3	2-6	5-9	C. Johnson	22	J. Wilson	6	B. Simmons	8	K. Towns	26	19,812
11/19	Charlotte	H	W	116-115	4-3	2-6	6-9	C. Johnson	34	B. Simmons	9	D. Schröder	12	B. Miller	29	18,117
11/22	at Philadelphia	R	L	98-113	4-3	2-7	6-10	C. Johnson	37	N. Claxton	8	C. Thomas/D. Schröder	7	J. McCain	30	19,817
11/24	at Sacramento	R	W	108-103	4-3	3-7	7-10	C. Thomas	34	N. Claxton	7	C. Thomas	6	D. Fox	31	16,750
11/25	at Golden State	R	W	128-120	4-3	4-7	8-10	D. Schröder	31	Z. Williams	10	D. Schröder	7	S. Curry	28	18,064
11/27	at Phoenix	R	W	127-117	4-3	5-7	9-10	T. Martin	30	B. Simmons	9	B. Simmons	8	D. Booker	31	17,071
11/29	Orlando	H	L	100-123	4-4	5-7	9-11	S. Milton	22	B. Simmons/N. Claxton	7	B. Simmons	8	F. Wagner	29	18,143
12/1	Orlando	H	L	92-100	4-5	5-7	9-12	C. Johnson	26	N. Claxton	7	D. Schröder	7	F. Wagner	20	16,505
12/2	at Chicago	R	L	102-128	4-5	5-8	9-13	D. Whitehead	18	N. Claxton	8	D. Schröder	10	N. Vučević	21	19,131
12/4	Indiana	H	W	99-90	5-5	5-8	10-13	C. Johnson	26	N. Claxton	8	B. Simmons	9	T. Haliburton	17	16,748
12/8	Milwaukee	H	L	113-118	5-6	5-8	10-14	D. Schröder	34	N. Claxton	10	D. Schröder	11	G. Antetokounmpo	34	17,926
12/13	at Memphis	R	L	119-135	5-6	5-9	10-15	D. Finney-Smith	19	C. Johnson/N. Claxton	7	D. Schröder/B. Simmons	8	J. Morant	28	15,983
12/16	Cleveland	H	L	101-130	5-7	5-9	10-16	C. Johnson	22	D. Sharpe	6	B. Simmons	8	E. Mobley	21	16,588
12/19	at Toronto	R	W	101-94	5-7	6-9	11-16	C. Johnson	33	C. Johnson	10	B. Simmons	7	O. Agbaji	20	19,214
12/21	Utah	H	L	94-105	5-8	6-9	11-17	C. Johnson	18	D. Sharpe	9	B. Simmons	10	L. Markkanen	21	17,926
12/23	at Miami	R	L	95-110	5-8	6-10	11-18	C. Johnson/N. Clowney	19	N. Claxton	10	B. Simmons	9	B. Adebayo	23	19,832
12/26	at Milwaukee	R	W	111-105	5-8	7-10	12-18	C. Johnson	29	N. Claxton	7	B. Simmons	9	K. Middleton	21	17,957
12/27	San Antonio	H	L	87-96	5-9	7-10	12-19	K. Johnson	25	N. Claxton	10	S. Milton	12	V. Wembanyama	19	17,990
12/29	at Orlando	R	L	101-102	5-9	7-11	12-20	C. Thomas	25	B. Simmons	7	B. Simmons	7	T. da Silva	21	19,397
1/1	at Toronto	R	L	113-130	5-9	7-12	12-21	C. Johnson	24	N. Claxton	10	D. Russell	8	S. Barnes	33	19,104
1/2	at Milwaukee	R	W	113-110	5-9	8-12	13-21	C. Johnson	26	N. Claxton	11	D. Russell	12	G. Antetokounmpo	27	17,341
1/4	Philadelphia	H	L	94-123	5-10	8-12	13-22	Z. Williams	19	K. Johnson	8	K. Johnson	8	J. Embiid	28	17,926
1/6	Indiana	H	L	99-113	5-11	8-12	13-23	D. Sharpe	16	D. Sharpe	13	D. Sharpe/K. Johnson	5	T. Haliburton	23	16,088
1/8	Detroit	H	L	98-113	5-12	8-12	13-24	N. Clowney	29	T. Martin	10	R. Beekman	5	M. Beasley	23	16,098
1/10	at Denver	R	L	105-124	5-12	8-13	13-25	K. Johnson	22	N. Claxton	6	B. Simmons	7	N. Jokic	35	19,959
1/12	at Utah	R	L	111-112	5-12	8-14	13-26	T. Evbuomwan	22	N. Claxton	12	B. Simmons	9	I. Collier	23	18,175
1/14	at Portland	R	W	132-114	5-12	9-14	14-26	C. Johnson	24	B. Simmons	9	B. Simmons	11	S. Henderson	39	16,127
1/15	at LA Clippers	R	L	67-126	5-12	9-15	14-27	J. Wilson	16	D. Sharpe	14	T. Martin	4	K. Leonard	23	13,091
1/17	at LA Lakers	R	L	101-102	5-12	9-16	14-28	D. Russell	19	N. Claxton	8	D. Russell	8	A. Reaves	38	18,473
1/19	at Oklahoma City	R	L	101-127	5-12	9-17	14-29	T. Martin/C. Johnson	15	D. Sharpe	7	D. Russell	7	S. Gilgeous-Alexander	27	18,203
1/21	New York	H	L	95-99	5-13	9-17	14-30	D. Russell	23	N. Claxton	12	D. Russell	10	K. Towns	25	17,926
1/22	Phoenix	H	L	84-108	5-14	9-17	14-31	K. Johnson	20	N. Claxton	12	R. Beekman/J. Wilson	3	D. Booker	32	17,077
1/25	Miami	H	L	97-106	5-15	9-17	14-32	D. Russell/K. Johnson	22	J. Wilson	9	J. Wilson	8	T. Herro	25	17,962
1/27	Sacramento	H	L	96-110	5-16	9-17	14-33	D. Russell	19	D. Sharpe	10	J. Wilson	4	D. Fox	30	16,093
1/29	at Charlotte	R	W	104-83	5-16	10-17	15-33	K. Johnson	18	N. Claxton	8	D. Russell	7	M. Bridges	23	14,307
2/1	at Houston	R	W	110-98	5-16	11-17	16-33	Z. Williams	21	K. Johnson	9	K. Johnson	5	J. Green	29	18,055
2/4	Houston	H	W	99-97	6-16	11-17	17-33	K. Johnson	22	Z. Williams	7	D. Russell	5	A. Sengun	24	16,564
2/5	Washington	H	L	102-119	6-17	11-17	17-34	K. Johnson	25	K. Johnson/N. Claxton	6	B. Simmons	6	J. Poole	19	16,035
2/7	Miami	H	W	102-86	7-17	11-17	18-34	C. Johnson	18	N. Claxton	10	T. Watford/Z. Williams/C. Johnson	3	T. Rozier III	20	17,926
2/10	Charlotte	H	W	97-89	8-17	11-17	19-34	N. Claxton	16	D. Sharpe	9	T. Watford/D. Russell	4	M. Diabate	21	16,013
2/12	Philadelphia	H	W	100-96	9-17	11-17	20-34	D. Russell	22	N. Claxton	11	D. Russell	4	Q. Grimes/K. Oubre Jr.	30	16,133
2/20	Cleveland	H	L	97-110	9-18	11-17	20-35	C. Johnson	18	D. Sharpe	10	D. Russell	5	D. Mitchell	26	17,926
2/22	at Philadelphia	R	W	105-103	9-18	12-17	21-35	C. Johnson	23	N. Claxton	9	T. Watford/K. Hayes	6	T. Maxey	31	20,431
2/24	at Washington	R	L	99-107	9-18	12-18	21-36	Z. Williams	19	T. Watford	7	K. Hayes	8	J. Poole	26	13,785
2/26	Oklahoma City	H	L	121-129	9-19	12-18	21-37	D. Sharpe	25	D. Sharpe	15	K. Hayes/C. Johnson	7	S. Gilgeous-Alexander	27	17,926
2/28	Portland	H	L	102-121	9-20	12-18	21-38	K. Hayes/N. Claxton/C. Thomas	16	D. Sharpe	7	K. Hayes/C. Johnson	4	S. Sharpe	25	18,018
3/1	at Detroit	R	L	94-115	9-20	12-19	21-39	T. Martin	23	K. Johnson	8	D. Sharpe	6	T. Harris/M. Beasley/J. Duren	18	20,062
3/4	at San Antonio	R	L	113-127	9-20	12-20	21-40	C. Thomas	24	T. Watford	10	C. Thomas	6	D. Vassell	37	16,703
3/6	Golden State	H	L	119-121	9-21	12-20	21-41	C. Johnson	26	N. Claxton	9	N. Claxton	10	S. Curry	40	18,413
3/8	at Charlotte	R	L	102-105	9-21	12-21	21-42	D. Russell	28	D. Russell/N. Claxton	6	D. Russell	7	M. Bridges	26	18,652
3/10	LA Lakers	H	W	111-108	10-21	12-21	22-42	N. Clowney	19	Z. Williams	9	D. Russell	7	G. Vincent	24	18,215
3/11	at Cleveland	R	L	104-109	10-21	12-22	22-43	C. Thomas	27	K. Johnson/D. Sharpe	7	T. Watford	6	D. Garland	30	19,432
3/13	at Chicago	R	L	110-116	10-21	12-23	22-44	C. Thomas	24	N. Claxton	14	C. Thomas	10	C. White	31	21,647
3/15	Boston	H	L	113-115	10-22	12-23	22-45	C. Johnson	23	D. Sharpe	16	D. Russell	8	K. Porzingis	24	18,016
3/16	Atlanta	H	W	122-114	11-22	12-23	23-45	C. Johnson	28	K. Johnson	8	C. Johnson	7	T. Young	28	17,926
3/18	at Boston	R	L	96-104	11-22	12-24	23-46	D. Russell	18	N. Claxton	9	D. Russell	7	K. Porzingis	25	19,156
3/20	at Indiana	R	L	99-105	11-22	12-25	23-47	D. Russell/Z. Williams	22	N. Claxton	14	D. Russell	6	B. Mathurin	28	15,008
3/22	at Indiana	R	L	103-108	11-22	12-26	23-48	T. Watford	26	N. Claxton	10	T. Martin/C. Johnson	5	P. Siakam	26	17,274
3/24	Dallas	H	L	101-120	11-23	12-26	23-49	N. Claxton	19	D. Sharpe/N. Claxton	7	C. Johnson	8	N. Marshall	22	16,434
3/26	Toronto	H	L	86-116	11-24	12-26	23-50	N. Claxton	22	N. Claxton	11	K. Johnson	5	O. Robinson	23	16,413
3/28	LA Clippers	H	L	100-132	11-25	12-26	23-51	K. Johnson	13	D. Timme	10	C. Johnson	6	K. Leonard	31	17,926
3/29	at Washington	R	W	115-112	11-25	13-26	24-51	T. Martin/J. Wilson	20	C. Johnson	9	C. Johnson	7	C. Jones/A. Johnson	20	16,316
3/31	at Dallas	R	W	113-109	11-25	14-26	25-51	K. Johnson	24	N. Claxton	7	D. Russell	11	D. Gafford	17	19,790
4/3	Minnesota	H	L	90-105	11-26	14-26	25-52	N. Claxton	18	T. Etienne/N. Claxton/T. Watford	8	T. Etienne/N. Claxton/T. Watford	5	A. Edwards	28	17,926
4/6	Toronto	H	L	109-120	11-27	14-26	25-53	R. Beekman	14	D. Timme/K. Johnson/T. Evbuomwan	7	R. Beekman	5	J. Mogbo	17	17,007
4/8	New Orleans	H	W	119-114	12-27	14-26	26-53	T. Watford	22	D. Timme	9	R. Beekman	10	A. Reeves/K. Matkovic	17	16,407
4/10	Atlanta	H	L	109-133	12-28	14-26	26-54	J. Wilson	20	D. Timme	11	D. Timme	6	Z. Risch	38	17,926
4/11	at Minnesota	R	L	91-117	12-28	14-27	26-55	K. Johnson	20	D. Timme	10	K. Johnson	6	R. Gobert	35	18,978
4/13	New York	H	L	105-113	12-29	14-27	26-56	T. Watford/T. Martin	20	K. Johnson	9	T. Evbuomwan	5	L. Shamet	29	17,926