

Buy and Sell based on the Costa Rican Central Bank from 2021 on.

Date

Thursday, April 11, 2024

Buy

₡497.23

Sell

₡504.11

Historical Buy Ranking


Min.

₡495.26

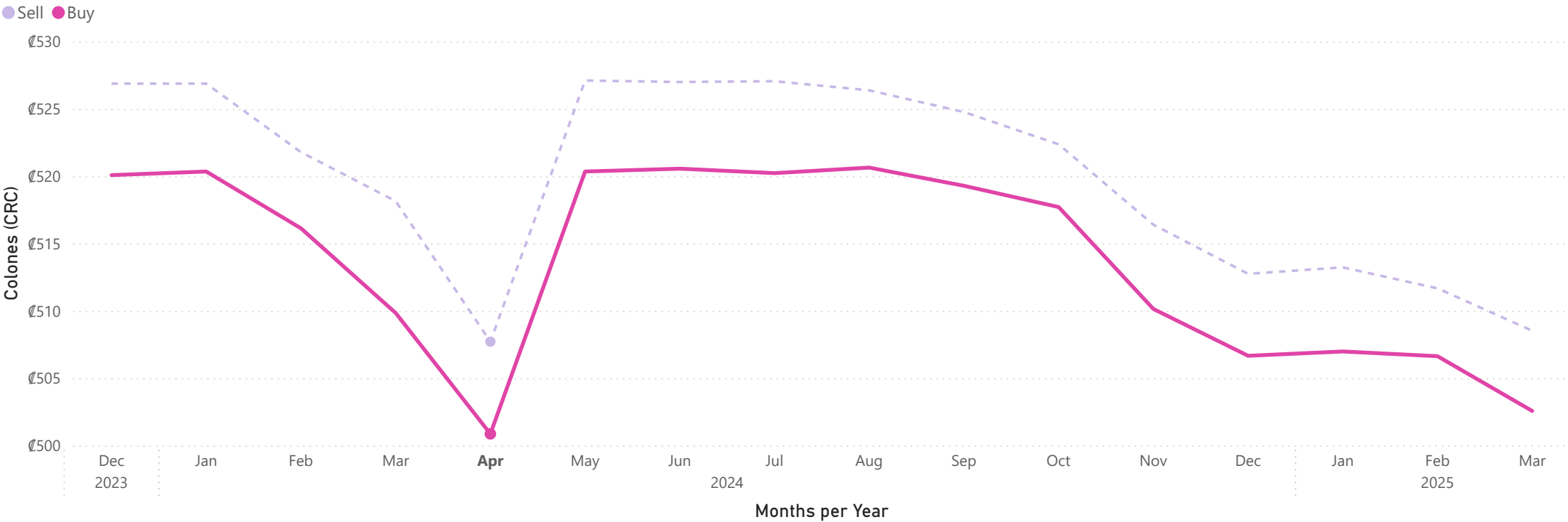
->

Max.

₡520.72



Buy and Sell by Year and Month



Months

January

February

March

Years

2021

2022

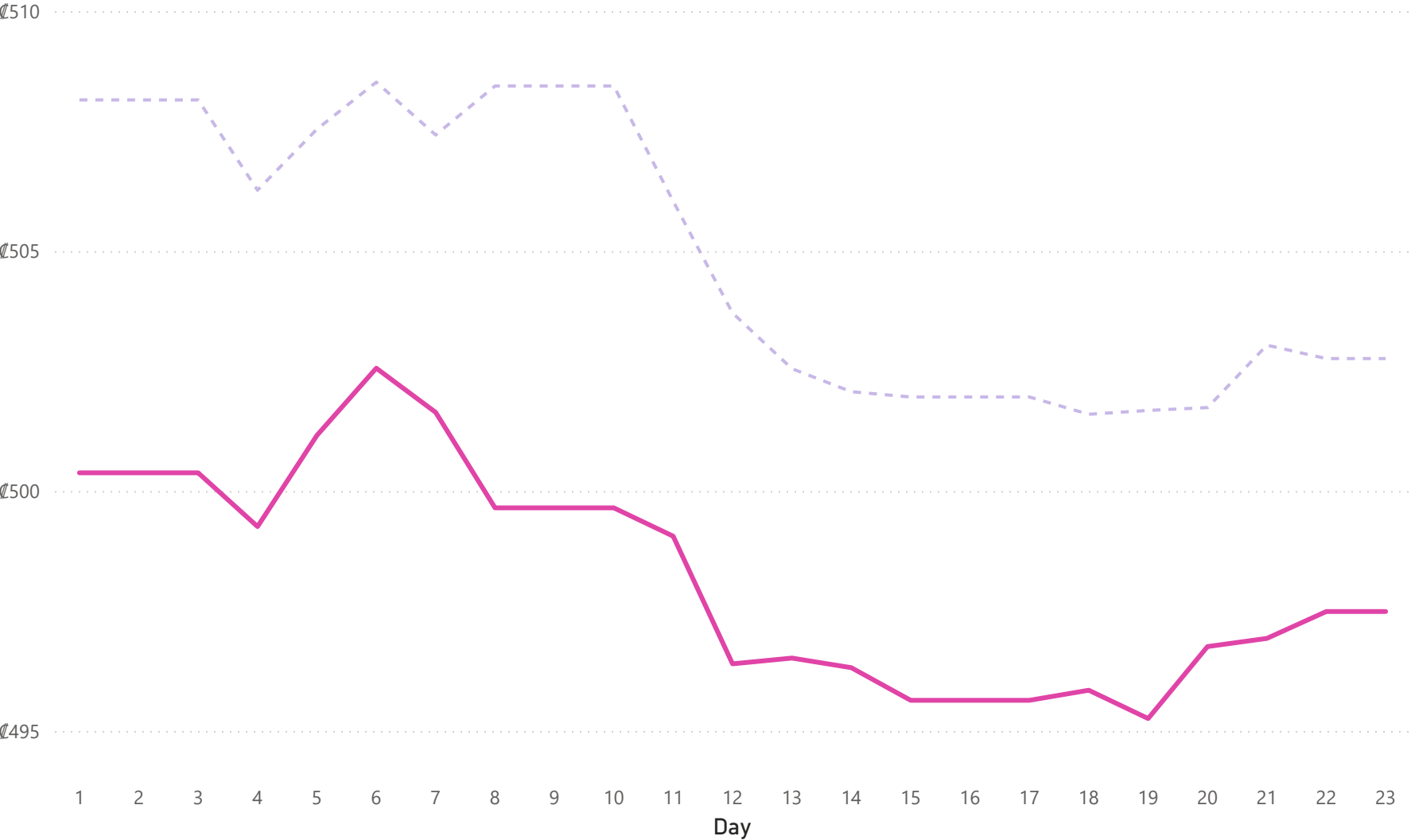
2023

2024

2025

Buy and Sell by Year and Month

Sell Buy



Day of the month

Day	Buy	Sell	Diff
1	Q500.38	Q508.15	Q7.77
2	Q500.38	Q508.15	Q7.77
3	Q500.38	Q508.15	Q7.77
4	Q499.26	Q506.27	Q7.01
5	Q501.16	Q507.54	Q6.38
6	Q502.56	Q508.52	Q5.96
7	Q501.64	Q507.42	Q5.78
8	Q499.65	Q508.44	Q8.79
9	Q499.65	Q508.44	Q8.79
10	Q499.65	Q508.44	Q8.79
11	Q499.06	Q506.04	Q6.98
12	Q496.40	Q503.71	Q7.31
13	Q496.52	Q502.55	Q6.03
14	Q496.32	Q502.07	Q5.75
15	Q495.64	Q501.96	Q6.32
16	Q495.64	Q501.96	Q6.32
17	Q495.64	Q501.96	Q6.32
18	Q495.85	Q501.60	Q5.75
19	Q495.26	Q501.68	Q6.42
20	Q496.76	Q501.74	Q4.98
21	Q496.93	Q503.04	Q6.11
22	Q497.49	Q502.76	Q5.27
23	Q497.49	Q502.76	Q5.27