

# BANK LOAN REPORT | SUMMERY



Summery Dashboard

Overview Dashboard

Details Dashboard

State

All

Grade

All

Purpose

All

Total Loan Applications

38.6K

MTD

4.3K

MoM

6.9%

Total Funded Amount

\$435.8M

MTD

\$54.0M

MoM

13.0%

Total Amount Received

\$473.1M

MTD

\$58.1M

MoM

15.8%

Avg. Interest Rate

12.0%

MTD

\$0.1

MoM

3.5%

Avg. Interest Rate

13.3%

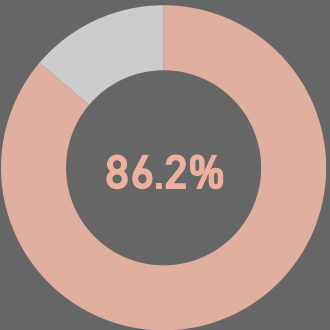
MTD

13.7%

MoM

2.7%

## GOOD LOAN ISSUED



Good Loan Applications

33K

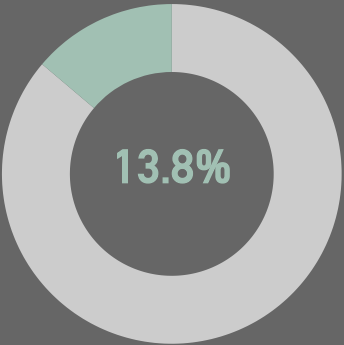
Good Loan Funded Amount

\$370.2M

Good Loan Received Amount

\$435.8M

## BAD LOAN ISSUED



Bad Loan Applications

5K

Bad Loan Funded Amount

\$65.5M

Bad Loan Received Amount

\$37.3M

## LOAN STATUS

Loan Status	Total Loan Applications	Total Funded Amount	Total Amount Received	MTD Funded Amount	MTD Total Amount Received	Avg Interest Rate	Avg DTI
Charged Off	5333	\$65,532,225	\$37,284,763	\$8,732,775	\$5,324,211	13.88%	14.00%
Current	1098	\$18,866,500	\$24,199,914	\$3,946,625	\$4,934,318	15.10%	14.72%
Fully Paid	32145	\$351,358,350	\$411,586,256	\$41,302,025	\$47,815,851	11.64%	13.17%
Grand Total	38576	\$435,757,075	\$473,070,933	\$53,981,425	\$58,074,380	12.05%	13.33%

# BANK LOAN REPORT | OVERVIEW



Summery Dashboard

Overview Dashboard

Details Dashboard

Select Measure

Total Funded Amount

State

All

Grade

All

Good Vs Bad Loans

Multiple selections

Total Loan Applications

33.2K

MTD

3.7K

MoM

5.5%

Total Funded Amount

\$370.2M

MTD

\$45.2M

MoM

12.4%

Total Amount Received

\$435.8M

MTD

\$52.8M

MoM

14.3%

Avg. Interest Rate

11.8%

MTD

\$0.1

MoM

4.0%

Avg. Interest Rate

13.2%

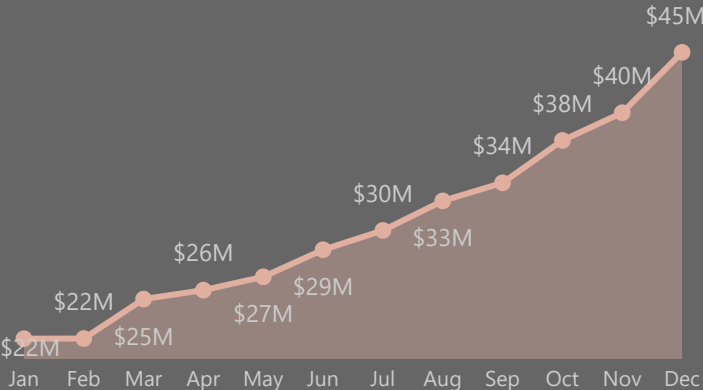
MTD

13.5%

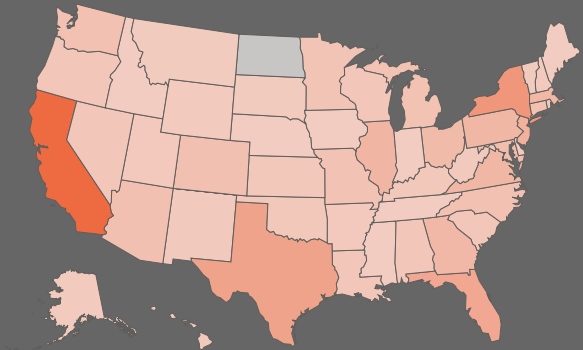
MoM

2.3%

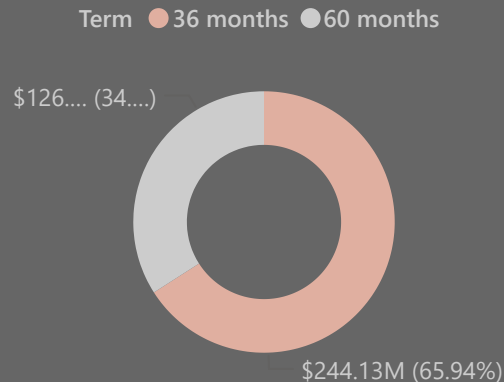
Total Funded Amount by Month\_Name



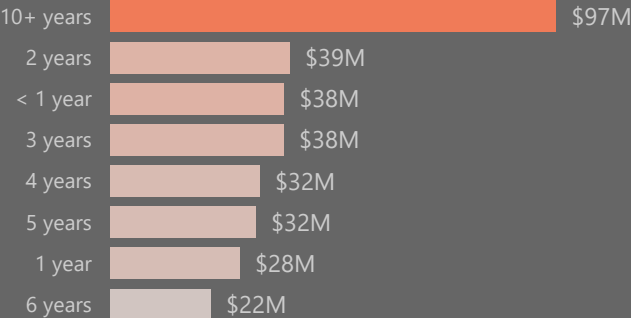
Total Funded Amount by address\_state



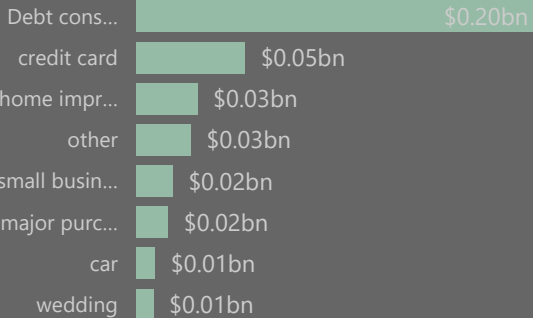
Total Funded Amount by Term



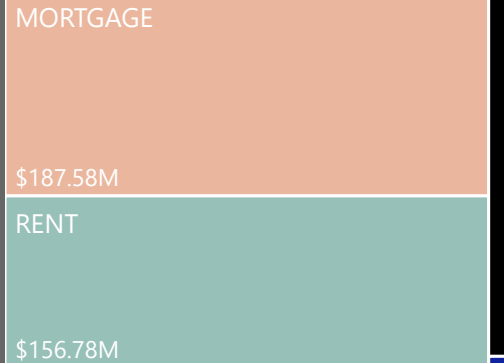
Total Funded Amount by Employee Length



Total Funded Amount by purpose



Total Funded Amount by Home Ownership



# BANK LOAN REPORT | DETAILS



Summery Dashboard

Overview Dashboard

Details Dashboard

State

All

Grade

All

Good Vs Bad Loans

Multiple selections

Total Loan Applications

33.2K

MTD

3.7K

MoM

5.5%

Total Funded Amount

\$370.2M

MTD

\$45.2M

MoM

12.4%

Total Amount Received

\$435.8M

MTD

\$52.8M

MoM

14.3%

Avg. Interest Rate

11.8%

MTD

\$0.1

MoM

4.0%

Avg. Interest Rate

13.2%

MTD

13.5%

MoM

2.3%

ID	Purpose	Home Ownership	Grade	Sub Grade	Issue Date	Total Funded Amount	Sum of Interest Rate	Sum of
59006	credit card	MORTGAGE	C	C5	Thursday, September 09, 2021	\$3,000	0.14	
61390	credit card	MORTGAGE	A	A5	Wednesday, February 10, 2021	\$4,000	0.08	
65640	home improvement	MORTGAGE	C	C2	Saturday, May 08, 2021	\$5,000	0.11	
66749	Debt consolidation	MORTGAGE	C	C4	Wednesday, December 08, 2021	\$10,625	0.13	
66964	Debt consolidation	MORTGAGE	D	D3	Tuesday, June 08, 2021	\$7,500	0.13	
67503	Debt consolidation	MORTGAGE	A	A4	Saturday, October 09, 2021	\$10,000	0.09	
68163	small business	MORTGAGE	A	A3	Wednesday, February 10, 2021	\$3,000	0.07	
68817	major purchase	MORTGAGE	C	C1	Monday, March 08, 2021	\$10,000	0.11	
69001	credit card	MORTGAGE	A	A5	Thursday, September 09, 2021	\$15,000	0.09	
69124	Debt consolidation	MORTGAGE	B	B4	Monday, March 08, 2021	\$18,000	0.10	
69251	other	MORTGAGE	A	A3	Saturday, May 08, 2021	\$6,000	0.08	
76597	other	MORTGAGE	B	B2	Wednesday, July 07, 2021	\$5,000	0.09	
84918	other	MORTGAGE	A	A2	Tuesday, September 07, 2021	\$5,000	0.07	
90376	other	MORTGAGE	A	A2	Wednesday, July 07, 2021	\$5,000	0.07	