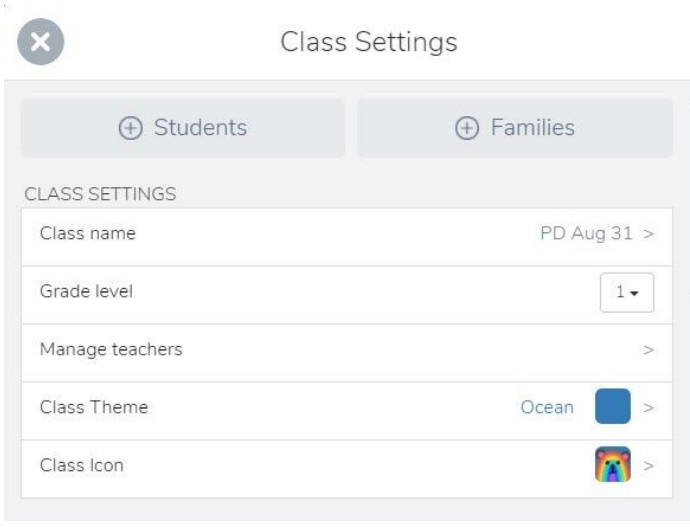
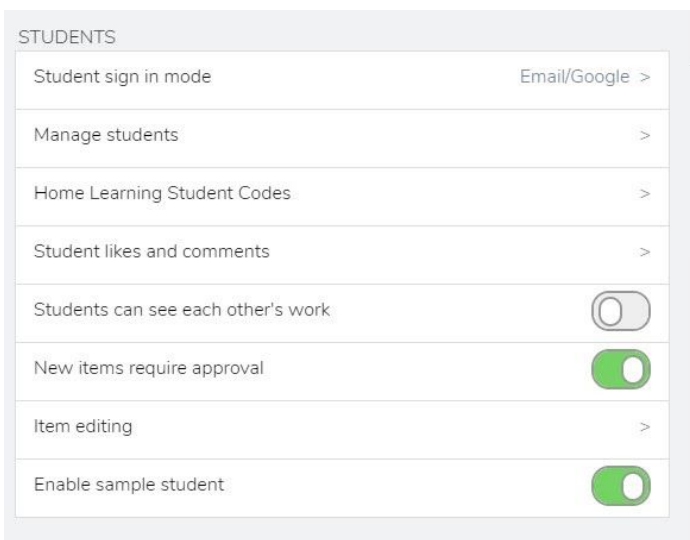


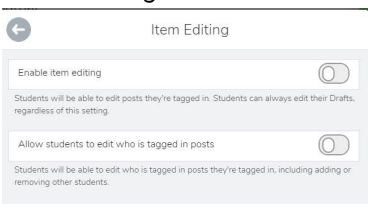


Seesaw Class Settings for DPS



	<p>Class Name - change the name</p> <p>Grade Level - can change - when you browse community activity library results default to this grade level</p> <p>Manage Teachers - where you could add a co-teacher</p> <p>Class Theme - Change the color</p> <p>Class Icon - Change the image - can upload a pic. Format - .jpg or .png</p>
	<p>Student Sign in Mode - Change to Email/Google</p> <p>Manage Students - Can change display name</p> <p>Student likes and Comments -</p>  <p>Students can see each other's work - turn OFF privacy reasons</p>
	<p>New Items require approval - ON</p> <p>Item editing - OFF</p>  <p>Enable Sample Student - ON</p>

Seesaw Class Settings for DPS



FAMILIES

Enable family access



Invite families



Manage families



Pending family approvals



Family likes, comments and sharing



CLASS BLOG

Enable blog



FOLDERS

Manage folders



Show add to folder step

Students & Teachers



Enable Family Access - ON

More information coming from Central Services about the family access piece.

Class Blog- Off for now, if you want a place to share work with the class - students see each other's work- you can use this feature. See video https://youtu.be/_TmU9mfwCwg

Folders - Click arrow to add/edit/remove folders
Show add to folder step - set to Students & Teachers