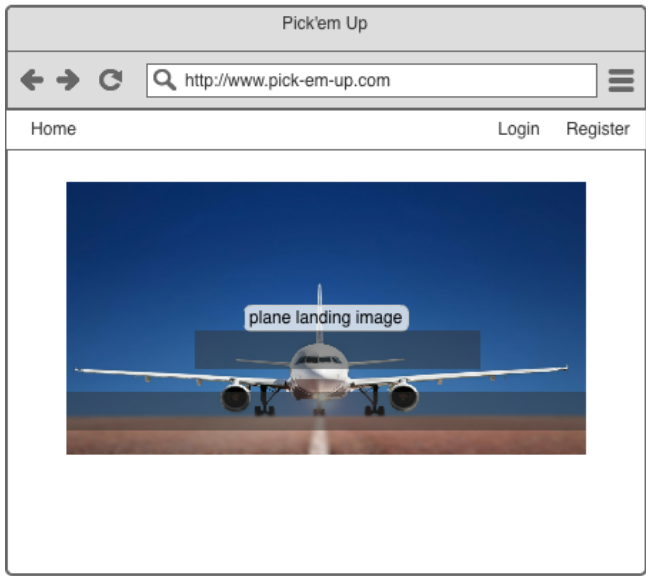
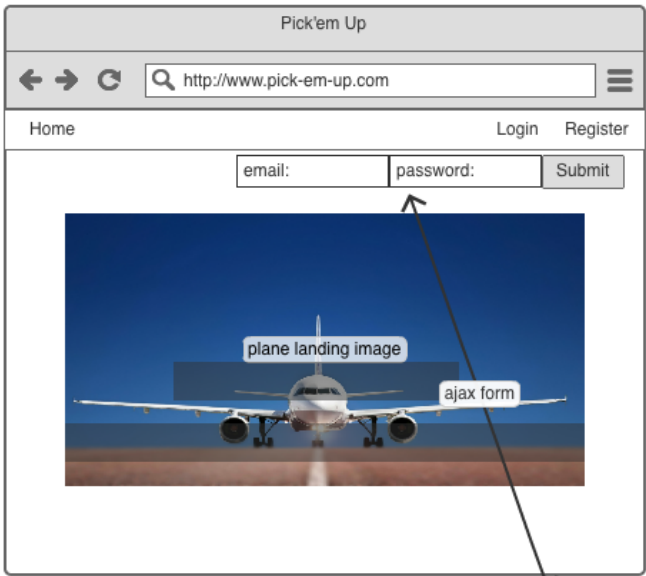


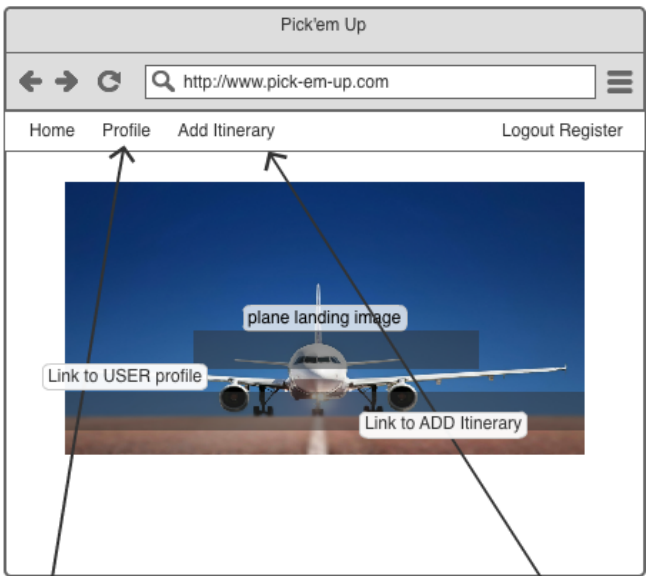
Landing Page



Landing Page
User NOT logged in



FEATURE: ajaxed login form will appear below



When user is logged in, a link next to USER's profile

When user is logged in, a link to add a new itinerary

Login Page | Register Page

A Web Page

←

→

↺

Q

http://www.pick-em-up.com/sessions/new

≡

Home

Login

Register

Login

Email

plane landing image

Password

Login

Login page including login form

A Web Page

←

→

↺

Q

http://www.pick-em-up.com/users/new

≡

Home

Login

Register

Register

Full Name

Username

plane landing image

Email

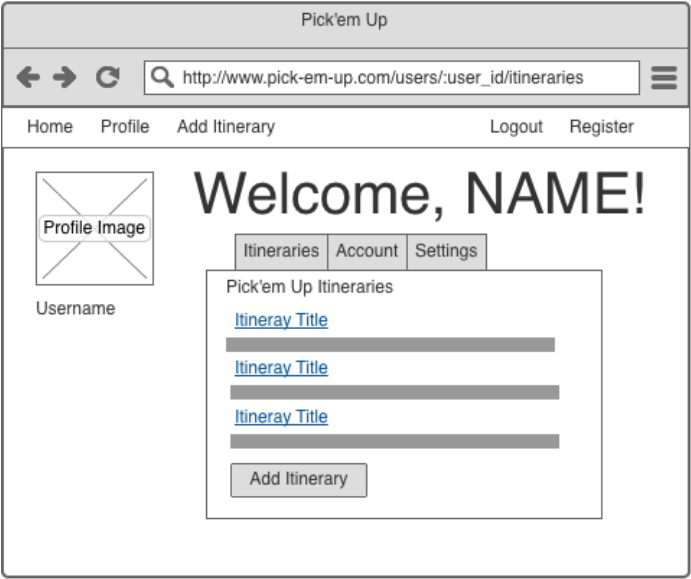
Password

Password Confirmation

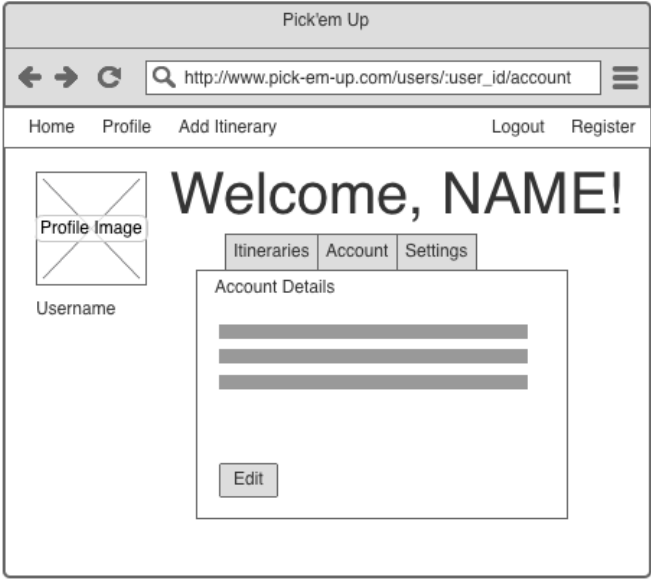
Register

Registration page including registration form

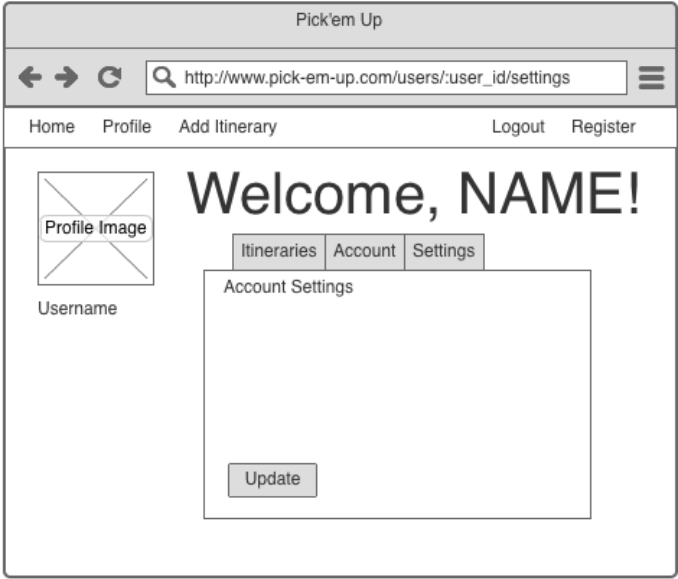
USER profile



Default Profile VIEW
On Itineraries TAB



Account TAB View



Settings TAB view

Itinerary details

Pick'em Up

[←](#) [→](#) [↺](#) [☰](#)

[Home](#) [Profile](#) [Add Itinerary](#) [Logout Register](#)

Add an Itinerary

New Itinerary

Itinerary Label

Airline

Select airline


Flight No.

Origin

Destination

Date

/ /



Starting Location

Leaving from

Add Itinerary

Clear

FEATURE:
ajax call to this from from the
USER profile

Pick'em Up

[←](#) [→](#) [↺](#) [☰](#)

[Home](#) [Profile](#) [Add Itinerary](#) [Logout Register](#)

Itinerary Name

Edit Itinerary

Delete Itinerary

Itinerary show:

Will include interact query information for the specific itinerary.

Eventually to grab flight updates that then can be pushed to the user.

Pick'em Up

[←](#) [→](#) [↺](#) [☰](#)

[Home](#) [Profile](#) [Add Itinerary](#) [Logout Register](#)

Edit <itinerary name>

Edit Itinerary

Itinerary Label

Airline

Select airline


Flight No.

Origin

Destination

Date

/ /



Starting Location

Leaving from

Edit Itinerary

Clear

FEATURE:
ajax call to this from from the
USER'S Itinerary details