


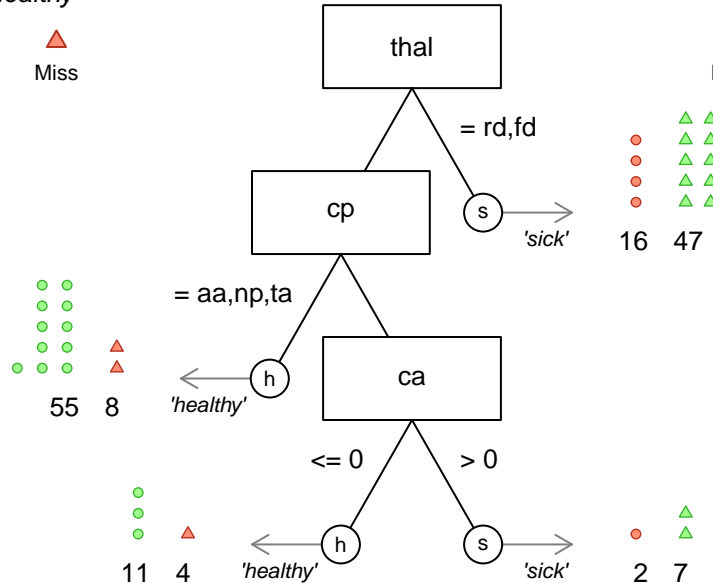
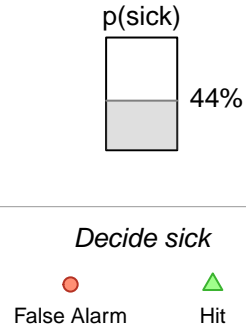
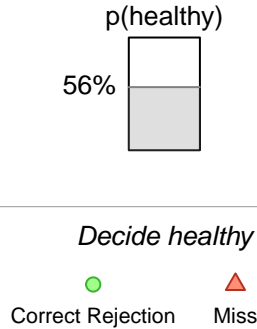
Heart Disease

N = 150

True healthy True sick



Tree #4 (of 7)



Performance (Fitting)

| | | Truth | |
|----------|---------|--------------|------------------|
| | | sick | healthy |
| Decision | sick | 54 ▲ Hit | 18 ● False Al |
| | healthy | 12 ▲ Miss | 66 ● Cor Rej |

