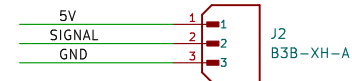
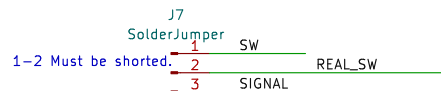
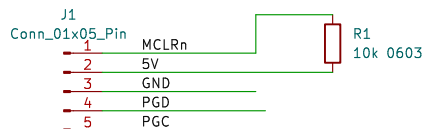
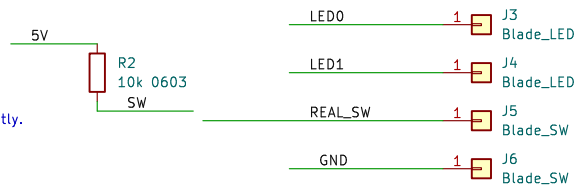
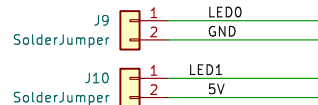
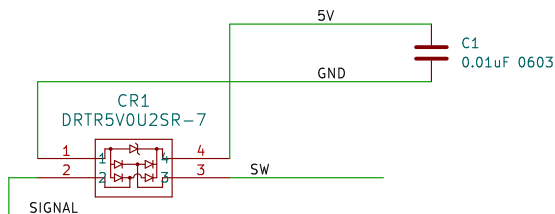
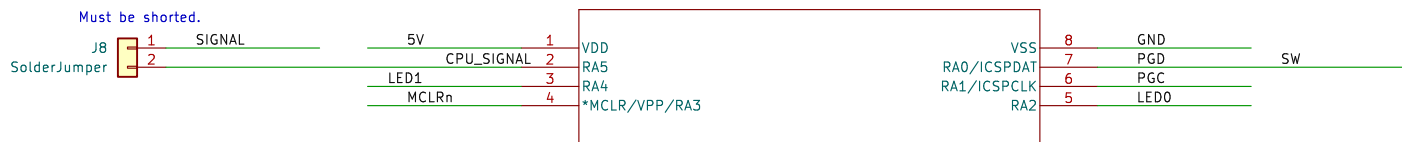


button30mm R2

Rev2:
Added 2 pullup resistors.
Added ESD diode for SW and SIGNAL.
Enlarged SW slots.
Moved SW slots.
Added solder jumpers to disconnect 'signal' from CPU, and connect button and LED directly.



U1
PIC16F15213-I/SN



Sheet: /
File: button30mm_rev2.kicad_sch

Title:

Size: A4

Date:

KiCad E.D.A. 9.0.2

Rev:

Id: 1/1