

Credit Card Transactional Report

57M

Revenue

8M

Interest Earned

46M

Total Trans Amt

667K

Total Trans Vol

Card_Category	Interest_Earned	Revenue	Total_Trans_Amt
---------------	-----------------	---------	-----------------

Blue	6614173	47188612	37840749
------	---------	----------	----------

Gold	384755	2533682	2091362
------	--------	---------	---------

Platinum	161629	1135608	953314
----------	--------	---------	--------

Silver	821923	5659109	4647596
--------	--------	---------	---------

Total	7982480	56517011	45533021
-------	---------	----------	----------

Q4

Q3

Q2

Q1

Week_Start_Date

All

F

M

Gold

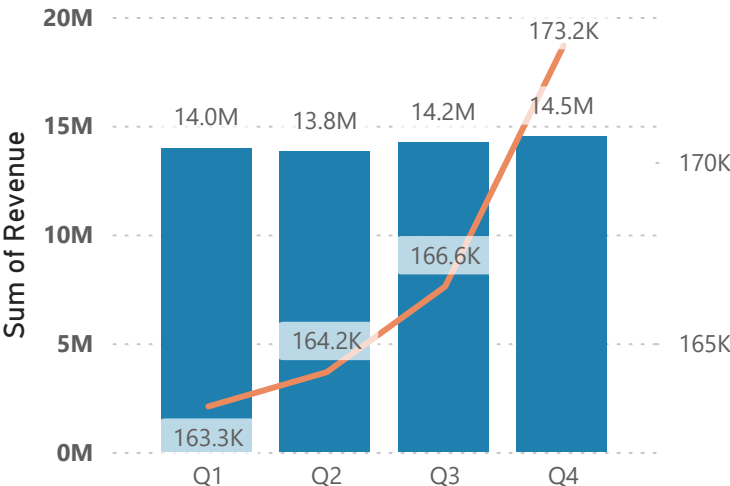
Silver

Blue

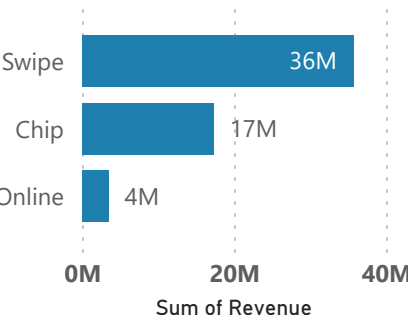
Platinum

QTR Revenue & Total Trans Vol

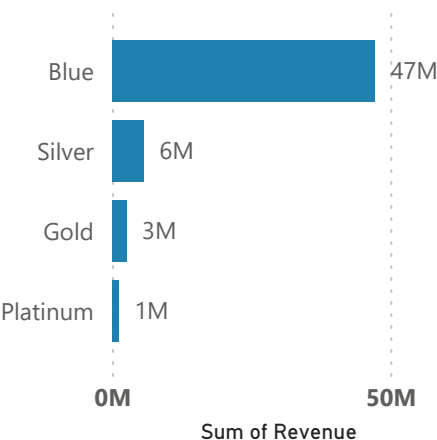
Sum of Revenue Sum of Total_Trans_Vol



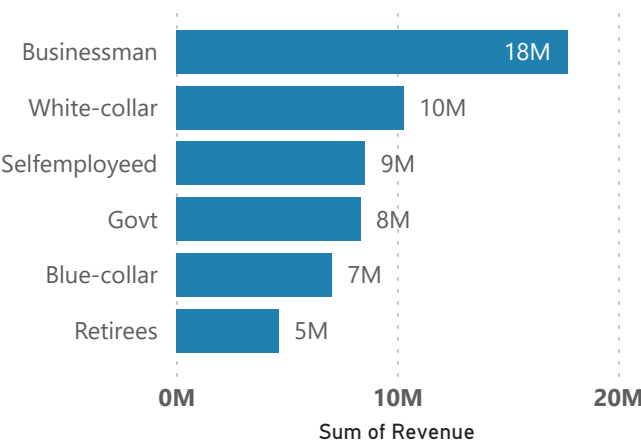
Revenue by Use Chip



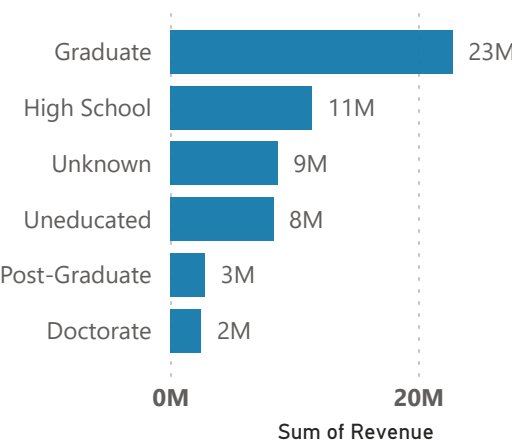
Revenue by Cards



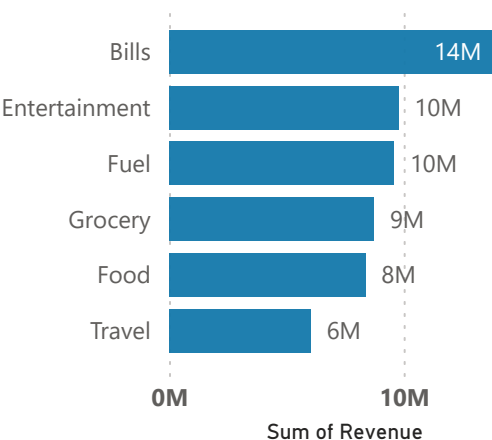
Revenue by Customer job



Revenue by Education



Revenue by Exp Type



Credit Card Customer Report

Q4

Q3

Q2

Q1

Week_Start_Date

All

57M

Revenue

8M

Interest Earned

588M

Income

3.19

CSS

F

M

Gold

Blue

Silver

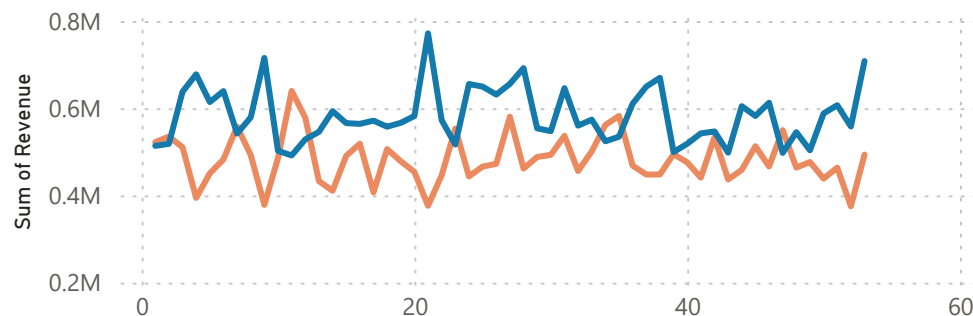
Platinum

Swipe

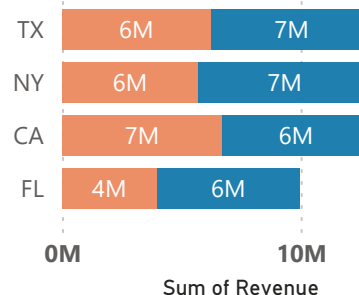
Online

Chip

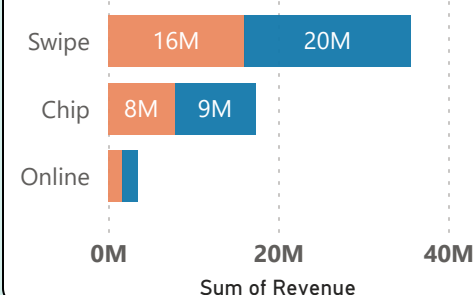
Revenue by Week



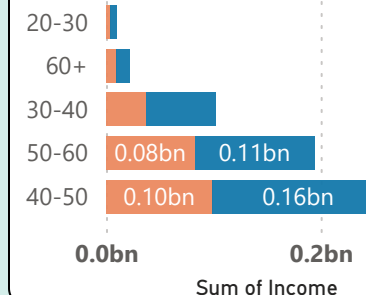
Top 4 States



Revenue by Use Chip



Revenue by AgeGroup

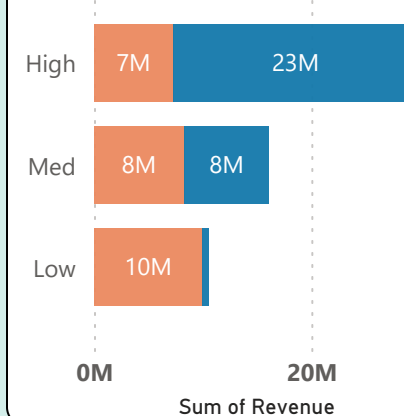


Customer_Job Revenue Sum of Income Interest_Earned

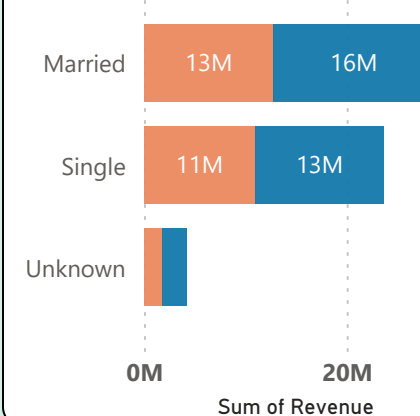
Blue-collar	7040606	73516911	967751
Businessman	17697472	190350431	2584604
Govt	8335534	90834727	1182231
Retirees	4617448	49619308	641692
Selfemployeed	8542826	77659931	1141510
White-collar	10283124	105618475	1464691
Total	5651701	587599783	7982480

1

Revenue by Income Group



Revenue by Marital Status



Revenue by Dependent

