

SALES ANALYTICS DASHBOARD(2023-2025)

Total Quantity
5053

Avg Profit
₹ 115K

Total Sales
128M

Total Profit
₹ 115M

Region

East	North
South	West

Category

Clothing	Electr...
Furnit...	Grocery

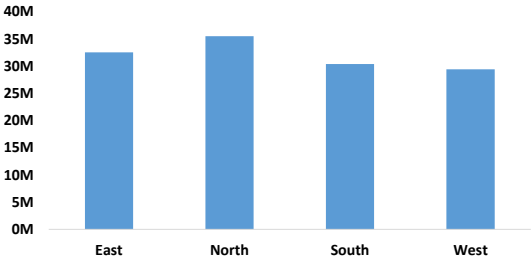
Months

Jan	Feb	Mar
Apr	May	Jun
Jul	Aug	Sep
Oct	Nov	Dec

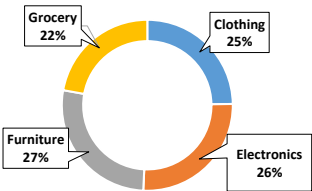
Country

Australia
Canada
India
UK
USA

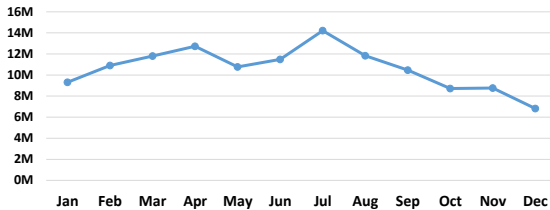
Region-wise Sales



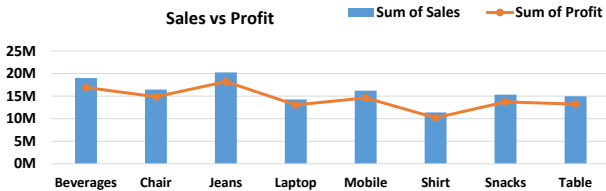
Category-wise Sales



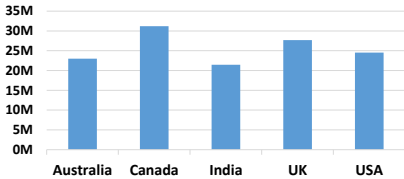
Monthly Sales Trend



Sales vs Profit



Sales by Country



Top Product by Quantity

