



PIZZA SALES REPORT

JAN/15 - DEC/15

PIZZA CATEGORY

All

08-01-2015

31-12-2015



HOME

BEST/WORST SELLERS

BUSIEST DAYS & TIMES

DAYS

ORDERS ARE HIGHEST ON
WEEKENDS,FRIDAY/SATURDAY
EVENINGS

MONTHLY

THERE ARE MAXIMUM ORDERS
FROM MONTH OF JANUARY
AND JULY

SALES

CATEGORY

CLASSIC CATEGORY
CONTRIBUTES TO MAXIMUM
SALES & TOTAL ORDERS

SIZE

LARGE SIZE PIZZA CONTRIBUTES
TO MAXIMUM SALES

801.30K

TOTAL REVENUE

38.30

AVG ORDER VALUE

49K

TOTAL PIZZAS SOLD

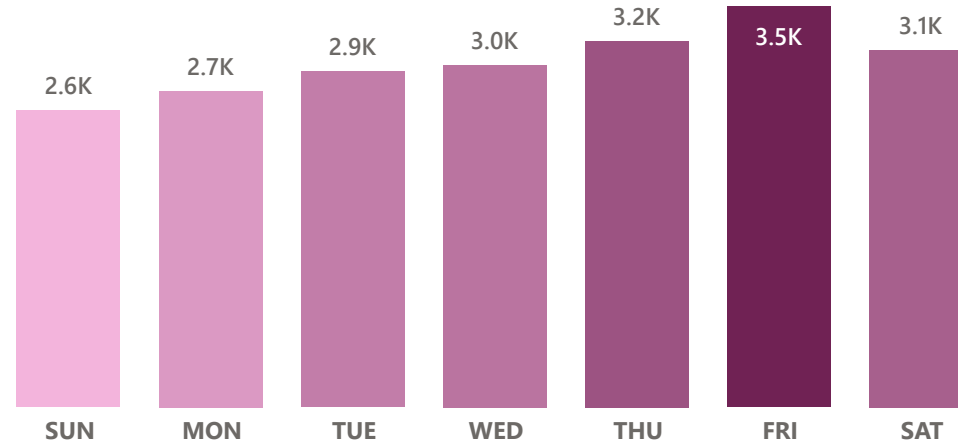
21K

TOTAL ORDERS

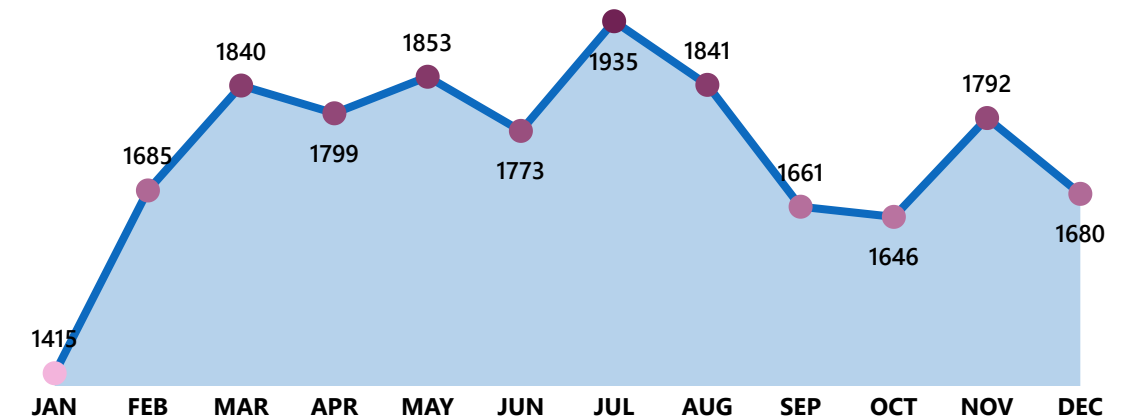
2.32

AVG PIZZAS PERORDER

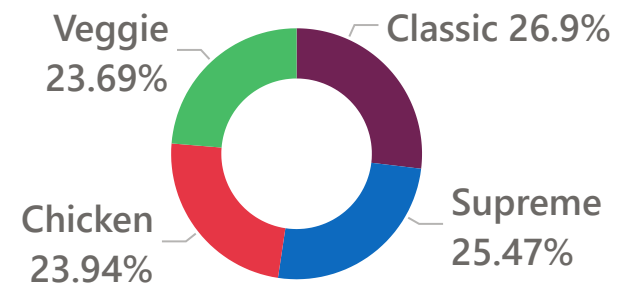
DAILY TREND FOR TOTAL ORDERS



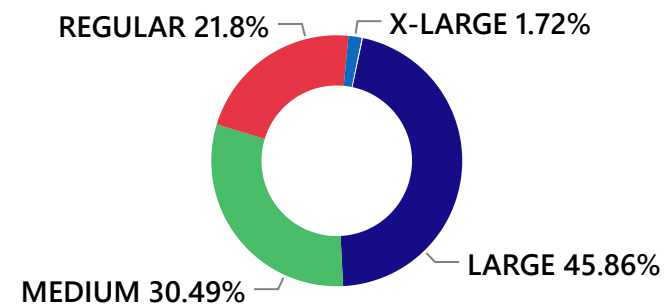
MONTHLY TREND FOR TOTAL ORDERS



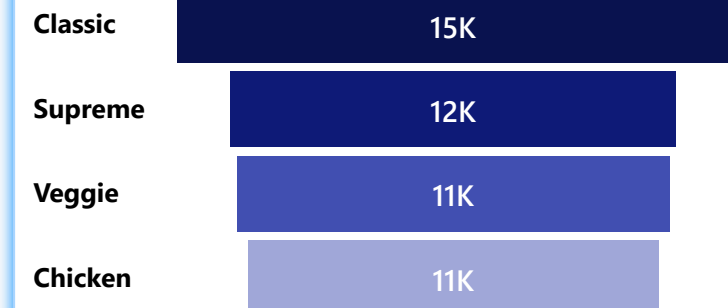
% OF SALES BY CATEGORY



% OF SALES BY PIZZA SIZE



TOTAL PIZZAS SOLD BY CATEGORY





PIZZA SALES REPORT

JAN/15 - DEC/15

PIZZA CATEGORY

All

08-01-2015

31-12-2015

BEST/WORST SELLERS



HOME

BEST SELLERS

HIGHEST REVENUE

THAI CHICKEN PIZZA

HIGHEST QUANTITY

CLASSIC DELUXE PIZZA

MAXIMUM ORDERS

CLASSIC DELUXE PIZZA

WORST SELLERS

LOWEST REVENUE

BRIE CARRE PIZZA

LOWEST QUANTITY

BRIE CARRE PIZZA

MINIMUM ORDERS

BRIE CARRE PIZZA

801.30K

TOTAL REVENUE

38.30

AVG ORDER VALUE

49K

TOTAL PIZZAS SOLD

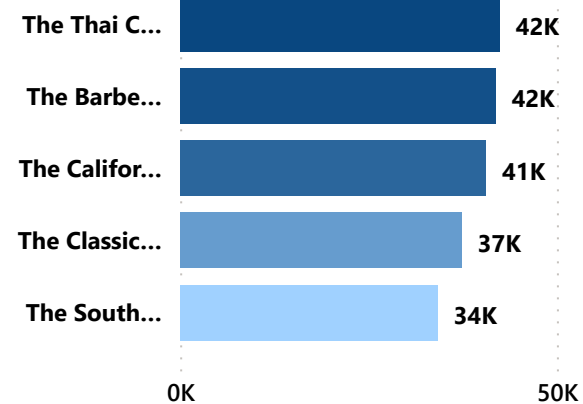
21K

TOTAL ORDERS

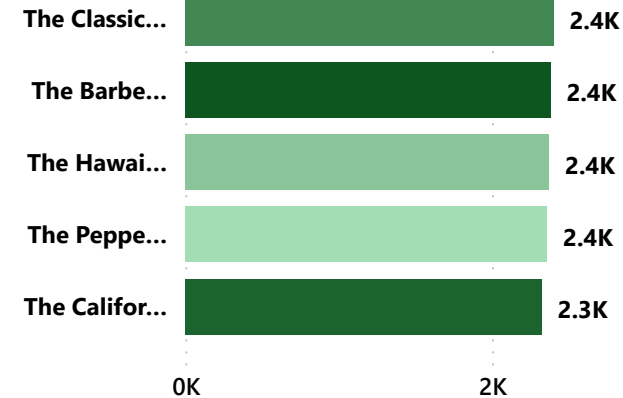
2.32

AVG PIZZAS PERORDER

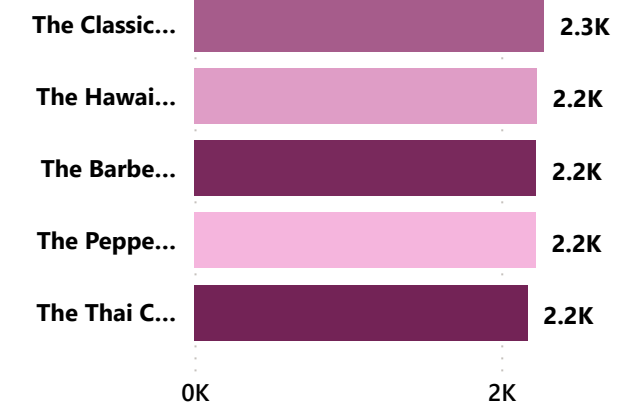
TOP 5 PIZZAS BY REVENUE



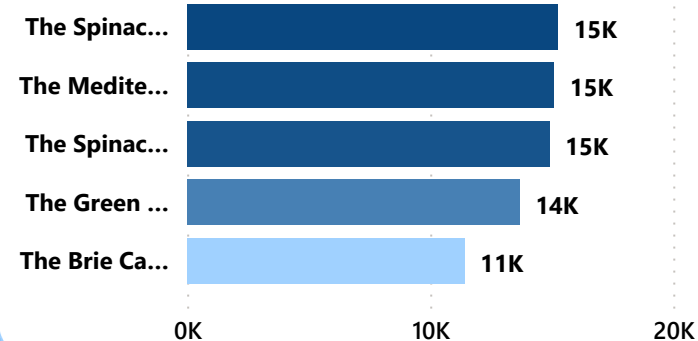
TOP 5 PIZZAS BY QUANTITY



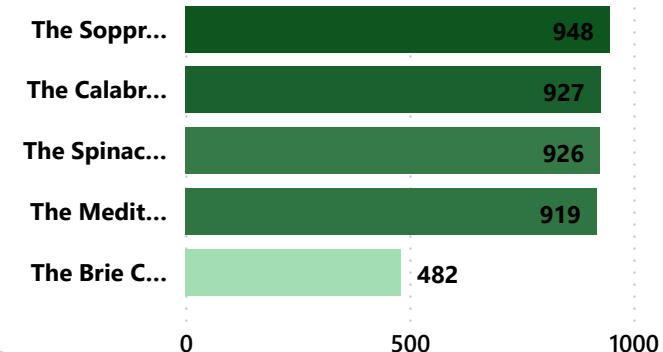
TOP 5 PIZZAS BY TOTAL ORDERS



BOTTOM 5 PIZZAS BY REVENUE



TOP 5 PIZZAS BY QUANTITY



TOP 5 PIZZAS BY TOTAL ORDERS

