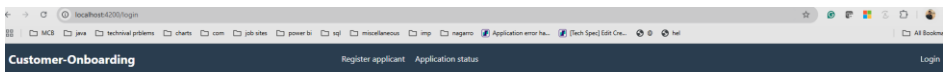


CUSTOMER ONBOARDING APPLICATIONS

<http://localhost:4200>

Processing Officer:

Image: p-1



Sign in

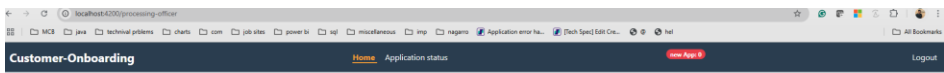
Email

Password

Login

When user don't have any application to validate

Image: p-2

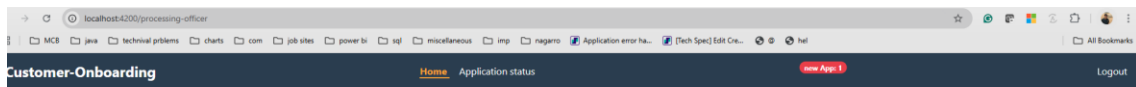


Application List

All Application Pending Applications New registration

Data not found

image: p-3



Application List

All Applications Pending Applications New registrations

Id	Legal Name	Legal Structure	Country	Registration Number	Industry Type	Status	Detail
ONBOARD1751376972963	legal name02	Limited	India	BA01	Finance	INITIATED	

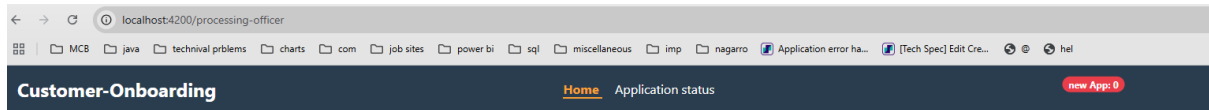
Once the user click on the detail button then the below page will be open.

image: p-4

A screenshot of a web browser showing the user detail page for application 'ONBOARD1751376972963'. The browser's address bar shows 'localhost:4200/user-detail?applicationId=ONBOARD1751376972963#detail'. The page displays a form with the following fields: 'Contact Email' (nirjsrma@g.com), 'Estimated Annual Turnover' (10000), 'Expected Monthly Transaction Volume' (10), and 'List of UBOs' (ubo1, 10). Below the form, it shows 'Image Name : ONBOARD1751376972963-testimage.jpg' and 'size: 61.7KB'. A large image with the word 'TEST' in the center is displayed. At the bottom, there are 'Back' and 'INITIATED' buttons.

After changing the status

image: p-5



Application List

All Applications

Pending Applications

New registrations

Id	Legan Name	Legal Structure	Country	Registration Number	Industry Type	Status	Detail
ONBOARD1751376972963	legal name02	Limited	india	BA01	Finance	APPROVED	

Applicant:

1. Register the application

image: a-1

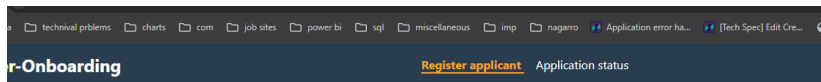



image: a-2



Upload Supporting Documents

You can take a picture or upload your document

OR

Upload

Max Size 10MB, Allowed Files .jpg, .jpeg, .png, .pdf

testimage.jpg Remove

Back

Submit


After the submission of the application the processing user will get the real time notification on their end. The notification will be visible on the header and if the user is on the <http://localhost:4200/processing-officer> page then real time data will be populated.(see image-p-3)

Image: a-3

Your application has been successfully submitted.

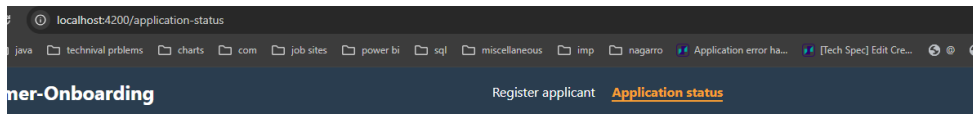
Your application is being processed and all communications on your application will be shared with you by the Customer Service Representative helping you in branch.

Application ID: ONBOARD1751376972963

 You can use your application ID at any point in time to check on or track the status of your application.

Done

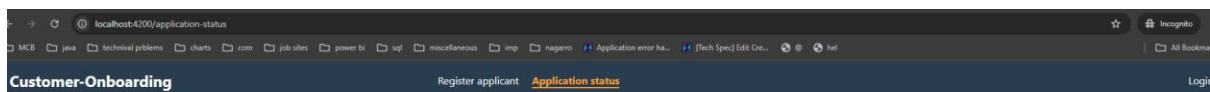
image: a-4



Check Application Status

Enter Application ID

After approving the application by processing officer check the status and It will reflected accordingly on application status check page.



Check Application Status

Enter Application ID

Application status: **APPROVED**