



Credit Card Transactions Report

Revenue	Total Interest	Transaction Amount	Transaction Count
56.52M	7.98M	46M	667K

Q4

Q2

F

M

Week_Start_Date

All

Q3

Q1

Gold

Blue

Low

Mid

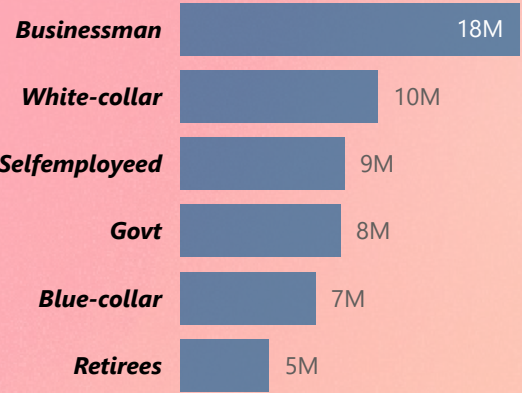
High

Silver

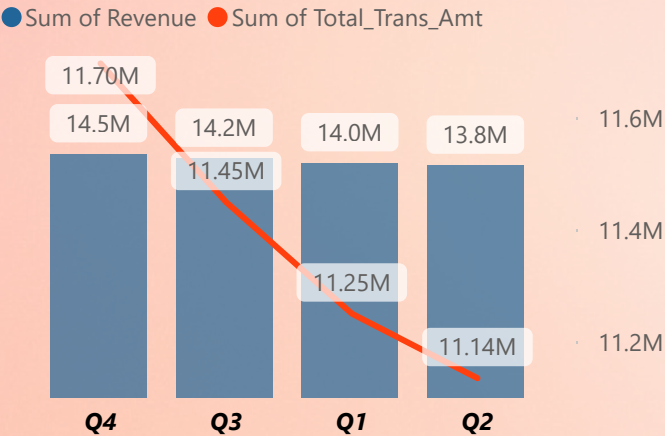
Platinum

Card_Category	Sum of Revenue	Sum of Total_Trans_Amt	Sum of Interest_Earned
Blue	4,71,88,611.62	37840749.00	66,14,172.62
Gold	25,33,682.16	2091362.00	3,84,755.16
Platinum	11,35,608.05	953314.00	1,61,629.05
Silver	56,59,108.98	4647596.00	8,21,922.98
Total	5,65,17,010.81	45533021.00	79,82,479.81

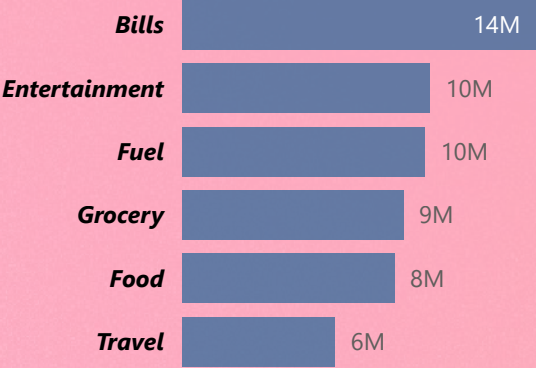
Revenue by Customer Job



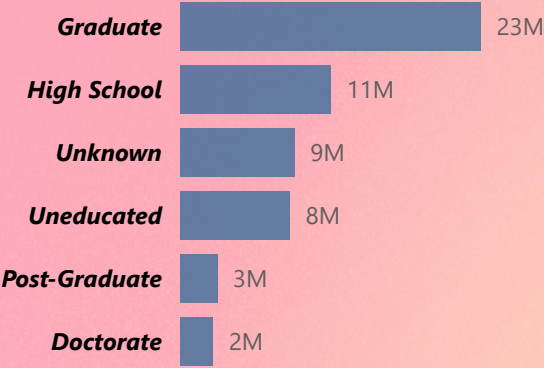
Revenue and Total Transaction Count



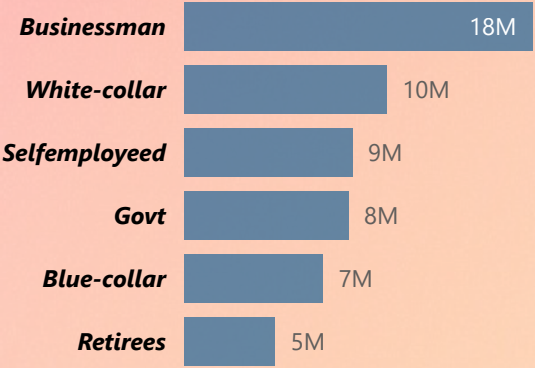
Revenue by Expenditure Type



Revenue by Education



Revenue by Customer Job



Revenue by Card Category

