

Credit Card Transactions Report

Total Revenue

57M

Total Interest

8M

Transaction Amount

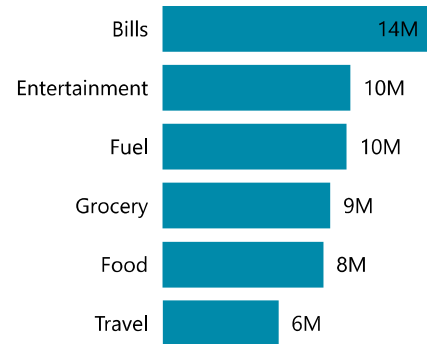
46M

Transaction Count

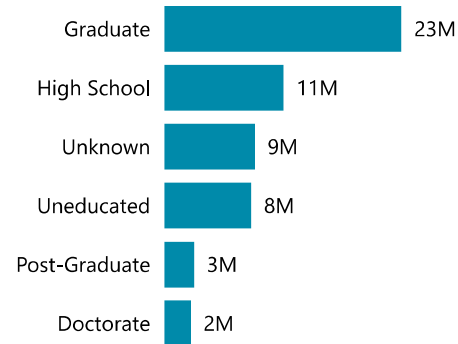
667K

Card_Category	Sum of Revenue	Sum of Total_Trans_Amt	Sum of Interest_Earned
Blue	47188612	37840749	6614173
Gold	2533682	2091362	384755
Platinum	1135608	953314	161629
Silver	5659109	4647596	821923
Total	56517011	45533021	7982480

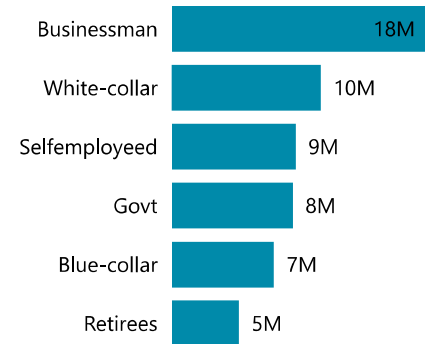
Revenue by Expenditure Type



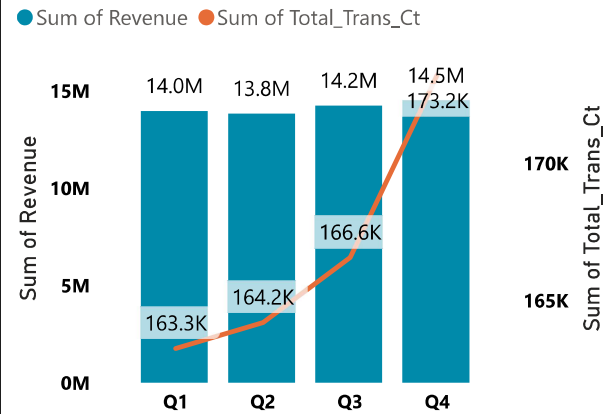
Revenue by Education Level



Revenue by Customer Job



QTR Revenue and Total Trans Count



Week Start date

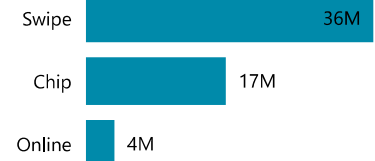
All

F M

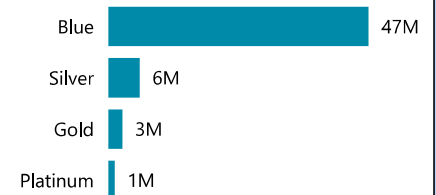
Gold Silver Blue Plati...

Low Medium High

Revenue by Use Chip



Revenue by Card Category



Credit Card Customer Report

Total Revenue

57M

Total Interest

8M

Total Income

588M

Satisfaction score

3.19

Q4

Q3

Q2

Q1

Week Start date

All

Gold

Silver

Blue

Platinum

Low

Medium

High

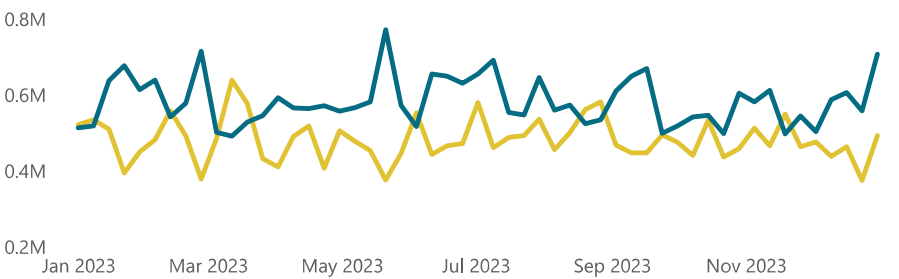
M

F

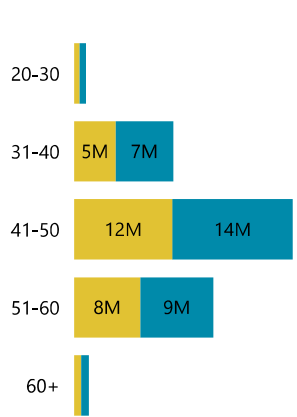
31M

26M

Revenue by Week

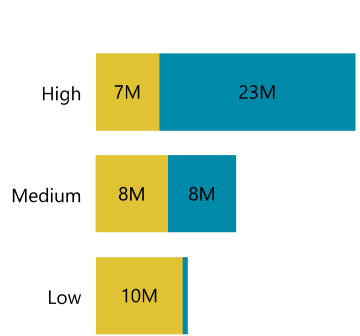


Revenue by Age

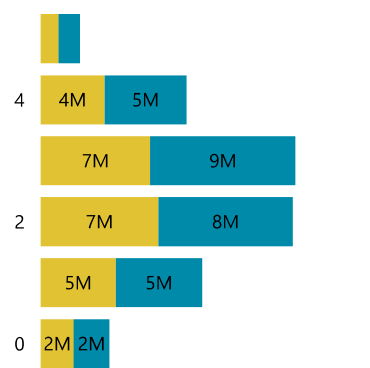


Customer_Job	Sum of Revenue	Sum of Interest_Earned	Sum of Income
Blue-collar	7040606	967751	73516911
Businessman	17697472	2584604	190350431
Govt	8335534	1182231	90834727
Retirees	4617448	641692	49619308
Selfemployed	8542826	1141510	77659931
White-collar	10283124	1464691	105618475
Total	56517011	7982480	587599783

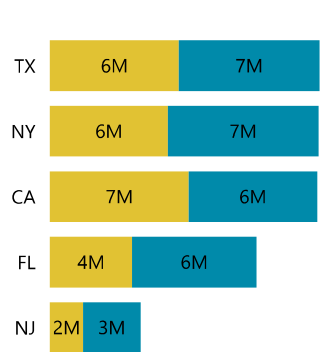
Revenue by Income Group



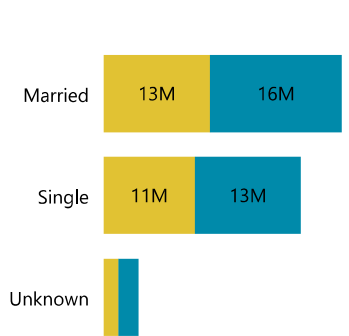
Revenue by Dependent Count



Revenue by Top 5 States



Revenue by Martial Status



Revenue by Education Level

