



# NEXT GEN EMPLOYABILITY PROGRAM

| Creating a future-ready workforce

Student Name : NEHA.P

Student ID : au820621104058

College Name

Arasu Engineering College

# CAPSTONE PROJECT

## Project Title

Voting Application using Django Framework- NEHA.P(4058,AEC)

Abstract | Problem Statement | Project Overview | Proposed Solution |  
Technology Used | Modelling & Results | Conclusion



## ABSTRACT

The Django framework, assures a solid and scalable base. The web-based architecture of the proposed voting application enables users to establish and take part in online votes. The Django framework, a well-liked and robust Python-based web framework that offers a solid foundation for creating scalable and secure online applications, is used in the construction of the application. Along with being scalable and adaptable, the program has a modular architecture that makes modification and extension simple. Because of this, it may be applied to a variety of use cases, ranging from intimate internal voting to extensive public elections. All things considered, the suggested voting application provides a safe, convenient, and adaptable online voting platform. Its emphasis on security and user experience, along , making it an excellent and provides a better security to web applications.

## PROBLEM STATEMENT

With more organizations and governments using digital platforms to hold elections and surveys, online voting has grown in popularity in recent years. Online voting does, however, come with a number of drawbacks, mostly with regard to security and integrity. The suggested voting application aims to tackle the issues of security and integrity in online voting, while simultaneously offering an intuitive platform for conducting votes online. Its emphasis on security and user experience, along with its usage of the Django framework, will make it an excellent option for a variety of voting scenarios. The program will emphasize user experience in addition to security, with a clear and simple interface that makes it easy for users to create and participate in votes. The application will support multiple types of votes, including single-choice and multiple-choice votes, and will allow users to set deadlines and restrictions for each vote.

## PROJECT OVERVIEW

- 1.Establishing a Django Project:** To provide the framework for the voting application, create a Django project.
- 2.Creating the Database Schema:** Establish the framework for the database that will hold user data, vote tallies, and other pertinent information.
- 3.Establishing User Authentication:** To enable users to sign up, log in, and take part in voting, implement user authentication.
- 4.Creating the Voting Interface:** Create the user interface that allows users to browse options, make selections, and cast ballots.
- 5.Putting Real-time Results into Practice:** Present the voting results in real-time to give users immediate feedback.
- 6.Creating an Admin Panel:** To efficiently manage the candidates, user accounts, and voting process, create an admin panel.

## DETAILED SOLUTION

Developing a safe and user-friendly online voting platform is the suggested solution for a voting application built with the Django framework. Users of the app will be able to register, cast ballots, and see the results in real time. The Django framework will serve as the cornerstone for developing the application because of its scalability and resilience. In order to manage elections, candidates, and user accounts effectively, the program will feature an admin panel, a secure database, real-time results, and an easy-to-use interface. In conclusion, the Django framework-based voting application that has been suggested offers a safe, adaptable, and user-friendly online voting platform. Its emphasis on security and user experience, along with its use of the Django framework, assures a solid and scalable base, making it an excellent ideal choice for a wide range of voting scenarios.

## HOME PAGE

The Poll Mall

### Welcome to Poll Mall!

This is my first Django Project after long time!

[View Available Polls!](#)

## POLL PAGE

The Poll Mall

### Poll Questions

Which of the following tag is used for inserting the largest heading in HTML?

[Vote Now!](#) [Results!](#)

Which of the following element is responsible for making the text bold in HTML?

[Vote Now!](#) [Results!](#)

HTML stands for -

[Vote Now!](#) [Results!](#)

who is faster?

[Vote Now!](#) [Results!](#)



## VOTING PAGE

The Poll Mall

[Back To Polls](#)

### HTML stands for -

- ☐ HighText Machine Language
- ☐ HyperText and links Markup Language
- ☐ HyperText Markup Language

Vote

## VOTING DETAILS PAGE


The Poll Mall

HTML stands for -

HighText Machine Language	1 vote
HyperText and links Markup Language	0 votes
HyperText Markup Language	3 votes


Back To Polls Vote again?

127.0.0.1:8000/polls/2/

The Poll Mall 

Username:


Password:

Log in

## ADMIN HOME PAGE

The Poll Mall

WELCOME, **NEHA** [VIEW SITE](#) / [CHANGE PASSWORD](#) / [LOG OUT](#) 

Welcome to our Voting Admin Area

AUTHENTICATION AND AUTHORIZATION

Groups

[+ Add](#) [Change](#)

Users

[+ Add](#) [Change](#)

POLLAPP

Questions

[+ Add](#) [Change](#)

Recent actions

My actions

[+](#) Which of the following tag is used for inserting the largest heading in HTML?  
Question

[+](#) Which of the following element is responsible for making the text bold in HTML?  
Question

[+](#) HTML stands for -  
Question

[+](#) who is faster?  
Question

## AUTHENTICATION AND AUTHORIZATION PAGE

Start typing to filter...

AUTHENTICATION AND AUTHORIZATION

GroupsAdd

UsersAdd

POLLAPP

QuestionsAdd

Select user to change

Search

Action: 

-----

Go 0 of 1 selected

<div></div>	USERNAME	EMAIL ADDRESS	FIRST NAME	LAST NAME	STAFF STATUS
<div></div>	neha	nehasumathi2003@gmail.com			<div></div>

1 user

FILTER

Show counts

↓ By staff status

All

Yes

No

↓ By superuser status

All

Yes

No

↓ By active

All


Yes

No

ADD USER

## QUESTIONS ADDING SECTION PAGE


The Poll Mall


WELCOME. **NEHA** [VIEW SITE](#) / [CHANGE PASSWORD](#) / [LOG OUT](#) 

Home > Pollapp > Questions


Start typing to filter...


AUTHENTICATION AND AUTHORIZATION

Groups  Add


Users 

POLLAPP

Questions 




Select question to change

ADD QUESTION 

Action: 

-----



Go

 0 of 4 selected

☐ QUESTION

☐ Which of the following tag is used for inserting the largest heading in HTML?

☐ Which of the following element is responsible for making the text bold in HTML?

☐ HTML stands for -

☐ who is faster?

4 questions

127.0.0.1:8000/admin/pollApp/question/4/change/

## VOTING DETAILS PAGE

The Poll Mall

WELCOME, **NEHA**. [VIEW SITE](#) / [CHANGE PASSWORD](#) / [LOG OUT](#)

Home > Pollapp > Questions > HTML stands for -

Start typing to filter...

AUTHENTICATION AND AUTHORIZATION

Groups + Add

Users + Add

POLLAPP

Questions + Add

Change question

HTML stands for - HISTORY

Question text:

Date Information (Show)

CHOICES

CHOICE TEXT	VOTES	DELETE?
HighText Machine Language	0	<input type="checkbox"/>
HyperText and links Markup Language	0	<input type="checkbox"/>
HyperText Markup Language	0	<input type="checkbox"/>
<input type="text"/>	0	<input type="checkbox"/>
<input type="text"/>	0	<input type="checkbox"/>
<input type="text"/>	0	<input type="checkbox"/>

## Technology Used

### FRONT-END



### BACK-END





## CONCLUSION

A good understanding of HTML, CSS, Bootstrap, Django, and Python programming to design a voting application using Django. The development process entails starting a fresh Django project, building a Django application, specifying models, views, templates, and locations. Features like a user-friendly interface, a secure database design, and real-time results can further improve the program. An admin panel for controlling elections, candidates, and user accounts may also be included. All things considered, a voting application built using the Django framework is a strong and adaptable way to build online voting systems that meet different needs and use cases.