

HR Analyst Dashboard by Neha Sawant

HR Analytics Dashboard

Attrition by Travel

Q & A



HR Analytics Dashboard

Department

Human Resources

Research & Development

Sales



1473

Sum of EmployeeCount

237

Sum of Attrition Count

16.09%

Attrition Rate

36.92

Average of Age

6.50K

Average of Monthly...

7.00

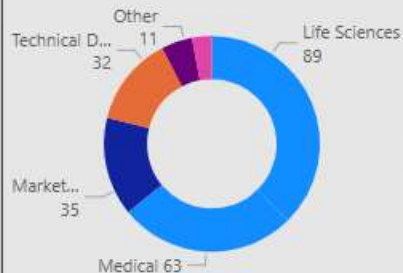
Average of Years...

Attrition by Gender

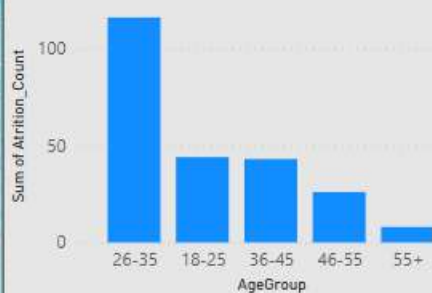
Male

Fem...

Attrition by Education

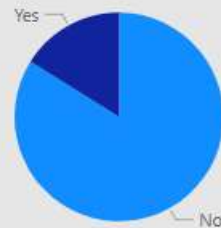


Attrition by Age Group

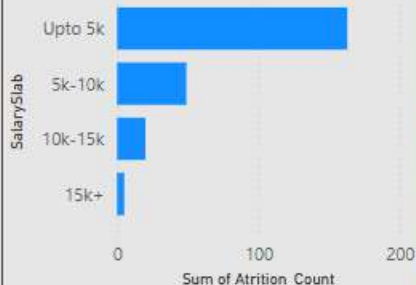


JobRole	1	2	3	4	Total
Healthcare Representative	2	2	1	4	9
Human Resources	5	2	3	2	12
Laboratory Technician	20	8	21	13	62
Manager	1	2	1	1	5
Manufacturing Director	2	2	4	2	10
Research Director	0	1	1	0	2
Research Scientist	13	10	15	9	47
Sales Executive	16	9	18	14	57
Sales Representative	7	10	9	7	33
Total	66	46	73	52	237

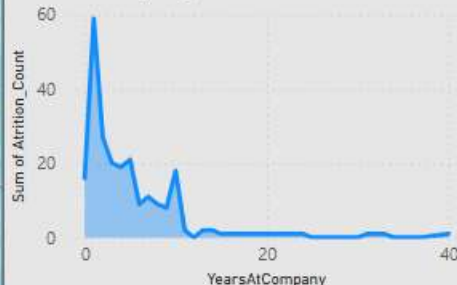
Attrition Count



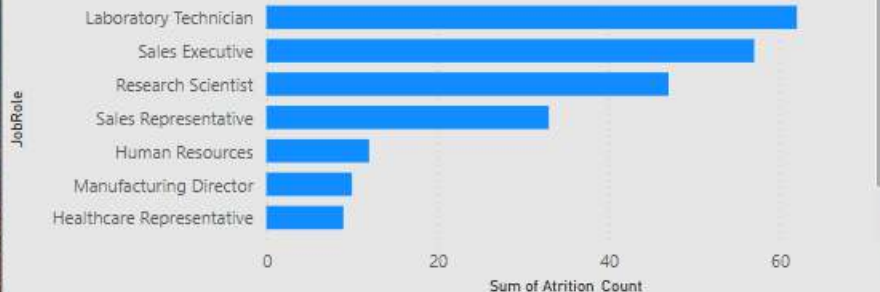
Attrition by Salary Slab



Sum of Attrition_Count by YearsAtCompany



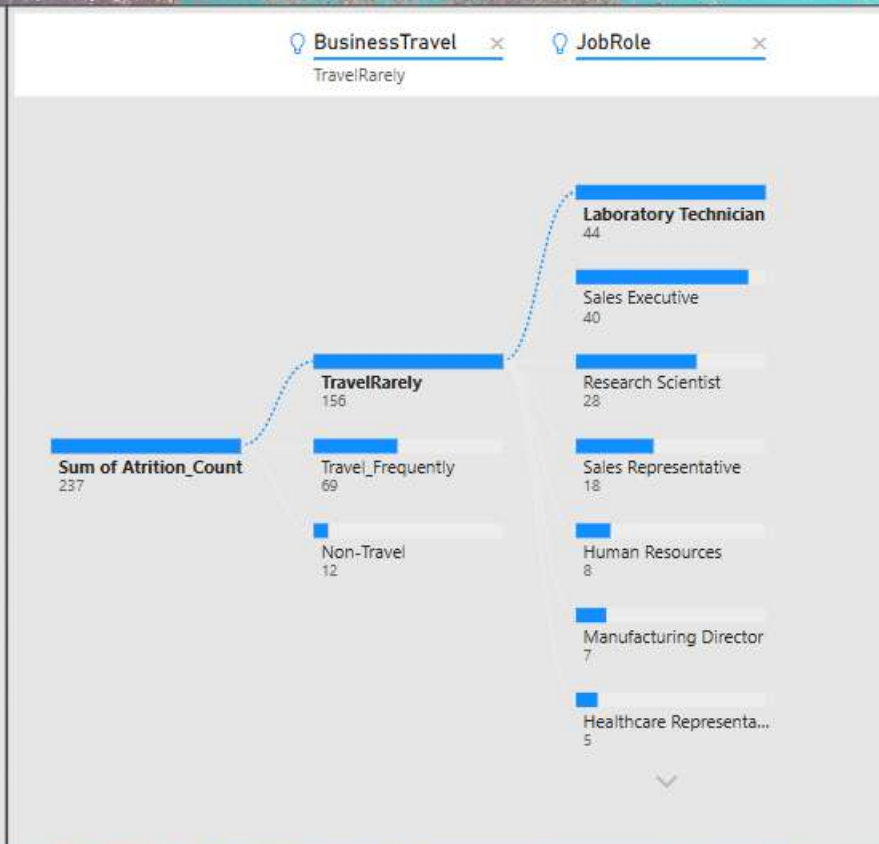
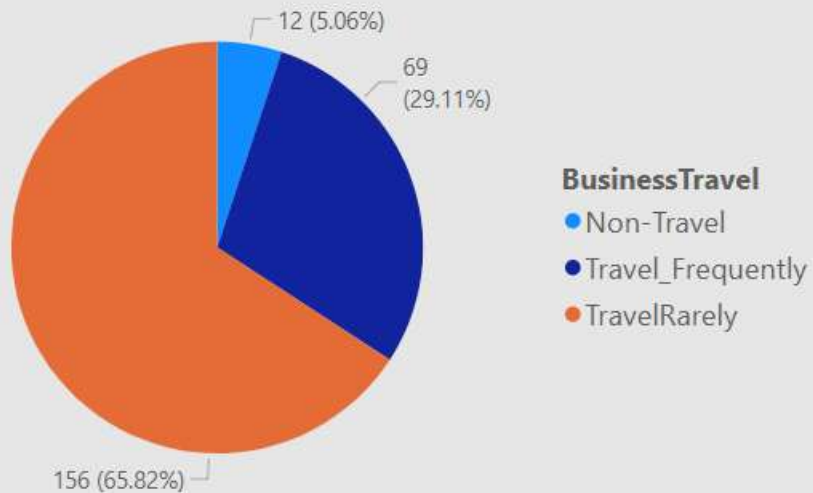
Sum of Attrition_Count by JobRole



HR Analytics Attrition by Travel



Sum of Attrition_Count by BusinessTravel



HR Analytics Q & A



Top 5 job role by attrition rate



Showing results for Top 5 job role of HR analytics by attrition rate of those HR analytics

