

# CHURN ANALYSIS - SUMMARY

Monthly Charge Range  
All

Married  
All

Churn Prediction

6,418

Total Customers

411

New Joiners

1,732

Total Churn

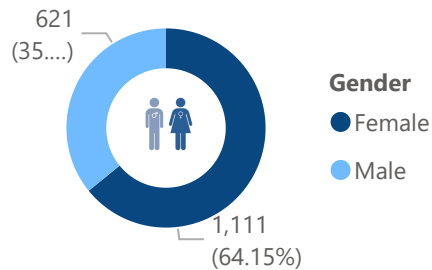
27.0%

Churn Rate

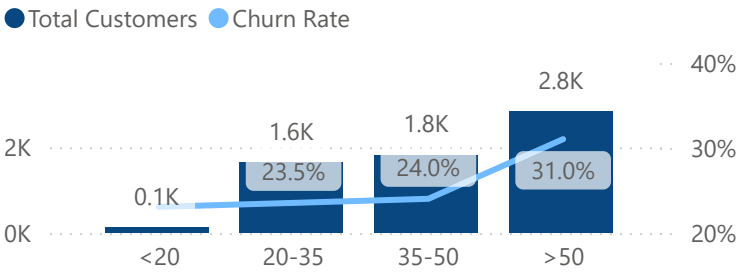


DEMOGRAPHIC

## Total Churn by Gender

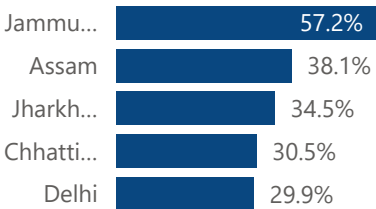


## Total Customers and Churn Rate by Age Group



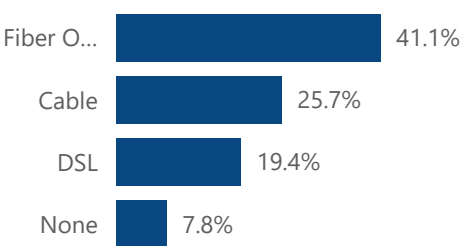
## GEOGRAPHIC

### Churn Rate by State Top 5



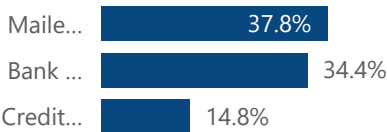
## SERVICES USED

### Churn Rate by Internet Type

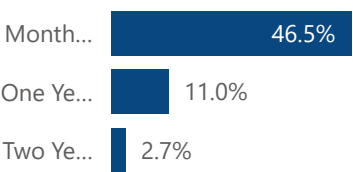


ACCOUNT INFO

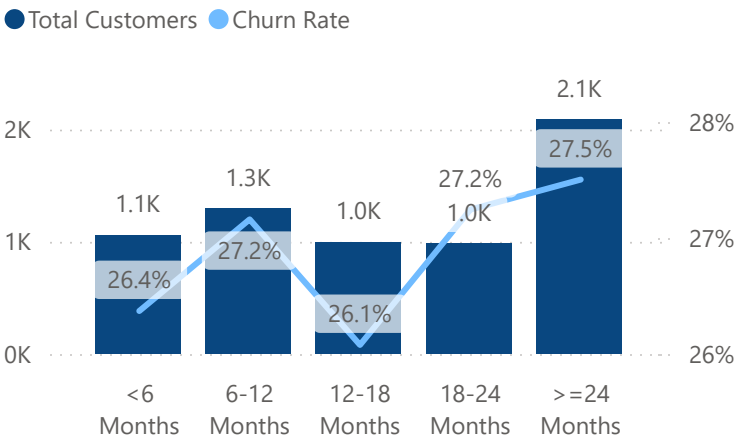
## Churn Rate by Payment Method



## Churn Rate by Contract

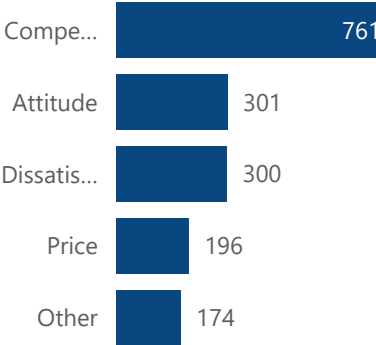


## Total Customers and Churn Rate by Tenure Group



## CHURN DISTRIBUTION

### Total Churn by Churn Category



## Churn by Services

Services	No	Yes
Device_Protection_Plan	71.0%	29.0%
Internet_Service	6.3%	93.7%
Multiple_Lines	54.8%	45.2%
Online_Backup	71.9%	28.1%
Online_Security	84.6%	15.4%
Paperless_Billing	25.4%	74.6%

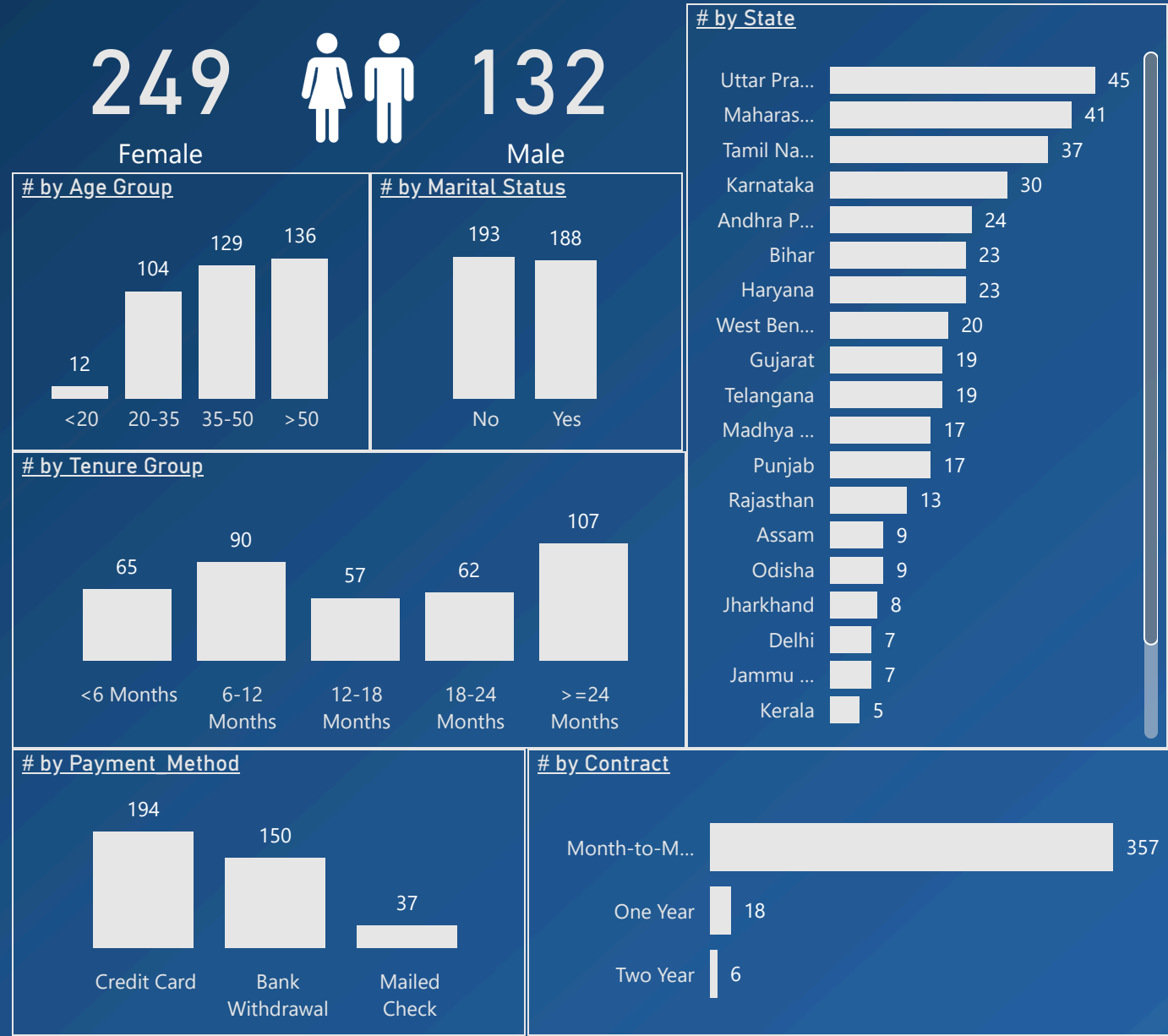
Churn_Reason ▲	Total Churn
Attitude of service provider	93
Attitude of support person	208
Competitor had better devices	289
Competitor made better offer	274
Competitor offered higher download speeds	92
Competitor offered more data	106
<b>Total</b>	<b>1,732</b>

# CHURN ANALYSIS - PREDICTION

Summary

## PREDICTED CHURNER PROFILE

## CUSTOMERS AT RISK



## COUNT OF PREDICTED CHURNERS : 381

Customer_ID	Monthly_Charge	Sum of Total_Revenue	Sum of Total_Refunds	Sum of Number_of Referrals	Count Predicted Churner
13666-UTT	95.40	344.18	0.00	15	1
16764-WES	20.80	68.94	0.00	15	1
18015-ODI	49.90	64.83	0.00	15	1
18027-UTT	19.90	41.34	0.00	15	1
19541-ODI	45.25	153.20	0.00	15	1
19747-WES	64.50	356.05	0.00	15	1
25048-TEL	24.00	56.95	0.00	15	1
31129-AND	70.35	94.77	0.00	15	1
31294-KAR	49.75	91.54	0.00	15	1
31918-KAR	41.35	107.25	0.00	15	1
Total		43,096.26	100.24	2773	381