



Stakeholder Insights and Performance Dashboard



Total Premium

245.9B

Average age of Stakeholders

34.45

Equity Value Created

230.8B

Highest Value Created by Insurer

49.17M

Filter

Date

All

City

All

Assets under m..

All

Gender

All

Stakeholder

All

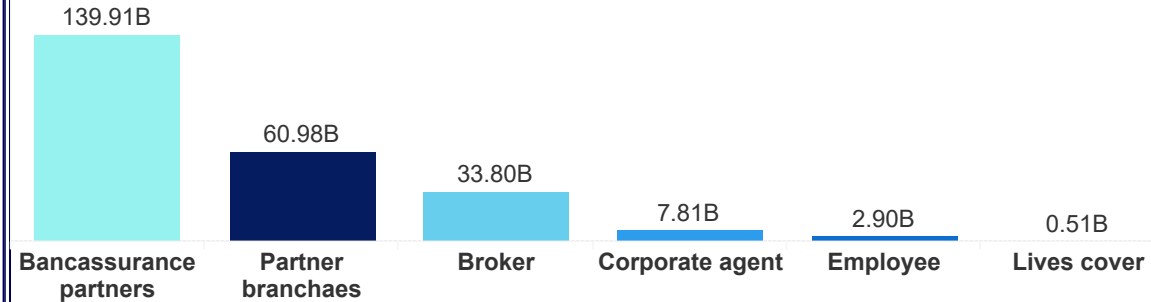
Premium

All

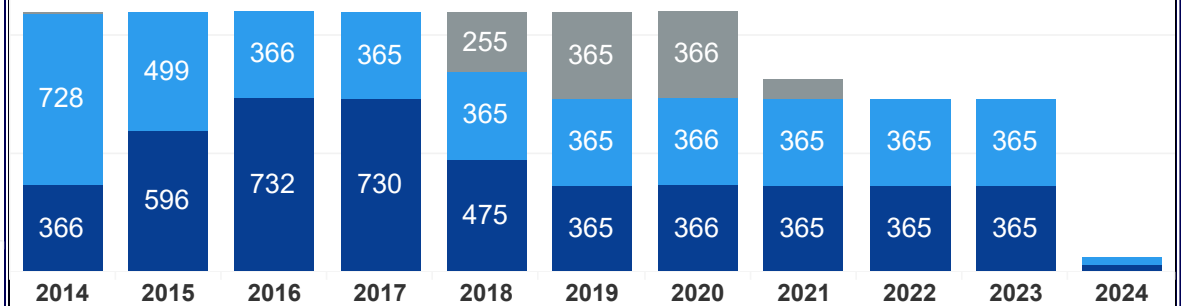
Profitability

All

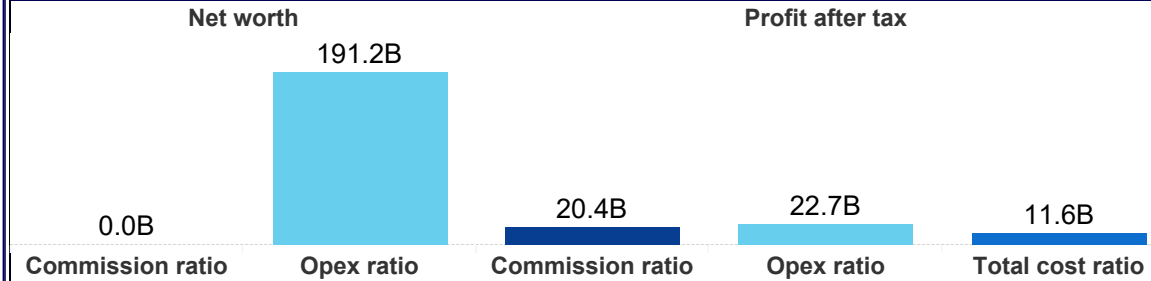
Value Created by Insurers



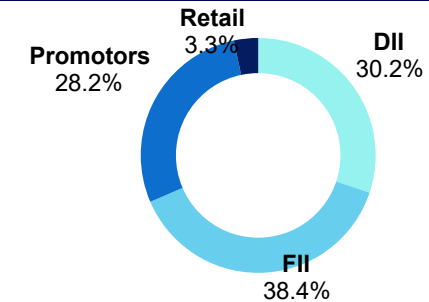
Premiums Over Time



Cost Ratio vs. Profitability



Shareholding Distribution



Profitability by City and Tenure

City	1 to 3 years	3 to 5 years	Less than 1 year	More than 5 years
Ahamdabad	939			
Bangalore	369	445		
Goa			3,080	
Jamshedpur	148			2,045
Jhalna	18	1		
Mangalore		224	197	
Mumbai	918			
Mysure			335	
Pune			1	1,279

Assets Under Management by Stakeholder

