



Employee Absenteeism

Clustering Approach towards Employee Database



Made with VISME

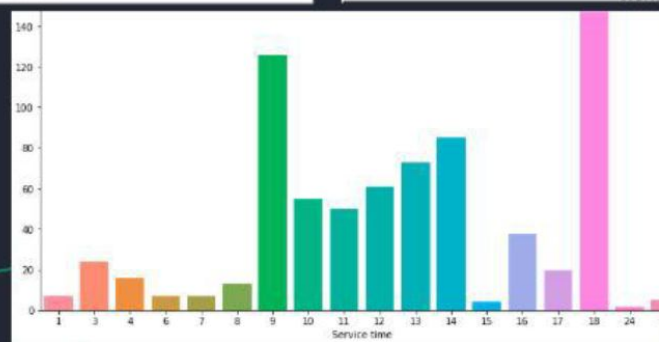
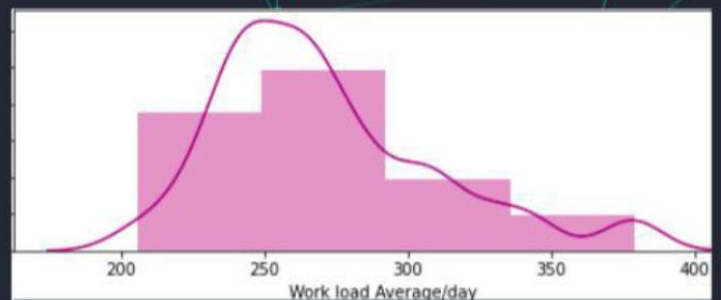
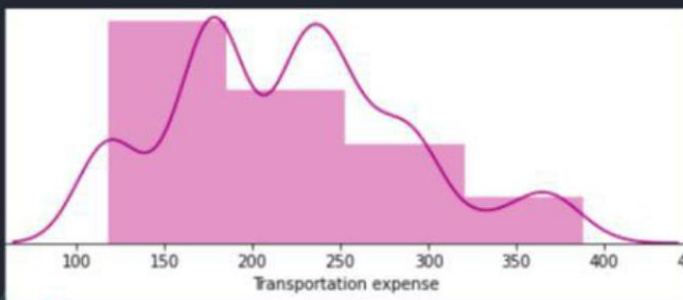
Business Objective

To perform clustering and to identify top contributors for the absenteeism at workplace.



Made with VISME

Understanding Cleaned Data



MODEL SELECTION

	kmeans	AGLO	DBSCAN
without dimensionality reduction	0.410	0.410	0.421
with dimensionality reduction	0.492	0.515	0.439

AGGLOMERATIVE CLUSTERING + PCA takes the first spot with a score of 0.515, so we choose this model.



Solutions & Conclusions

1 CLUSTER

2 CLUSTER



0 CLUSTER


1

Season Wise Cluster Predictions

The company would have activities where so the employee would receive variable pay/bonus/coupons.



Solutions & Conclusions



2

Days Wise Cluster Predictions

Fridays in summers can be given a permit of work from home, some productivity is always better than no productivity



Made with VISME

Solutions & Conclusions

1 CLUSTER

2 CLUSTER



0 CLUSTER

3

Absenteeism Hour Wise Cluster Predictions

Since majority of the employees get off work early by 2-3 hrs., activities or team lunches can be planned on those days.



Solutions & Conclusions




4

Absenteeism Reason Wise Cluster Predictions

1. Companies can conduct medical camps in office hours.
2. Due to long sitting hours companies can get stand up desks for employees



Made with VISME



Thank you!

By: Neha J Kotwal



Made with VISME