


Home

Overview

Demography





ATM TRANSACTIONS REPORT

What is Daily Trends of Transactions

State ● Enugu ● Federal Capital Territory ● Kano ● Lagos ● Rivers State

Transaction...



What is the Relationship between Average Amount & Average Duration?

Enugu Federal Capital Territory Lagos 9/3/2022 Kano



1/1/2022 10/29/2022 12/24/2022 3/19/2022 5/14/2022 7/16/2022 8/6/2022

TransactionType ● Withdrawal

What is the Average Transaction Amount by State & Type?



TransactionTypeName ● Withdrawal

Transaction Type

- ☐ Balance Inquiry
- ☐ Deposit
- ☐ Transfer
- ☒ Withdrawal



Transaction Amount

26bn



Transaction Count

1M

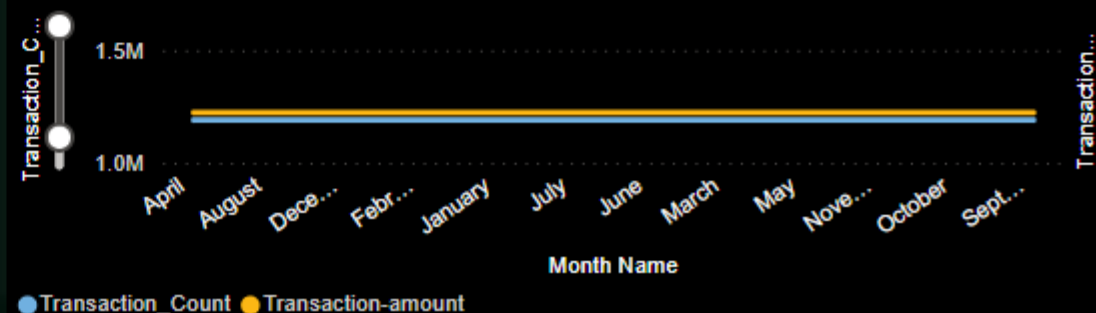


Utilization Rate

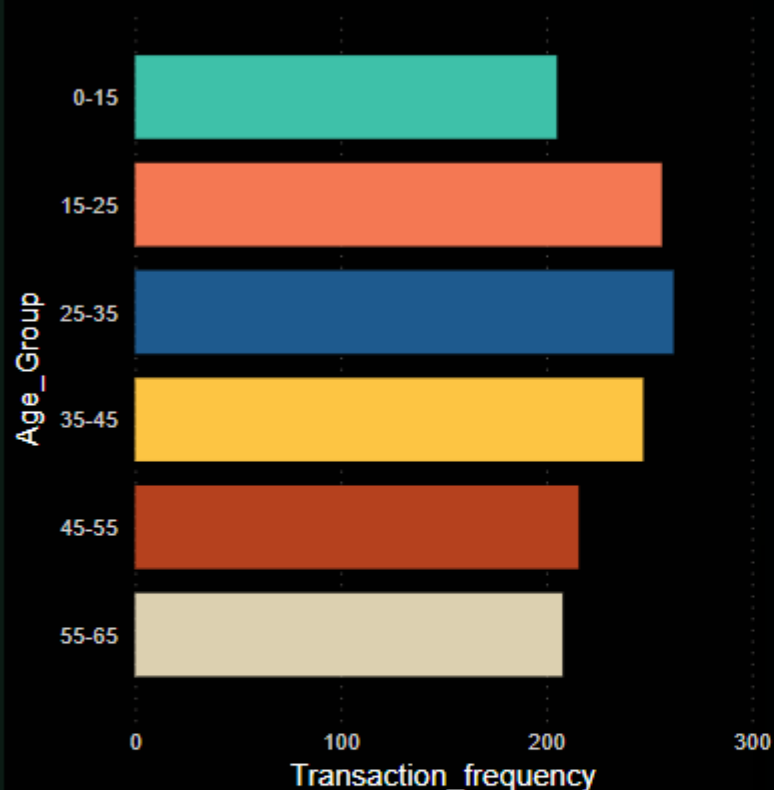
0.03

TransactionTypeName	Transaction_Count	Transaction_frequency
Withdrawal	1189851	134.92
Total	1189851	134.92

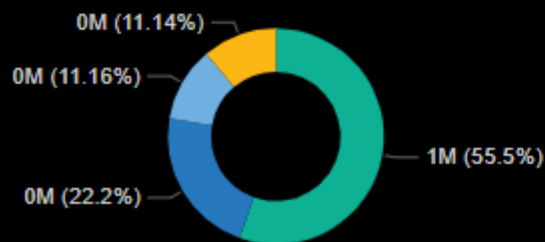
What is the Trend of Transaction Amount & Count?



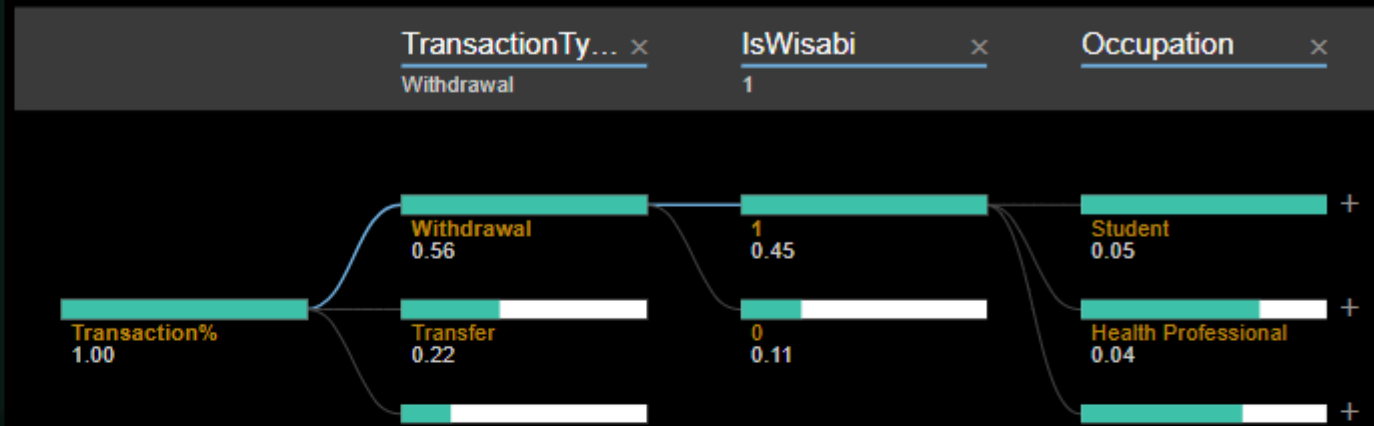
Transaction_frequency by Age_Group



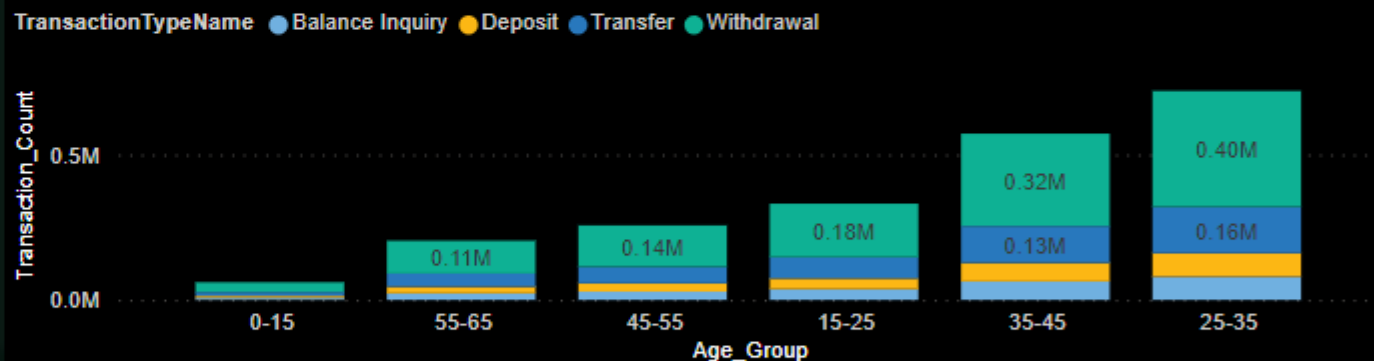
Transaction_Count by TransactionTypeName



What is the Transaction Distribution by Demography?



What is the Transaction Count by Age Group & Transaction Type?



What is the Average Duration by State & Transaction Type?

