

Credit Card Transaction Report

Revenue

55M

Total interest

8M

Total_trans_amt

45M

Total_trans_count

656K

Q4

Q3

Q2

Q1

Med

Low

High

Silver

Blue

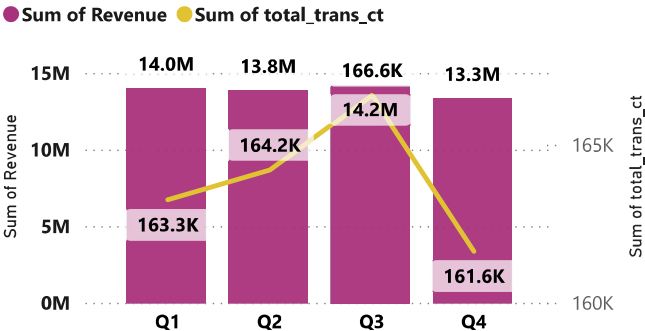
Gold

Platinum

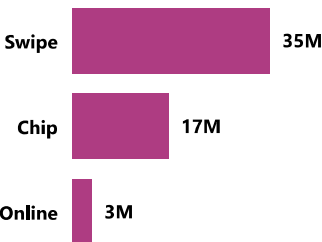
F

M

Revenue total trans count



Revenue by Expenditure type

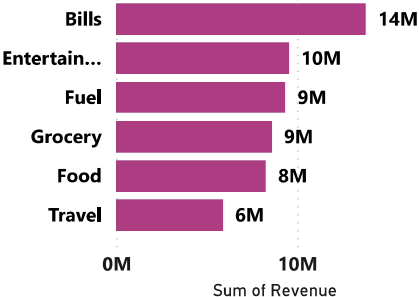


week_start_date

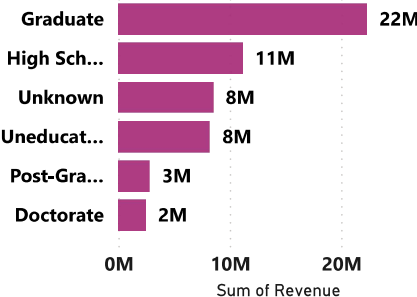
All

card_category	Sum of Revenue	Sum of total_trans_amt	Sum of interest_earned
Blue	4,61,39,397.74	36957875	64,95,887.74
Gold	24,54,072.16	2024078	3,73,784.16
Platinum	11,35,608.05	953314	1,61,629.05
Silver	55,86,332.28	4586746	8,12,081.28
Total	5,53,15,410.23	44522013	78,43,382.23

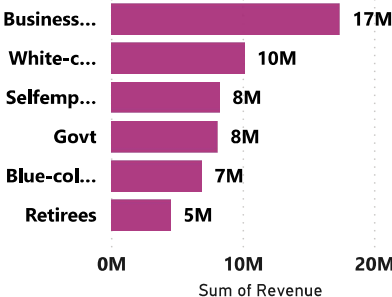
Revenue by Expenditure type



Revenue by Education level



Revenue by customer job



Revenue by Expenditure type

