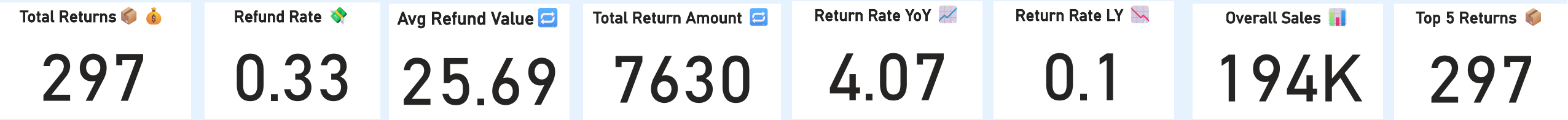


Employee Returns and Performance Dashboard in United States

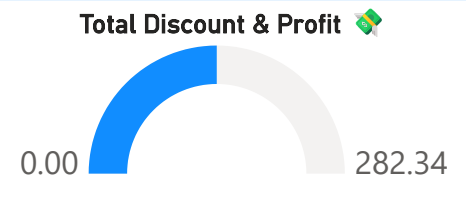
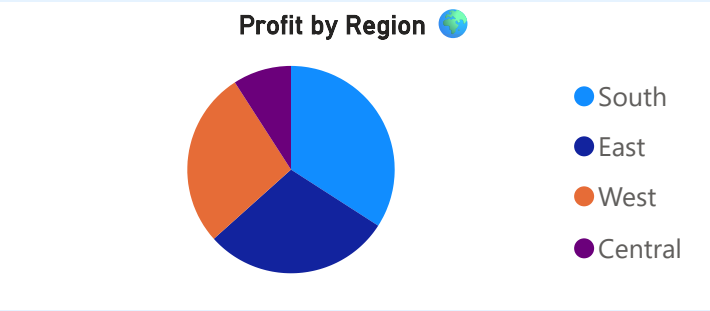


Most Recent Order

12-Dec-2016

First Order Date

05-Feb-2014



Sales by Ship Mode

97917

Order_ID	Region	Sum of Sales	Ship_Date	Return_Amount	Customer_Name
CA-2014-160773	South	575.92	07 May 2014	575.92	Laurel Workman
CA-2014-133690	West	218.75	08 May 2014	218.75	Bruce Stewart
CA-2014-126522	West	53.94	09 May 2014	53.94	Larry Tron
CA-2014-153150	West	19.92	07 June 2014	19.92	Dorris liebe
CA-2014-164861	Central	25.92	12 June 2014	25.92	Matthew Clasen

Total

1,93,610.76

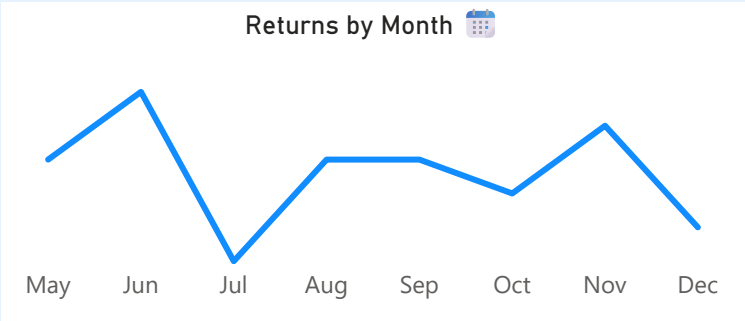
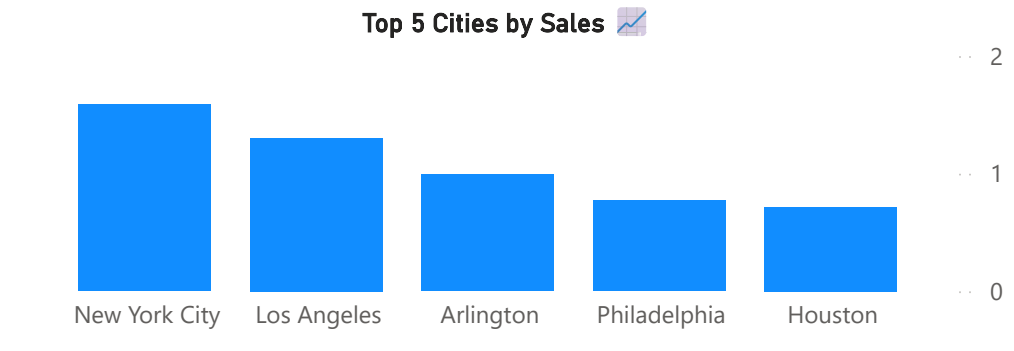
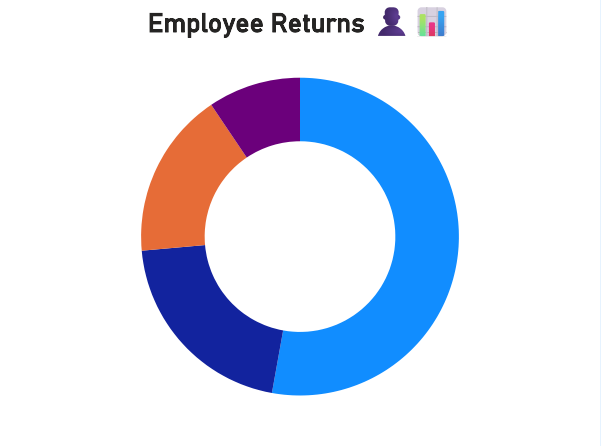
Order Count

892

2014
Year

2015
Year

2016
Year



Ship_Mode

☐ First Class

☐ Same Day

☐ Second Class

☐ Standard Class

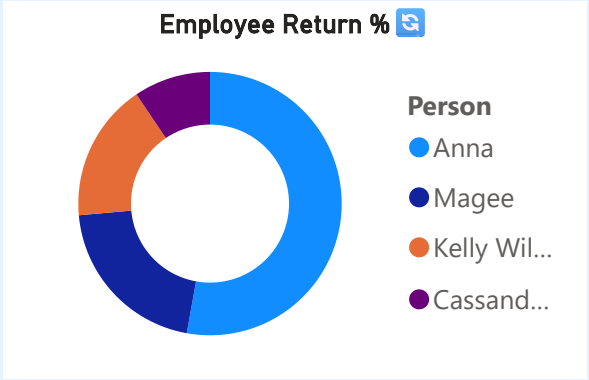
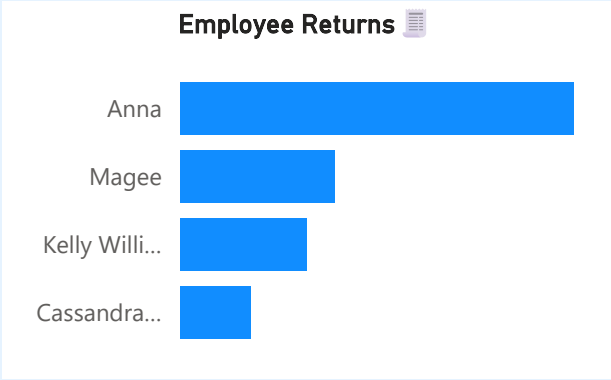
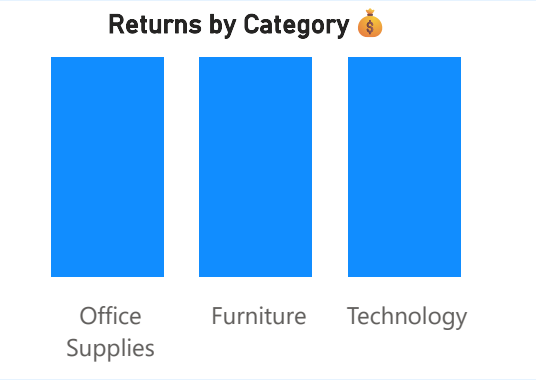
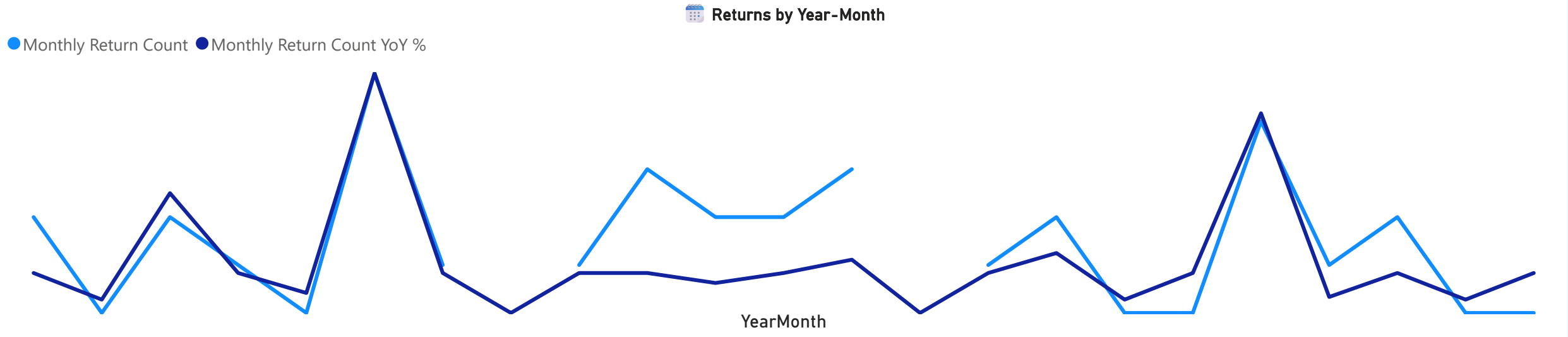
Region

☐ Central

☐ East

☐ South

☐ West



Customer_Name	Customer Return Amount
Allen Goldenen	4.70
Andrew Gjertsen	418.32
Andy Yotov	91.96
Arthur Gainer	411.33
Berenike Kampe	14.02
Brian Derr	232.40
Total	7,629.88

Category	Return Count	Sum of Return_Amount	Avg Return Value	Return Rate %
Furniture	11	2,061.30	187.39	0.05
Office Supplies	32	3,571.73	111.62	0.06
Technology	10	1,996.85	199.68	0.06
Total	53	7,629.88	143.96	0.06

Person	Return Count (Employee)	Return Count LY (Employee)	Return Count YoY Diff (Employee)
Magee	11	8	3
Kelly Williams	9	7	2
Cassandra Brandow	5	1	4
Anna	28	19	9
	244		244
Total	297	35	262