


Initialize ReactJS Single-page Application

Prepared By,
Neha Ramchandani
Software Developer
Tark Technologies LLP

**Workshop on Introduction to web development
using ReactJS**


March 3, 2022 | 10:00 A.M.
Parul University, Vadodra



Before moving forward with Create React App, Make sure you had accomplished the required installation on your machine.

If not then you can visit the installation guide [here](#)

Create React App



For building a new single-page application in React, we will use the create-react-app toolchain which will help us to create a new react app with zero configuration.

With the help of the package runner tool npx and create-react-app toolchain to create our first react app my-app.

```
npx create-react-app my-app
```

Start React App



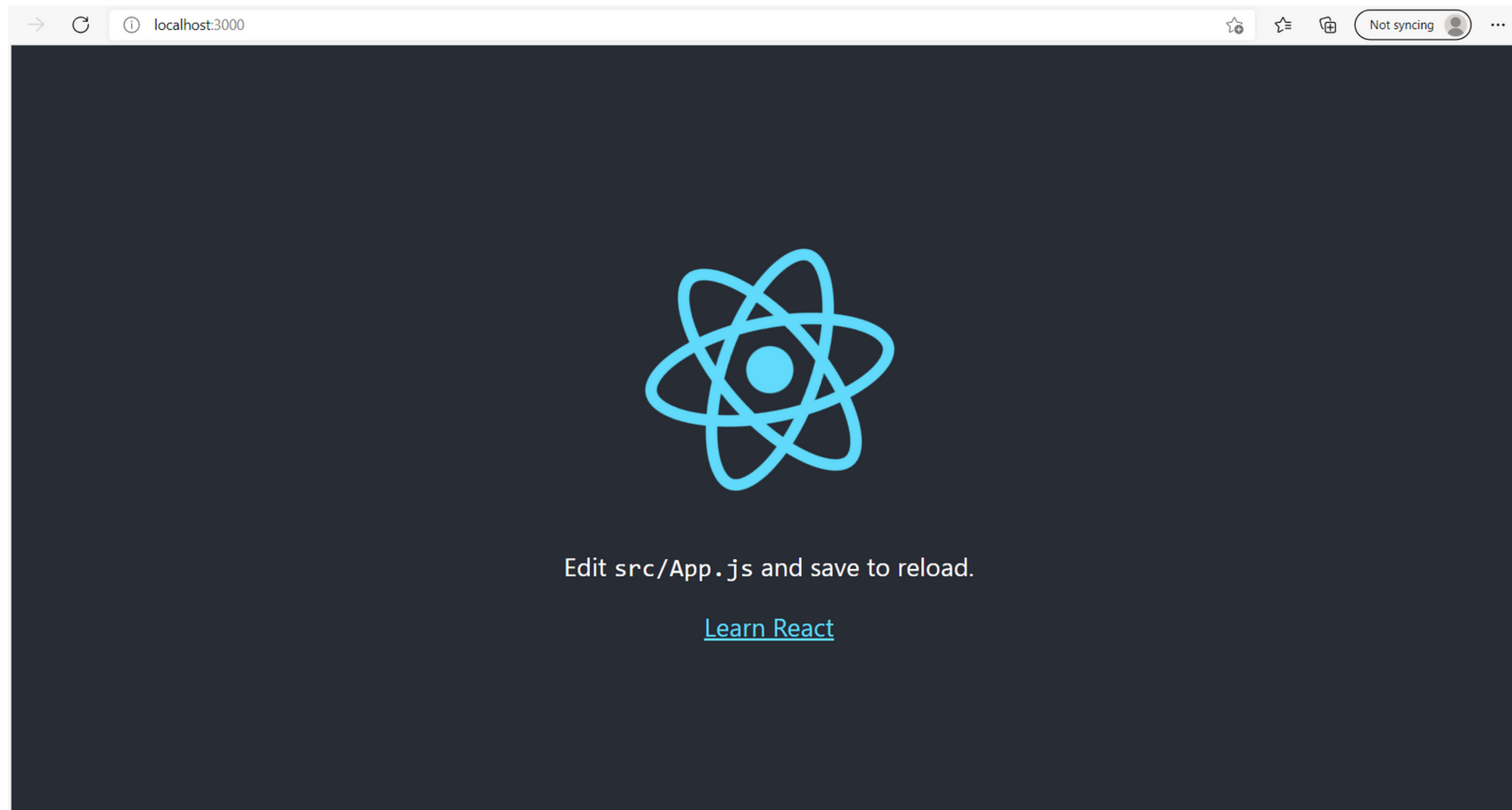
After initialization, we go to our project directory


```
cd my-app
```

Let's start our react app using below command

```
npm start
```

Welcome to the world of React!





References:

- [1] create-react-app <https://github.com/facebook/create-react-app>
- [2] npx <https://medium.com/@maybekatz/introducing-npx-an-npm-package-runner-55f7d4bd282b>

Thank you!



Feel free to send in any questions to
neha.ramchandani@tarktech.com.