

Kimia Farma Performance Analytics

(2020-2023)

Tanggal Transaksi

Rating Transaksi

Nama Produk


Branch Provinsi

Branch Kota

Nama Branch

Rating Branch

Pilih Rentang Tanggal ▾




Cari produk ▾

Cari provinsi ▾

Cari kota ▾

Cari Nama ▾



Total Transaksi

672,5 rb

Total Pendapatan

347,0 M

Total Keuntungan

98,5 M

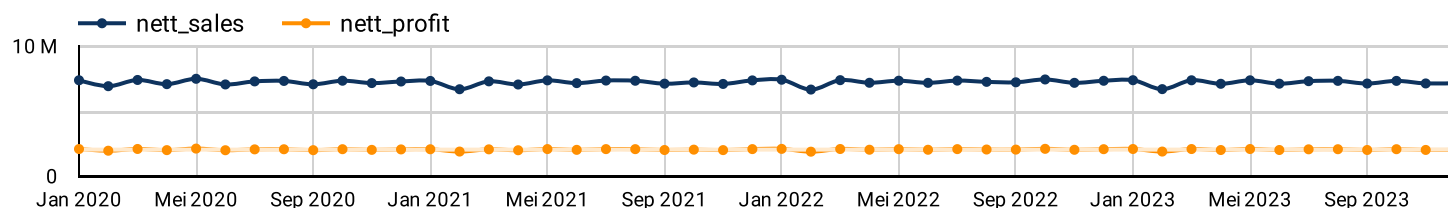
Rating Cabang

4,4 avg

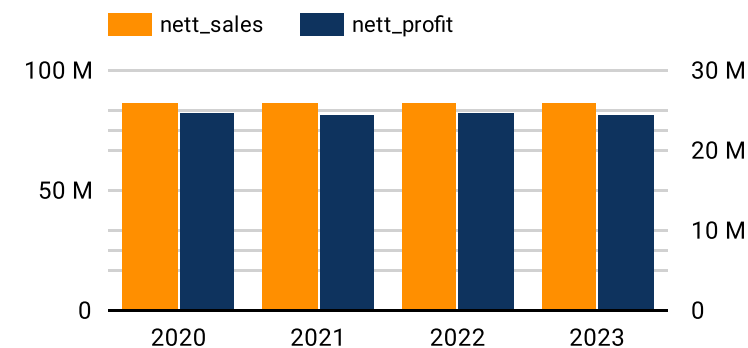
Rating Transaksi

4,0 avg

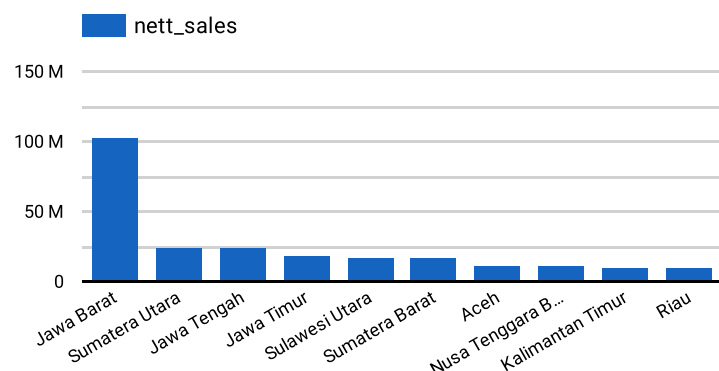
Monthly Performance



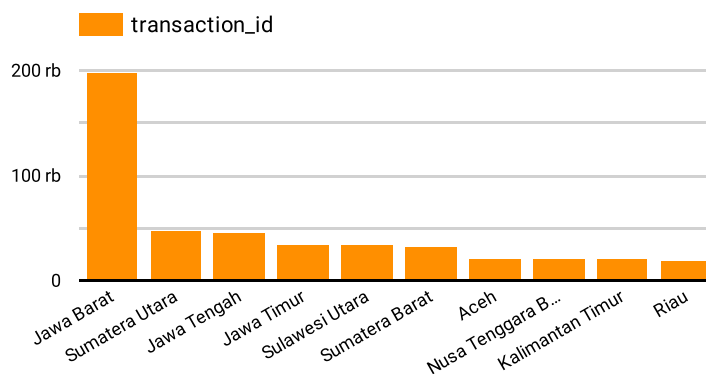
Yearly Performance



Top 10 Sales By Province



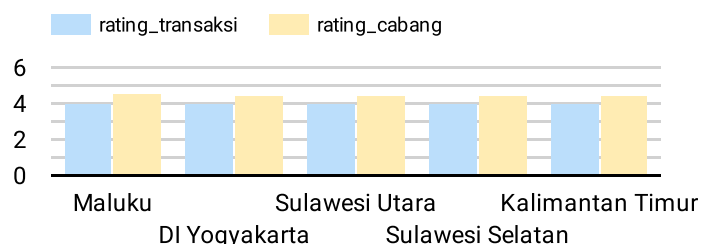
Top 10 Trasaction By Province



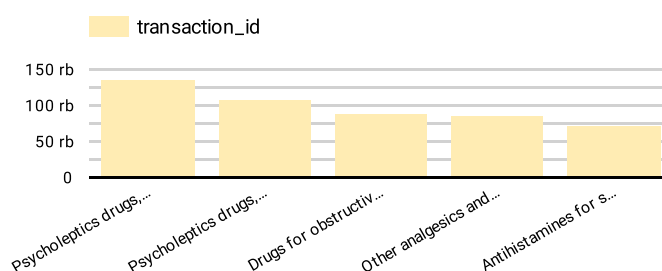
Indonesia's Geo Map Total Profit



Top 5 Branched Based on Rating



Top 5 Product By Transaction



Top Product By Profit

