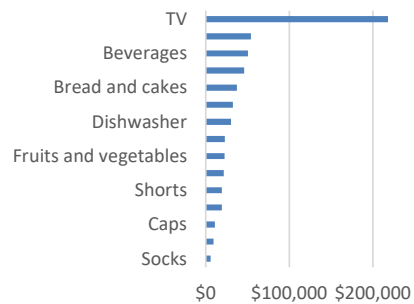


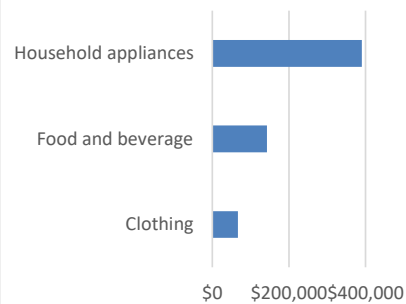
## ABC Ltd Delivery Company Dashboard

| Total Net Profit     | Year             |                  |                  |                  |
|----------------------|------------------|------------------|------------------|------------------|
| Product              | 2013             | 2014             | 2015             | 2016             |
| Clothing             | \$10,949         | \$20,122         | \$15,285         | \$20,216         |
| Food and beverage    | \$35,552         | \$37,503         | \$32,114         | \$37,446         |
| Household appliances | \$89,468         | \$91,481         | \$100,487        | \$109,081        |
| <b>Grand Total</b>   | <b>\$135,969</b> | <b>\$149,106</b> | <b>\$147,887</b> | <b>\$166,743</b> |

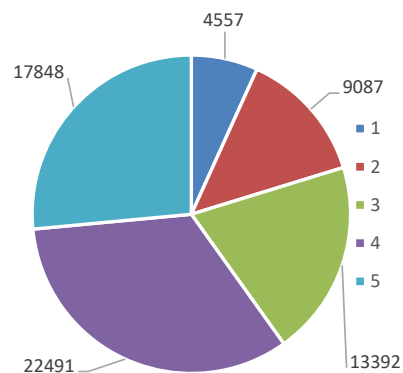
### Sub-category by Net Profit



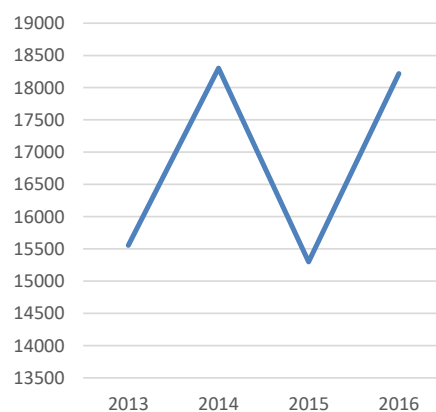
### Category by Net Profit



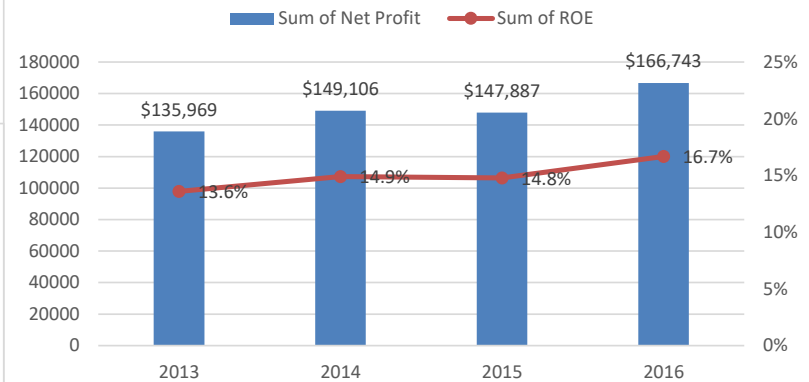
### Number of reviews



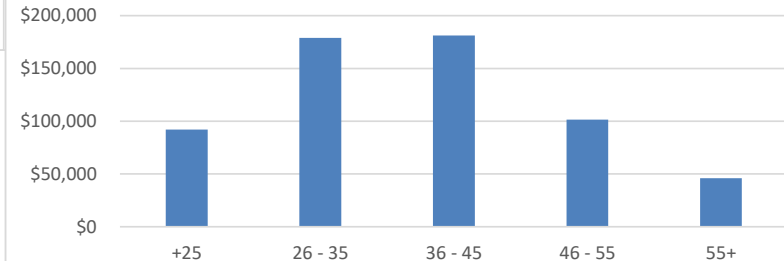
### Number of Orders by Year



### Net Profit and ROE by Year



### Net Profit by Age



Total Net Profit  
\$29,802 \$242,948



Powered by Bing  
© GeoNames, Microsoft, TomTom

Total Net Profit

**\$599,705**

Number of Orders

**67375**