



# ROAD ACCIDENT ANALYSIS

Weather Condition

All

Road Surface

All

Total CY Casualties

195.7K

-11.9%

Total CY Accidents

144.4K

-11.7%

CY Fatal Casualties

2.9K

-33.3%

CY Serious Casualties

27.0K

-16.2%

CY Slight Casualties

165.8K

-10.6%

## Casualties by Vehicle Type



Agricultural  
399



Bike  
15610



Bus  
6573



Car  
155804

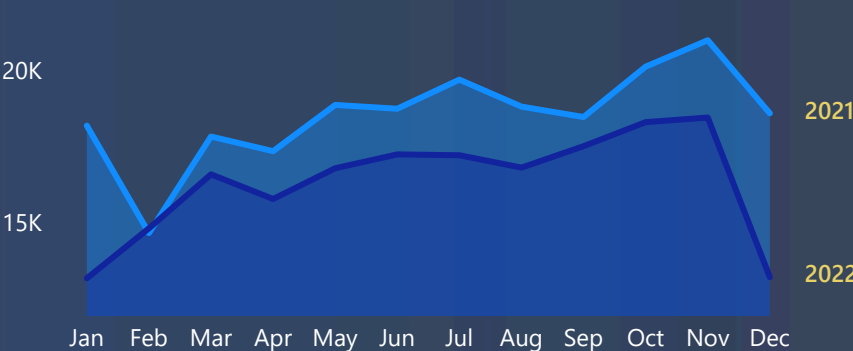


Others  
1446

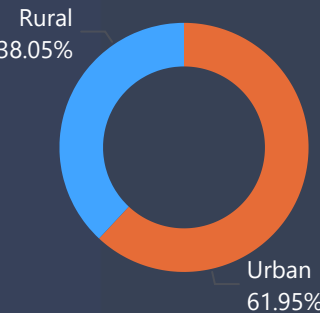


Van  
15905

## CY Casualties vs PY Casualties Monthly trend



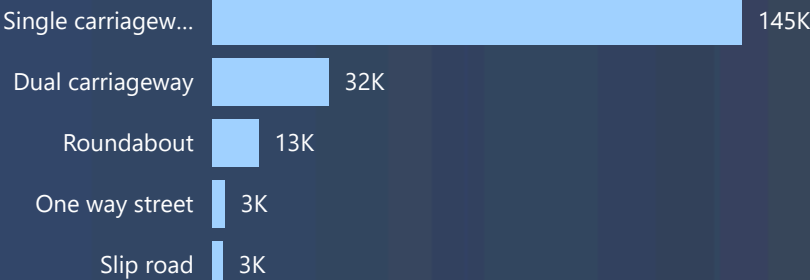
## Casualties by Urban/Rural



## Casualties by Location



## Casualties by RoadType



## Casualties by Light Conditions

