
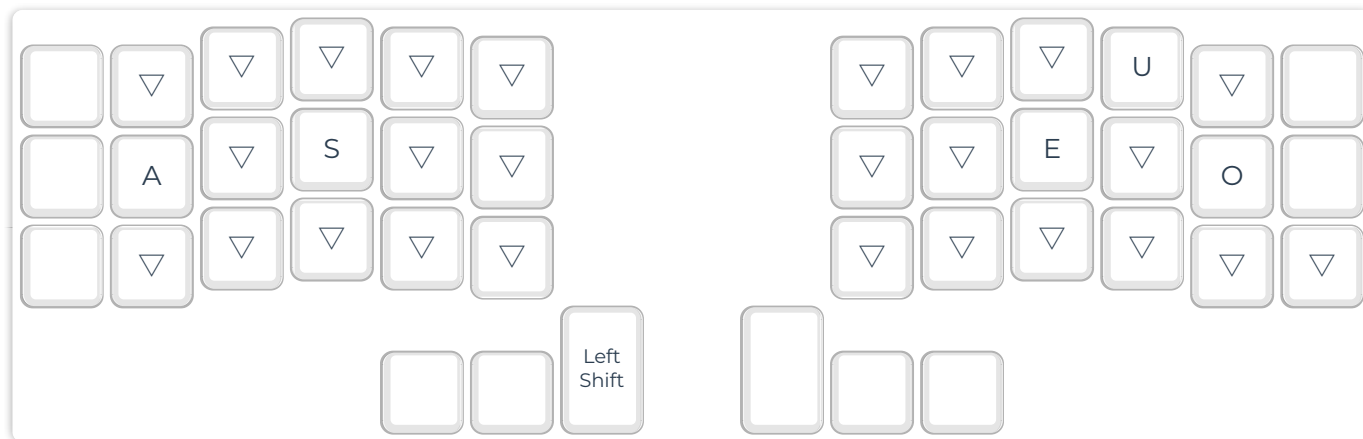


Keyboard	crkbd/rev1
Layout	LAYOUT_split_3x6_3
Author	Jens Neuha1fen
Date	2/19/2022 9:03:40 PM
Source	https://github.com/qmk/qmk_firmware/tree/master/keyboards/crkbd/rev1
Notes	My awesome keymap

Layer 0




Layer 1



[illegible]

A diagram of a keyboard layout. The keys are arranged in a grid. The top row contains keys with symbols: $!$, $@$, $:$, and $-$. The second row contains keys with symbols: \backslash , $<$, $\{$, $($, and $[$. The third row contains keys with symbols: $|$, $>$, $\}$, $)$, and $]$. Below these rows are two larger rectangular keys, one of which is labeled $MO(4)$. To the right of these keys is a section with a grid of keys labeled with numbers: $=$, 7 , 8 , 9 , $+$, $*$, 4 , 5 , 6 , $-$, 0 , 1 , 2 , 3 , $/$. Below this grid are two more keys, one of which is labeled ∇ .

Layer 4



Layer 5

