

## Name    TableComplexeEnhanced Version

Updated by Mathias PFAUWADEL    1.4

## Patch Notes

- 1.4 : Allow you to open URL in new Tab
- 1.3 : Adding popOut
- 1.2 : Allow you to rename the label of a column
- 1.1 : Boolean property are now, display as check and cross in tableComplexe AND propertyGroup
- 1.0 : 1st version working














## TBD

- More Options

## Description

Allow you have option when displaying a tableComplexe(title, size of the table, size and order of column, disable all filter in one click.. )

## Screen Shot

Options	Projet ()	Catégorie	Code	Criticité	Pondération (0 - 100)	Evaluation	Nom
	o Catalogue de Services Entreprise	3 - Exigence Réglementaire	Ex10	3 - Criticité Haute	90	3 - Exigence satisfaite	Catalogue Structuré des services offerts
	o Catalogue de Services Entreprise	1 - Exigence d'Affaires	Ex11	2 - Criticité Moyenne	75	2 - Exigence partiellement satisfaite	Evaluation continue de la qualité de services
	o Catalogue de Services Entreprise	2 - Exigence TI	Ex12	3 - Criticité Haute	90	2 - Exigence partiellement satisfaite	Association Services Applications
	o Catalogue de Services Entreprise	4 - Exigence Contractuelle	Ex13	2 - Criticité Moyenne	50	1 - Exigence non satisfaite	Gestion des contrats de services
	o Régularisation du Déchargement	1 - Exigence d'Affaires	Ex1E	3 - Criticité Haute	90	3 - Exigence satisfaite	Chaque camion arrivé doit être déchargé
	o Régularisation du Déchargement	4 - Exigence Contractuelle	Ex2	2 - Criticité Moyenne	50	3 - Exigence satisfaite	Refouler les livraisons comportant des erreurs
1 - 17 of 17 items							
Organisation							
Catégorie	Description	Nombre d'employés	Nom	Options			
Groupe	Description de l'entité organisationnelle	5	Achats				
Unité	Description de l'entité organisationnelle	8	Architecture d'Entreprise				
Unité	Description de l'entité organisationnelle	10	Centre d'appels				
Unité	Description de l'entité organisationnelle	10	Comptabilité				
Non défini		0	Corporation				
Non défini		10	Direction Canada				
Département	Description de l'entité organisationnelle	58	Direction France				
Direction							
1 - 47 of 47 items							

## Options

(to be configure in

C:\Casewise\Evolve\Site\bin\webDesigner\custom\Marketplace\libs\TableComplexeEnhanced\src\TableC

```

var TableComplexEnhancedConfig = {
  itemPerPage : [5, 12, 42, 9999],
  title : true,
  urlText: "Cliquez Ici",
  openInNewTab: true,
  clearFilterAtStart : true,
  clearButtonName : 'Clear All Filters',
  popOut: true,
  exigence_grid : {
    heightPercent : 2,
    column : {
      1 : {order : 7, size : 200},
      2 : {order : 3, size : 200},
      3 : {order : 2, size : 200},
      7 : {order : 1, size : 400}
    }
  },
  organisation_1624544826 : {
    heightPercent : 2,
    column : {
      1 : {order : 4, size : 100, name: "newname"},
      2 : {order : 1, size : 200},
      4 : {order : 2, size : 200}
    }
  },
  transformation_457481980j: {
    popOutName: "transformation2_diagram_popout"
  }
};

```

## Item Per Pages:

```
itemPerPage : [5, 12, 42, 9999],
```

Use the line to configure the number of items per pages. When you ``arrive on the page, the number of item per page will always be 50.

## Title:

```
title : true,
```

Put true if you want the title to be display, the title will be the nodeName.

## urlText :

Select the text to introduce the link, usually click here

## openInNewTab :

If you click on a link it will open it in a new tab

## clearFilterAtStart:

```
clearFilterAtStart : true,
```

Put true, if you want the column filter to be cleared at start

## clear Button Name:

`clearButtonName : 'Clear All Filters',`  
Choose the label of the Clear filter button

## popOut button:

`popOut: true`  
Put true if you want to activate popOut button

## popOut Name:

By default, the table will try to load the default popout, `{objecttype}_diagram_popout`  
But you can specify a popOut by node

```
`transformation_457481980: {  
  popOutName: "transformation2_diagram_popout"  
}`
```

If your popOut doesn't exist, the button will not be display

## Column order, size and label:

You can choose to change the order of the columns, their size and their label for a selected node.

```
heightPercent : 2,  
column : {  
  1 : {order : 7,size : 200,, name: "newname"},  
  2 : {order : 3,size : 200},  
  3 : {order : 2,size : 200},  
  7 : {order : 1,size : 400}  
}  
,  
organisation_1624544826 : {  
  heightPercent : 2,  
  column : {  
    1 : {order : 4,size : 100},  
    2 : {order : 1,size : 200},  
    4 : {order : 2,size : 200}  
  }  
}
```

In this exemple, `exigence_grid` and `organisation_1624544826` are the nodeID of the tableComplexe we want to apply change order

## Height of a table complexe:

You can modify the height of a table with `heightPercent`.

```
heightPercent : 2,  
column : {  
  1 : {order : 4,size : 100},  
  2 : {order : 1,size : 200},  
  4 : {order : 2,size : 200}
```

```
}  
}
```

You can modify the height of a table to take for exemple half the size of your page, put heightPercent at 2.

## **Cohabitation with other specific**

Here is a list of all the specific and the function they modified. If you have other personnal specific that use the same function, you will need to merge them in to the main.js

[https://docs.google.com/spreadsheets/d/19Mi3LsdQIRuTGFAZiGtLFPGcLhrScWZFTSsm-qQ\\_BiY/edit#gid=0](https://docs.google.com/spreadsheets/d/19Mi3LsdQIRuTGFAZiGtLFPGcLhrScWZFTSsm-qQ_BiY/edit#gid=0)