



ELECTRIC VEHICLE DATA ANALYSIS



CAFV Eligibility
All

EV Type
All

Model
All

State
All

Total Vehicles

150,413

Avg Electric Range

67.83

Total BEV Vehicles

116,745

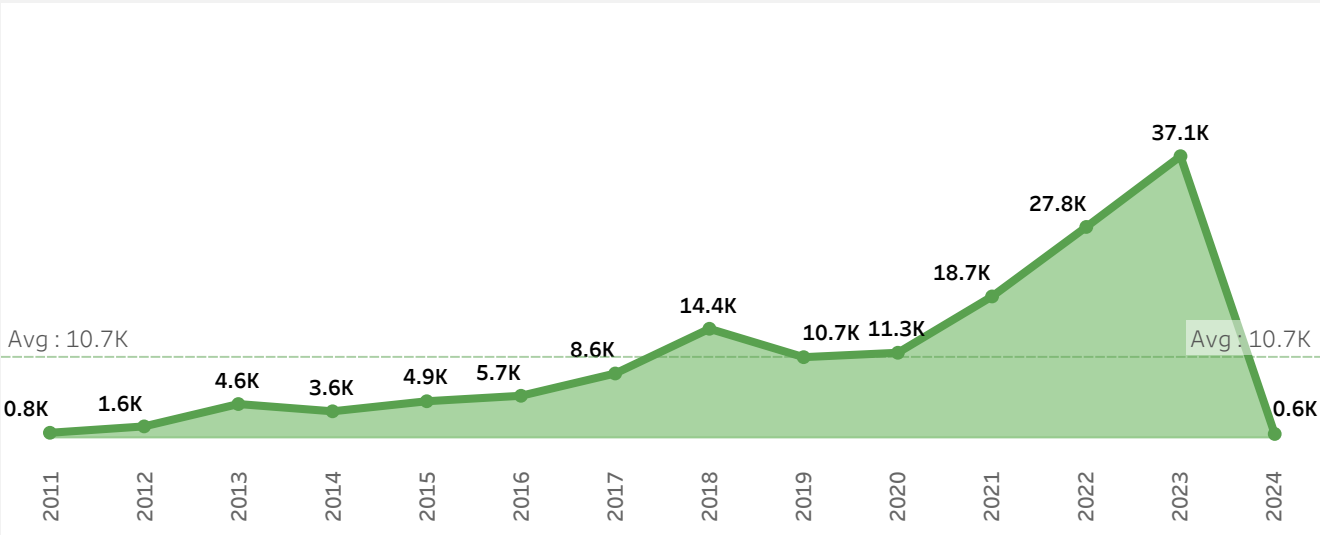
% of Total : 77.6%

Total PHEV Vehicles

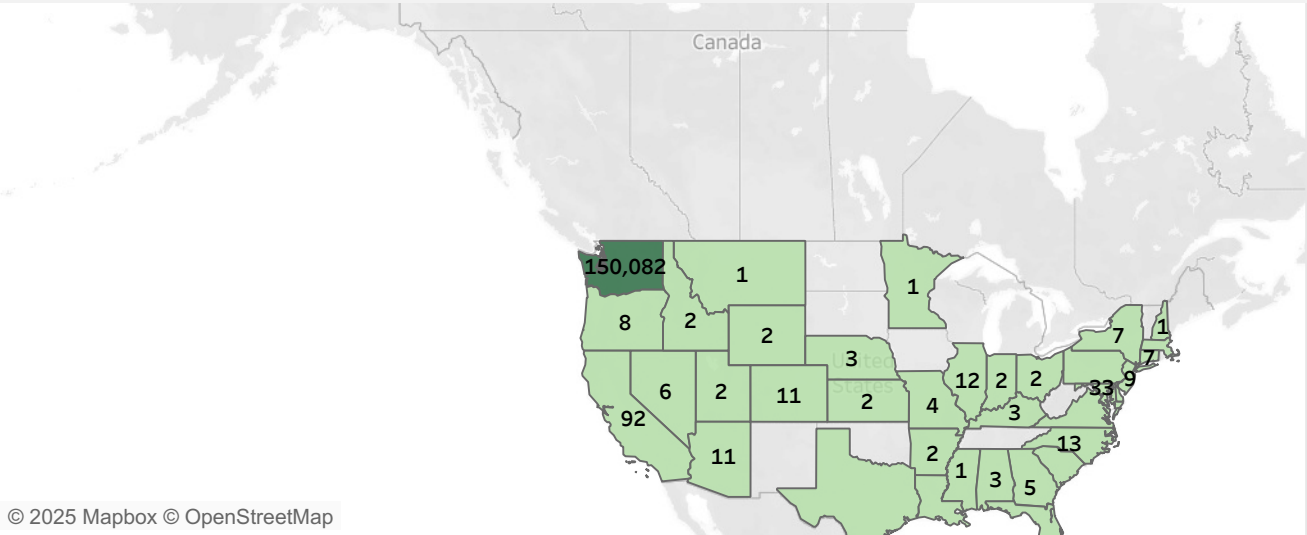
33,668

% of Total : 22.4%

Total Vehicles by Model Year

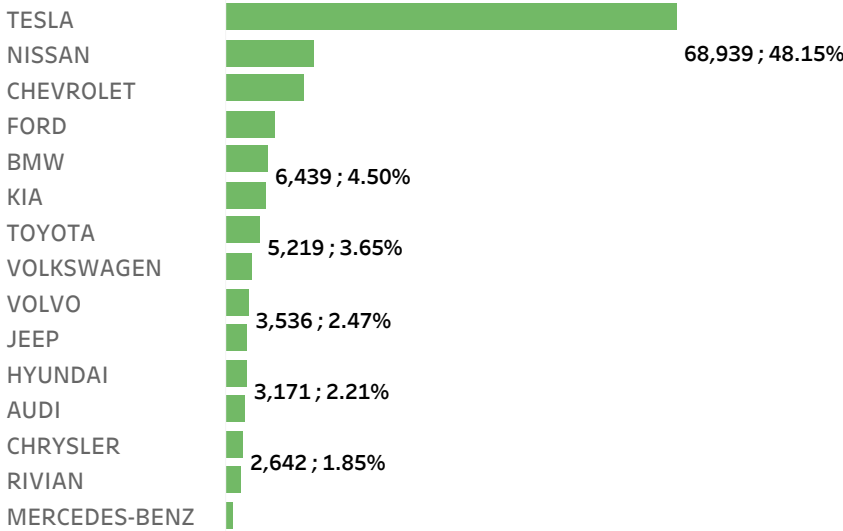


Total Vehicles by State

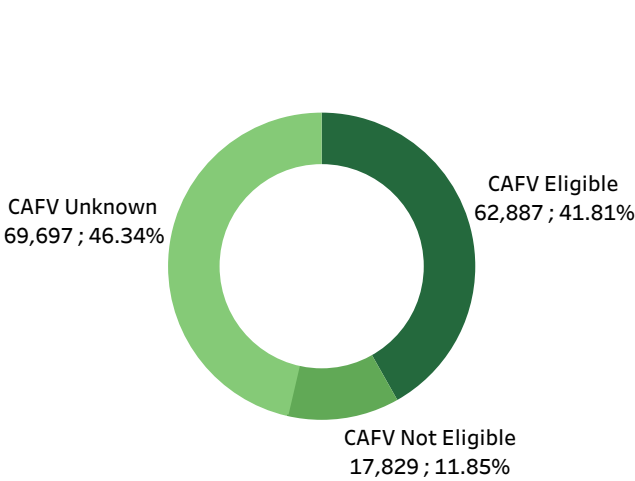


Top 15 Total Vehicles by Make

Top N 15



Total Vehicles by CAFV Eligibility



Top 10 Total Vehicles by Model

Model	Make	EV Type	Total Vehicles	% of Total
MODEL Y	TESLA	BEV	28,501	18.95%
MODEL 3	TESLA	BEV	27,708	18.42%
LEAF	NISSAN	BEV	13,187	8.77%
MODEL S	TESLA	BEV	7,609	5.06%
BOLT EV	CHEVROLET	BEV	5,732	3.81%
MODEL X	TESLA	BEV	5,114	3.40%
VOLT	CHEVROLET	PHEV	4,890	3.25%