



## EMPLOYEE DATA ANALYSIS

### Gender

Female  
Male

### Measure Names

Avg. Job Satisfaction  
Employee Count

### Attrition

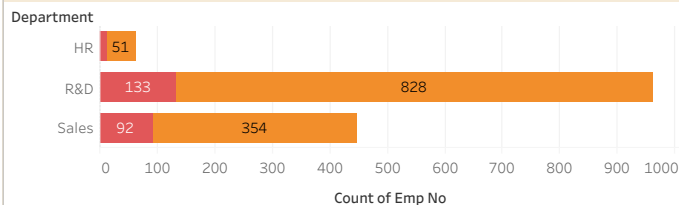
No  
Yes

### Employee Count

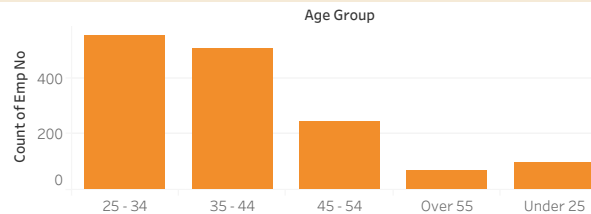
48 572

## Employee Data Analysis

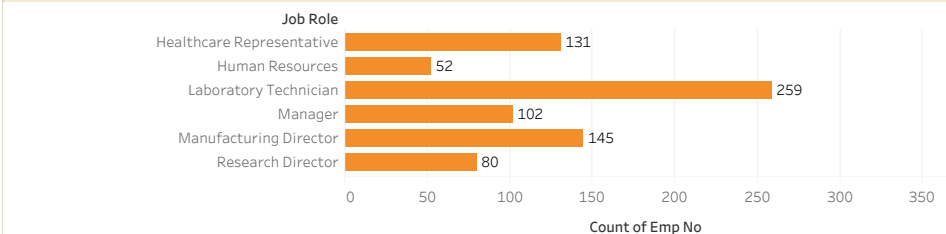
### Attrition by Department



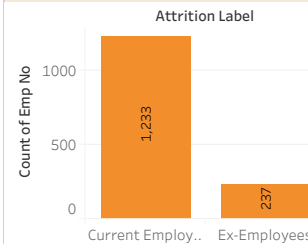
### Age Group Distribution



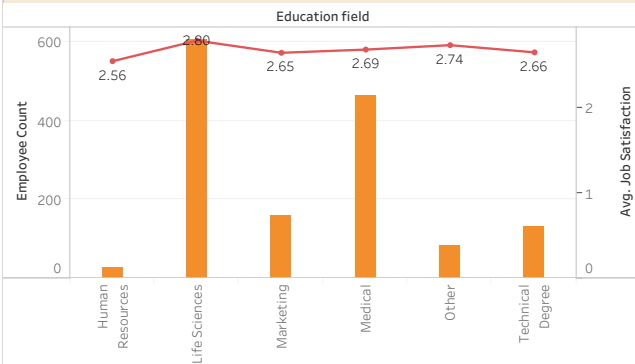
### Employees by Job Role



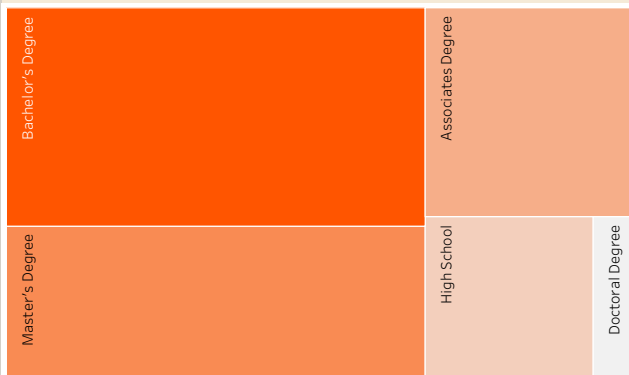
### Attrition Overview



### Education Field and Average Job Satisfaction



### Type of Degree



### Count of Employees

Active Employee	1,233.0
Employee Count	1,470.0

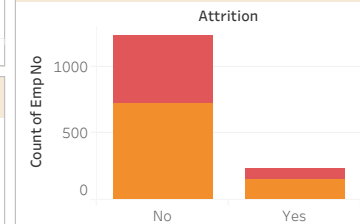
### Travel

Business Travel	
Non-Travel	150
Travel_Frequently	277
Travel_Rarely	1,043

### Job role by Marital Status

Marital Status	
Divorced	327
Married	673
Single	470

### Gender vs Attrition



### Gender

