



MOTOROLA

January

February

March

April

May

June

July

August

Septem...

October

Novemb...

Decemb...

Total Sales

769M



Total Quantity

19K



Transaction

4K

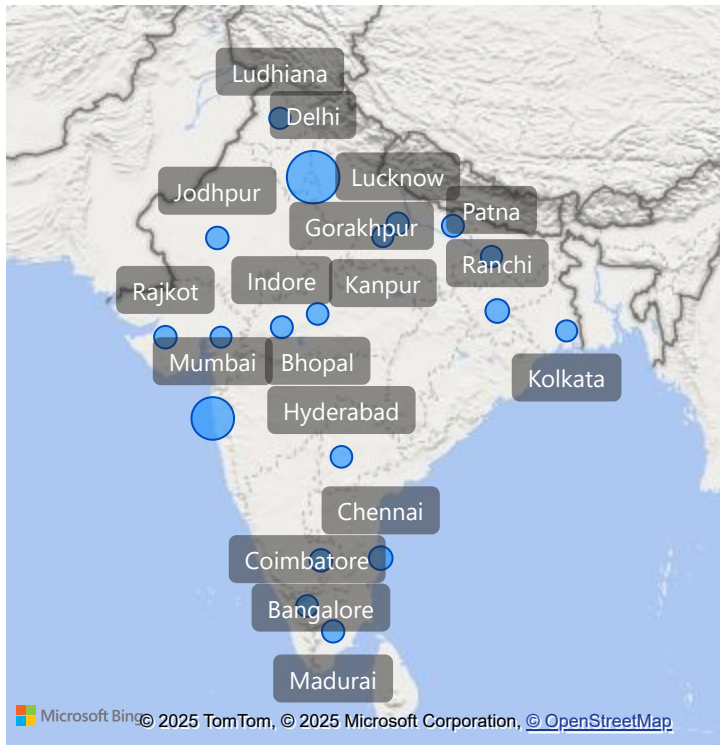


Average

40.11K



Total Sales by City



Microsoft Bing © 2025 TomTom, © 2025 Microsoft Corporation, © OpenStreetMap

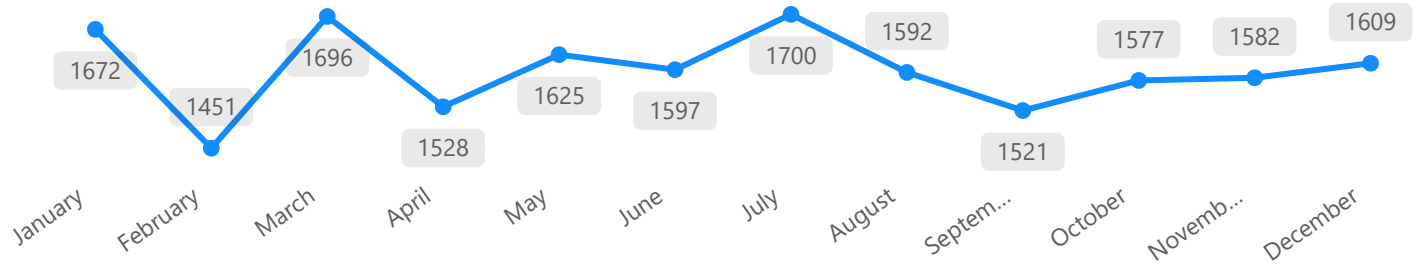
Payment Method

All

Brand

All

Total Quantity by Month



Brand Total Sales Total Qu.

Apple 161615730

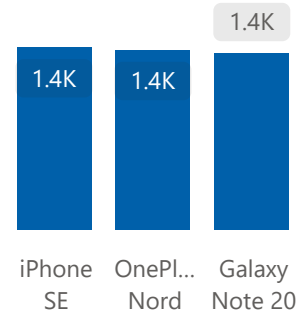
OnePlus 153719439

Samsung 160038055

Vivo 150078428

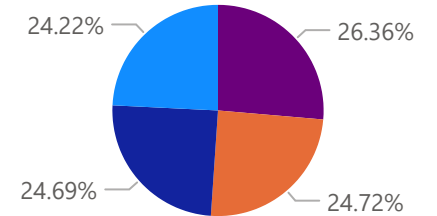
Xiaomi 143753337

Total Quantity by Month

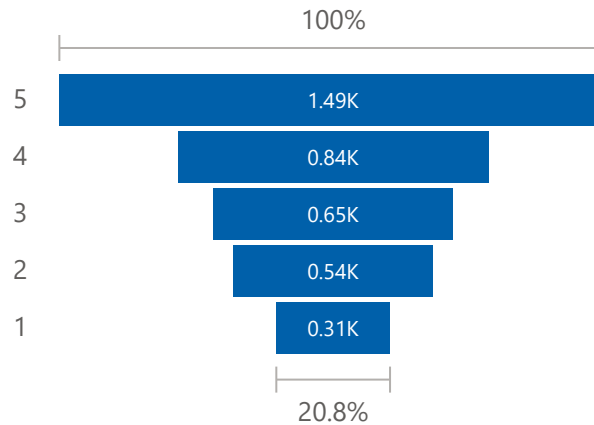


Transaction by Payment Method

Paym... UPI Debit C... Credit C... ▶



Customer Ratings



Total Sales by Day Name

