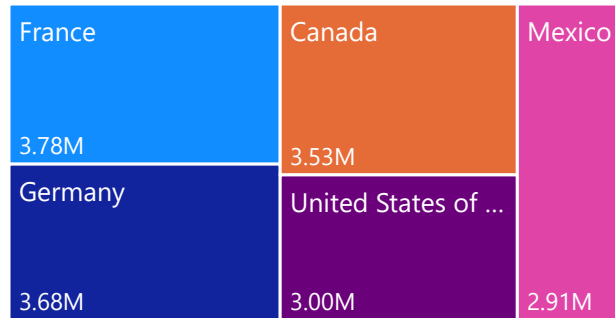


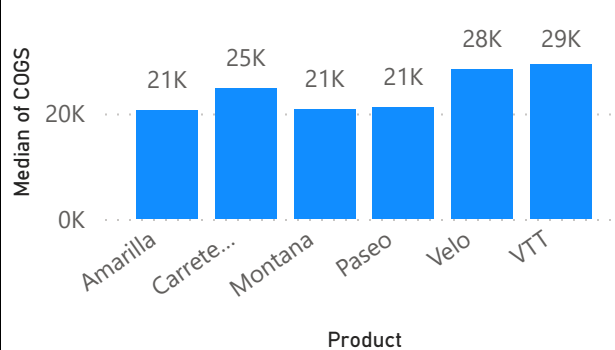
16.89M

Profit

Profit by Country

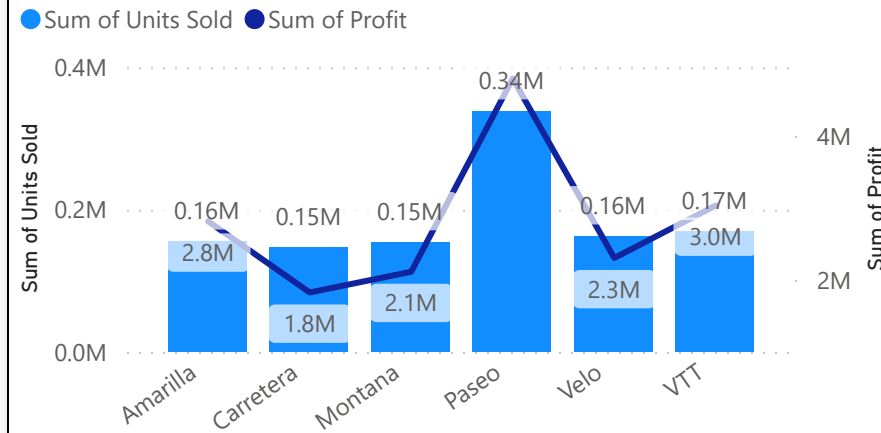


Median of COGS by Product

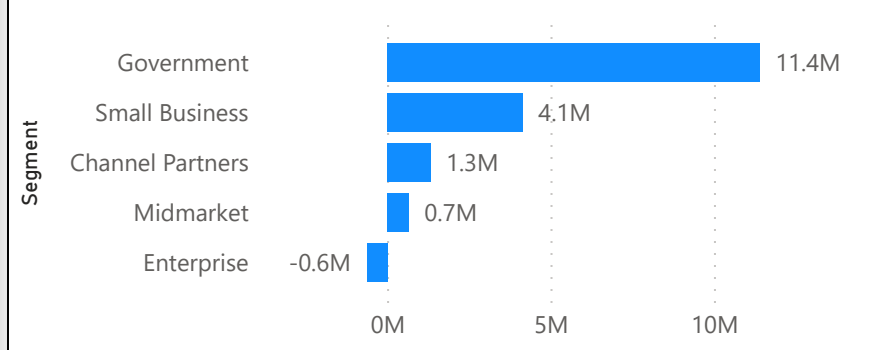


Power BI for Financial Data Analysis

Units Sold and Profit by Product



Profit by Segment



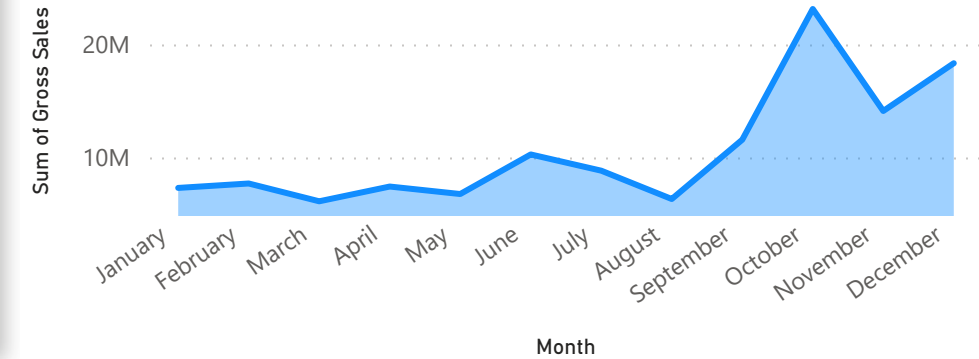
1.13M

Sum of Units Sold

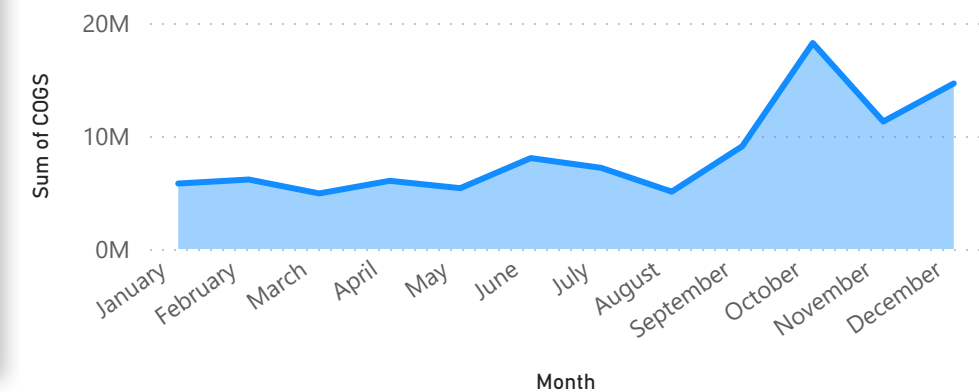
127.93M

Sum of Gross Sales

Sum of Gross Sales by Month



Sum of COGS by Month



| Product | January | February | March | April | May | June | July | August | September | October | November | December | Total |
|-----------|------------|--------------|------------|------------|------------|--------------|------------|------------|--------------|--------------|--------------|--------------|---------------|
| Amarilla | -35,162.55 | 623,275.00 | 139,179.00 | 66,134.40 | -32,255.50 | 126,849.03 | 26,787.54 | 106,916.40 | 635,721.23 | 682,620.89 | 75,846.75 | 398,191.87 | 2,814,104.06 |
| Carretera | 58,392.40 | 62,347.92 | 381,527.00 | 24,140.18 | 39,864.60 | 190,785.75 | 60,198.00 | -46,515.31 | 53,872.32 | 315,991.72 | 49,675.27 | 636,525.04 | 1,826,804.89 |
| Montana | 293,968.40 | 7,220.82 | 35,667.90 | 337,205.50 | 353,733.16 | 115,545.32 | 44,378.65 | 162,685.90 | 364,726.62 | 266,049.36 | 55,395.43 | 78,177.82 | 2,114,754.88 |
| Paseo | 391,609.34 | 91,362.40 | 47,876.05 | 160,125.30 | 403,172.83 | 622,671.81 | 433,175.49 | 64,795.98 | 222,557.12 | 323,605.99 | 1,106,605.22 | 929,880.43 | 4,797,437.95 |
| Velo | 33,366.28 | -20,943.75 | 55,917.36 | 89,802.30 | 23,387.31 | 385,862.35 | 333,606.00 | 71,311.45 | 11,556.90 | 1,079,709.31 | 85,740.28 | 156,676.68 | 2,305,992.47 |
| VTT | 71,854.82 | 385,285.00 | 9,699.56 | 252,576.90 | 40,737.66 | 32,039.56 | 25,720.00 | 431,872.00 | 498,301.08 | 771,803.75 | -3,160.45 | 517,878.14 | 3,034,608.02 |
| Total | 814,028.68 | 1,148,547.39 | 669,866.87 | 929,984.57 | 828,640.06 | 1,473,753.82 | 923,865.68 | 791,066.42 | 1,786,735.27 | 3,439,781.02 | 1,370,102.50 | 2,717,329.98 | 16,893,702.26 |