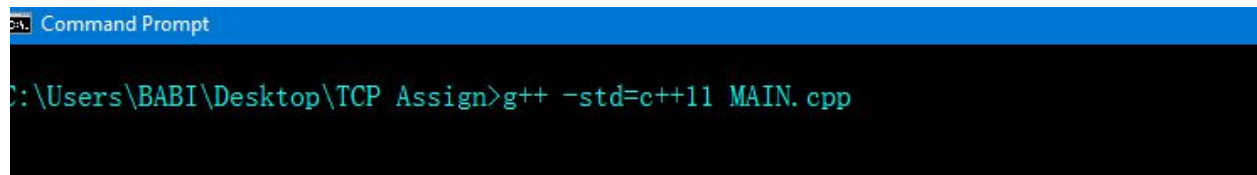


PROJECT PART 2 DOCUMENTATION

COMPLETED BY : NG JIA WAIE (11427 00826)

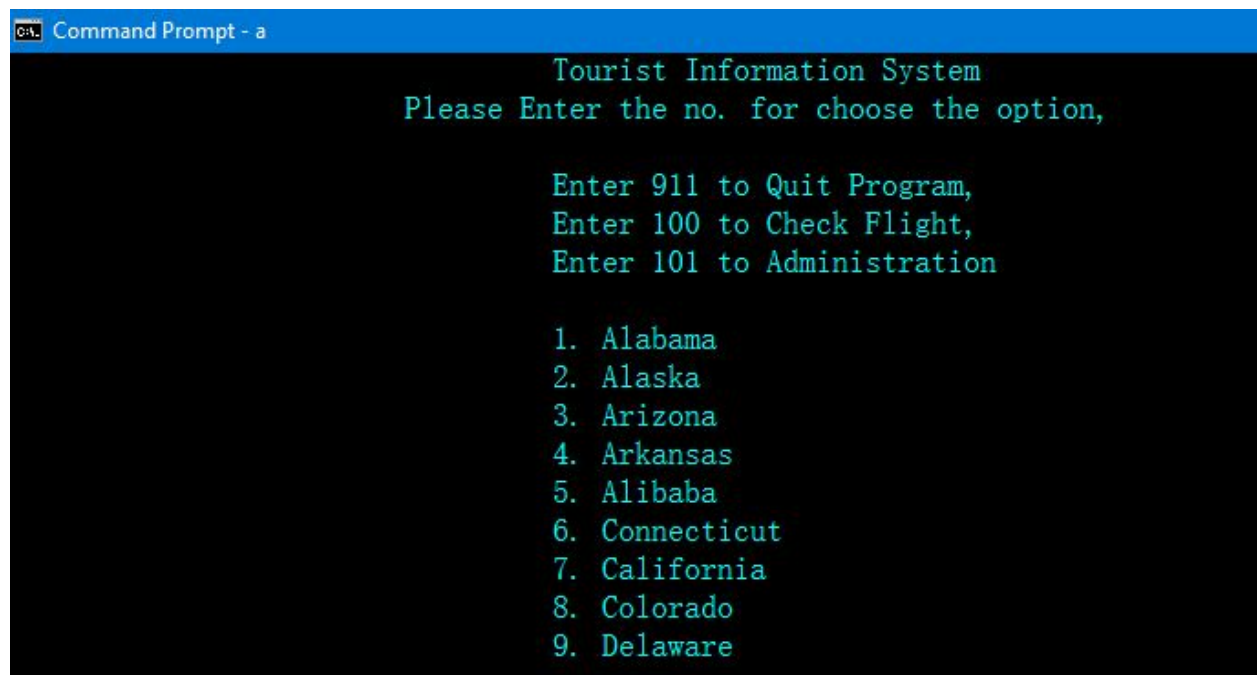
All type of Errors will be handle. After finish operation, it will back to menu.

1. User must compile program by your own.



```
Command Prompt
C:\Users\BABI\Desktop\TCP Assign>g++ -std=c++11 MAIN.cpp
```

Once user compile and launch the a.exe, this menu will be shown.

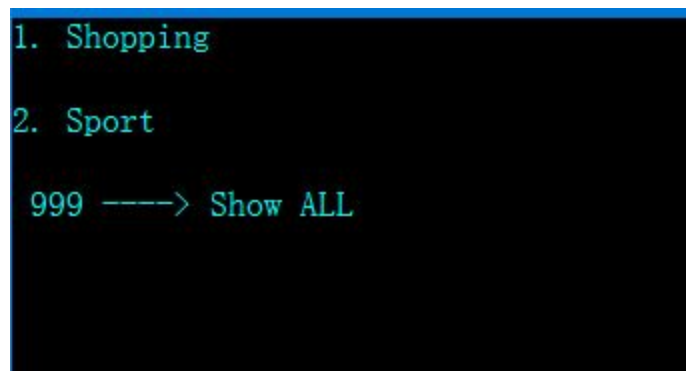


```
Command Prompt - a
Tourist Information System
Please Enter the no. for choose the option,

Enter 911 to Quit Program,
Enter 100 to Check Flight,
Enter 101 to Administration

1. Alabama
2. Alaska
3. Arizona
4. Arkansas
5. Alibaba
6. Connecticut
7. California
8. Colorado
9. Delaware
```

Then, user key in the number of option.



```
1. Shopping
2. Sport
999 ----> Show ALL
```

The program will show the Attraction types of the city. Either By show all or specifically. (Read from data.txt)

- After user input the specific attraction, then it will output the attraction categories, then input again.

```
1 Riverchase Galleria
1
Shopping
Alabama Shopping, Mall that have 200 Number of stores and services
Riverchase Galleria
Press any key to continue . . . ■
```

- Show all

```
1. Shopping
2. Sport
999 ----> Show ALL
999 ←
Shopping
Alabama Shopping, Mall that have 200 Number of stores and services
Riverchase Galleria
Sport
Sport, Play golf in Robert Trent Jones Gold Trail
Outdoor Sport
Press any key to continue . . .
```

FLIGHT MODE (Flight Data get from fff.txt)

```
Tourist Information System
Please Enter the no. for choose the option,

Enter 911 to Quit Program,
Enter 100 to Check Flight,
Enter 101 to Administration

1. Alabama
2. Alaska
3. Arizona
4. Arkansas
5. Alibaba
6. Connecticut
7. California
8. Colorado
9. Delaware

100
```

Flight Menu

```
Flight Path

1 Alabama
2 Alaska
3 Arizona
4 Arkansas
5 California
6 Colorado
7 Connecticut
8 Delaware

Origin --->
```

Flight Error Handle

```
Flight Path

1 Alabama
2 Alaska
3 Arizona
4 Arkansas
5 California
6 Colorado
7 Connecticut
8 Delaware

Origin --->9

Destination --->9

Invalid input, Please input again
Press any key to continue . . . ■
```

Direct Path

```
Flight Path

1 Alabama
2 Alaska
3 Arizona
4 Arkansas
5 California
6 Colorado
7 Connecticut
8 Delaware

Origin --->1

Destination --->1

There is direct path from 1 to 1
Press any key to continue . . . ■
```

Indirect Path

```
Flight Path

1 Alabama
2 Alaska
3 Arizona
4 Arkansas
5 California
6 Colorado
7 Connecticut
8 Delaware

Origin --->1

Destination --->2

There is an indirect path from 1 to 2
Press any key to continue . . . ■
```

No Path

```
Flight Path

1 Alabama
2 Alaska
3 Arizona
4 Arkansas
5 California
6 Colorado
7 Connecticut
8 Delaware

Origin --->1

Destination --->2

There is no path from 1 to 2
Press any key to continue . . . ■
```

ADMIN MODE

```
Tourist Information System
Please Enter the no. for choose the option,

Enter 911 to Quit Program,
Enter 100 to Check Flight,
Enter 101 to Administration

1. Alabama
2. Alaska
3. Arizona
4. Arkansas
5. Alibaba
6. Connecticut
7. California
8. Colorado
9. Delaware

101
```

Input for Admin Mode

```
1. Add new City
2. Remove Existing City
3. Edit Existing City & Attraction
4. Edit Flight


```

Admin Menu

Input 1 or 2 or 3 or 4 to perform operation

ADMIN MODE - 1 - Add new City (New City is Johor)

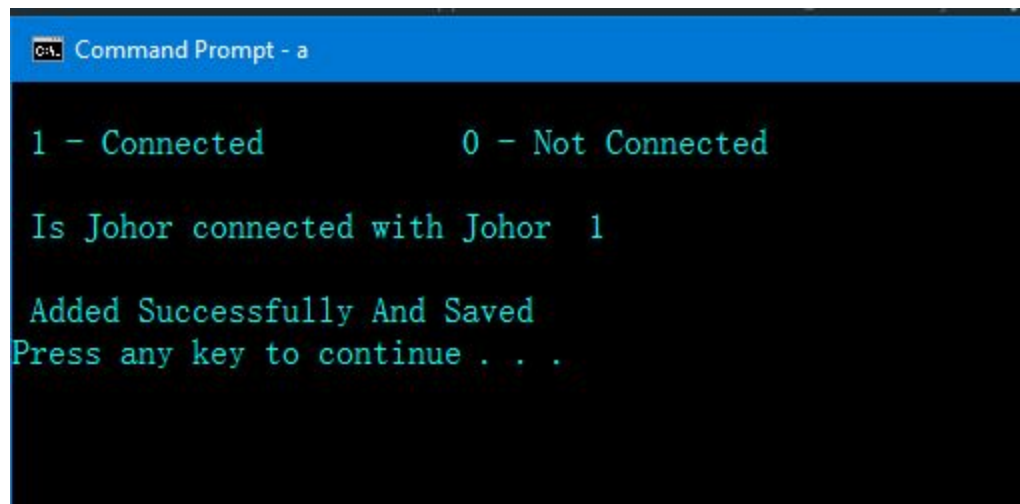
```
Add New City :  
Add City's Name  
Johor  
  
City Attraction Type Option : Culture, Shopping, Sport  
Input either 1 Of the 3 option Above Exactly  
  
Add City Attraction Type  
ZZZ  
Sport  
  
Add Attraction's Detail  
A Nice City  
  
Add Attraction's Catogories  
Huge City  
  
Operation Successfull And Saved  
Press any key to continue . . .
```

Yellow Arrow - Input Accepted by program

Red Arrow - Wrong Input, Will Be ignore.

```
1 - Connected          0 - Not Connected  
  
Is Johor connected with Alabama 1
```

Program will ask user to input whether "Johor" is connected with the other all of city



```
CA: Command Prompt - a

1 - Connected          0 - Not Connected

Is Johor connected with Johor 1

Added Successfully And Saved
Press any key to continue . . .
```

User need to input all of the question, until it show “Added Success”.

Connection Data of Johor will be save to fff.txt.

New City(Johor) will be save into data.txt.

ADMIN MODE - 2 - Remove Existing City

```
Remove Existing City :  
  
1. Alabama  
2. Alaska  
3. Arizona  
4. Arkansas  
5. Connecticut  
6. California  
7. Colorado  
8. Delaware  
9. Johor  
  
Enter City to Delete--->  
9  
  
Delete Successfully And Saved  
  
Operation Successfull And Saved  
Press any key to continue . . .
```

User input city to delete,

City that has been deleted will be remove from data.txt and

Connection flight of Johor with all other cities will be remove and save into
fff.txt.

ADMIN MODE - 3 - Edit Existing City And its Attraction

```
City : Alabama

1 --->    To Delete Specific Attraction
2 --->    To Delete All Attraction
3 --->    To Edit Specific Attraction
4 --->    To Add New Attraction
```

User input the option of city to be edit.

3.1 - To delete Specific attraction

After user input Choice 1,

```
City : Alabama
1. Shopping
2. Sport

Attraction to Delete
```

User input the option of attraction to delete after choosing the specific city

```
Command Prompt - a
City : Alabama
1. Shopping
2. Sport

Attraction to Delete
1

Delete Successfully And Saved

Operation Successfull And Saved
Press any key to continue . . .
```

After User key in the attraction to be delete, delete operation will be process, All changes will be save to data.txt

3.2 - Delete All Attraction of The City

```
Command Prompt - a
City : Alabama

1 ---> To Delete Specific Attraction
2 ---> To Delete All Attraction
3 ---> To Edit Specific Attraction
4 ---> To Add New Attraction

2

Delete All Attraction Successfully And Saved

Operation Successfull And Saved
Press any key to continue . . .
```

After user input Choice 2,
All Attraction of the specific city that chosen will be deleted, All changes will be save to data.txt

3.3 - Edit Specific Attraction

```
City : Alabama
1. Shopping
2. Sport

Attraction to Edit
1
City : Alabama

City Attraction Type Options : Culture, Shopping, Sport
Input either 1 option from the options Above Exactly

Add City Attraction Type
Culture
Add Attraction's Detail
ASD
Add Attraction's Catogories
hyhyh

Operation Successfull And Saved
Press any key to continue . . .
```

After user input Choice 3, User will be showed the attraction that contained in the city,

After user input the choice of attraction to edit, user can update all the information of the particular attraction.

Success Message will be out if all changes is acceptable.

All changes will be save to data.txt

3.4 - Add new attraction to the specific City

```
City : Alabama

1 --->    To Delete Specific Attraction
2 --->    To Delete All Attraction
3 --->    To Edit Specific Attraction
4 --->    To Add New Attraction

4

City : Alabama

City Attraction Type Options : Culture, Shopping, Sport
Input either 1 option from the options Above Exactly

Add City Attraction Type
Shopping
Add Attraction's Detail
S
Add Attraction's Catogories
F

Operation Successfull And Saved
Press any key to continue . . .
```

After user input Choice 4, user need to add the new attraction details.

After user input data required,
Success Message will be out if all changes is acceptable.

All changes will be save to data.txt

ADMIN MODE - 4 - Edit Flight


```
1.  Add new City
2.  Remove Existing City
3.  Edit Existing City & Attraction
4.  Edit Flight
4
Edit City's Flight

1. Alabama
2. Alaska
3. Arizona
4. Arkansas
5. Connecticut
6. California
7. Colorado
8. Delaware
1
1 - Connected      0 - Not Connected
Is Alabama connected with Alabama city 0
1 - Connected      0 - Not Connected
Is Alabama connected with Alaska city 0
```

User need to input the city of flight to edit.

Then, user required to update all flight connection of all the city with the city that tobe edit.

```
1 - Connected      0 - Not Connected
Is Alabama connected with Arizona city 0
1 - Connected      0 - Not Connected
Is Alabama connected with Arkansas city 0
1 - Connected      0 - Not Connected
Is Alabama connected with Connecticut city 0
1 - Connected      0 - Not Connected
Is Alabama connected with California city 0
1 - Connected      0 - Not Connected
Is Alabama connected with Colorado city 0
1 - Connected      0 - Not Connected
Is Alabama connected with Delaware city 0
Success
Press any key to continue . . .
```



After all flight connection is updated, Success Message will be out.

All changes will be save to fff.txt.

QUIT PROGRAM

```
Tourist Information System
Please Enter the no. for choose the option,

Enter 911 to Quit Program,
Enter 100 to Check Flight,
Enter 101 to Administration

1. Alabama
2. Alaska
3. Arizona
4. Arkansas
5. Alibaba
6. Connecticut
7. California
8. Colorado
9. Delaware

911_
```

User required to enter 911 to quit program.