



Map corners

TL




A 10x10 grid map with a black border. The interior is mostly white, with a black shape in the bottom-left quadrant consisting of a 2x2 block and a single cell to its right.

TR




A 10x10 grid map with a black border. The interior is mostly black, with a white shape in the top-right quadrant consisting of a 2x2 block and a single cell to its left.

BL



A 10x10 grid map with a black border. The interior is mostly black, with a white shape in the bottom-left quadrant consisting of a 2x2 block and a single cell to its left.


BR



A 10x10 grid map with a black border. The interior is mostly black, with a white shape in the top-right quadrant consisting of a 2x2 block and a single cell to its left.

Thymio


F



A 10x10 grid map with a black border. The interior is mostly black, with a white shape in the top-left quadrant consisting of a 2x2 block and a single cell to its left.

B

Objective



A 10x10 grid map with a black border. The interior is mostly black, with a white shape in the top-left quadrant consisting of a 2x2 block and a single cell to its left.