

Gross Profit Margin

1.4%

Gross Profit

₹ 2.1M

Revenue

₹ 142M

year

2017

2018

2019

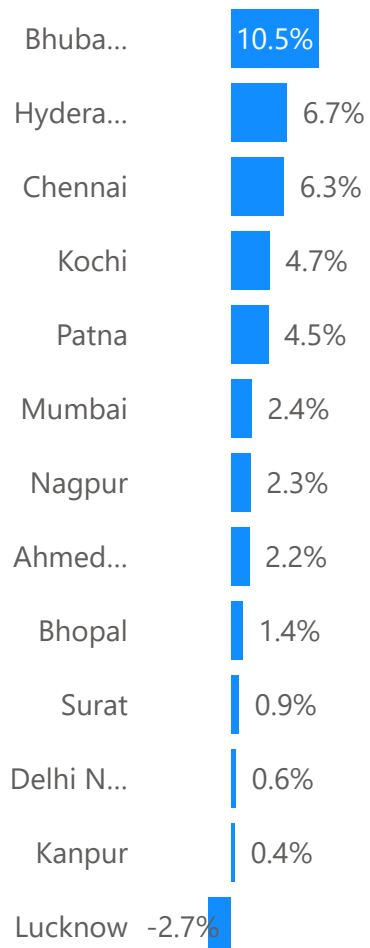
2020

cy_date

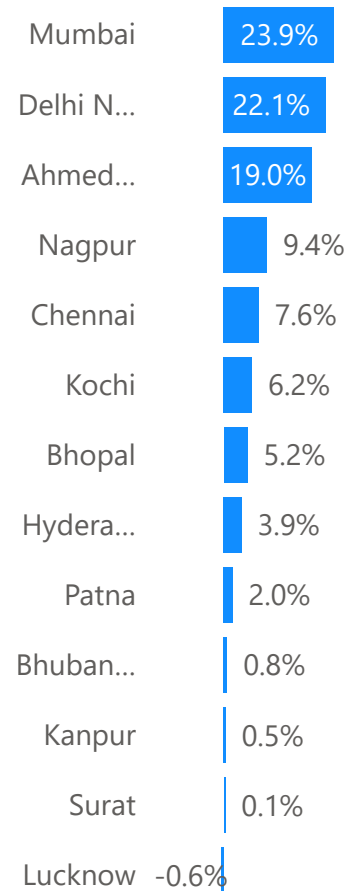
January 20

February 20

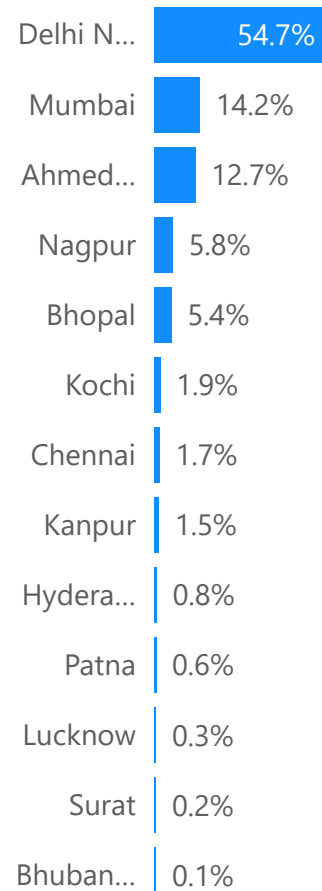
Profit % by Markets



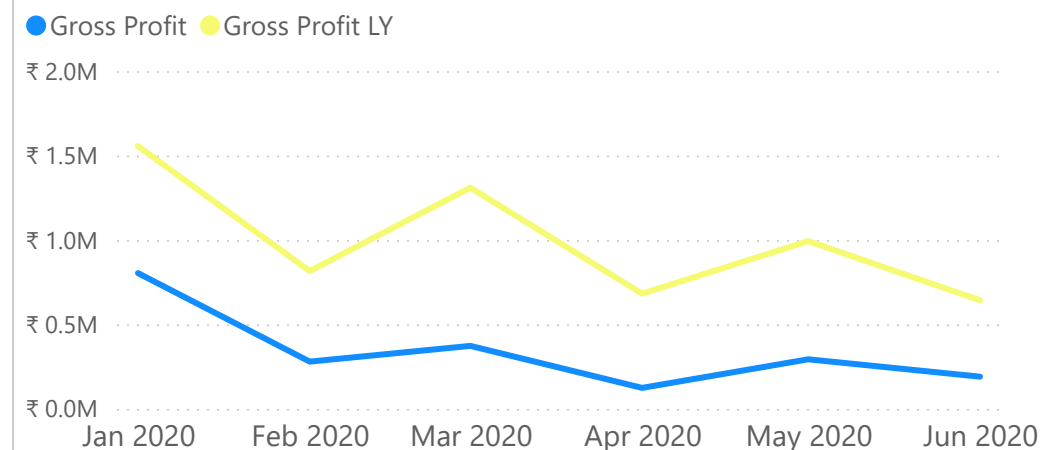
Profit Contribution % by Markets



Revenue Contribution % by Markets



Gross Profit Trend



Customer Name	Revenue	Revenue Contribute %	Profit Margin Contribute %	Profit Margin %
Excel Stores	₹ 8M	5.6%	12.5%	3.3%
Surge Stores	₹ 4M	2.8%	11.9%	6.2%
Electricalsara Stores	₹ 66M	46.2%	11.9%	0.4%
Info Stores	₹ 5M	3.6%	7.8%	3.2%
Acclaimed Stores	₹ 3M	2.2%	6.1%	4.0%
Total	₹ 142M	100.0%	100.0%	1.4%