

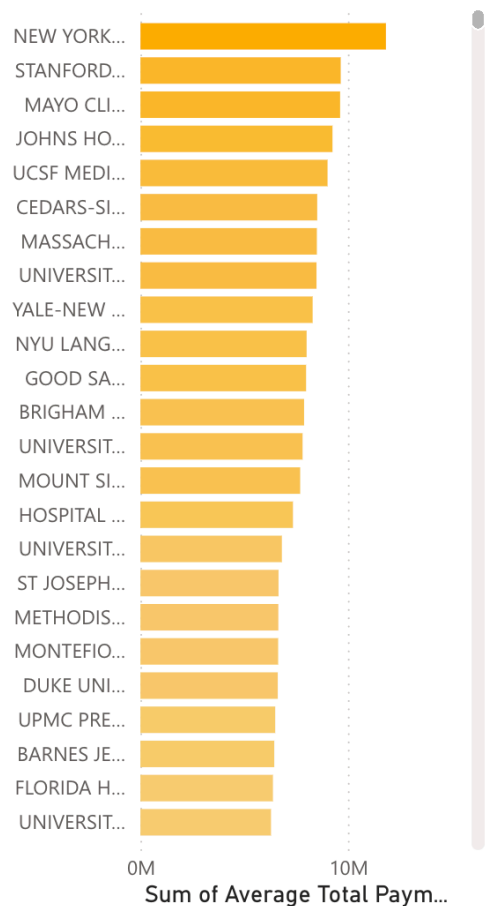
# MEDICARE 2017 CHARGES DASHBOARD



Sum of Average Total Payments and Sum of Average Medicare Payments by Provider Name

Sum of Average ... 0.00M 11.83M

Provider Name



12.01bn

Average Covered Charges

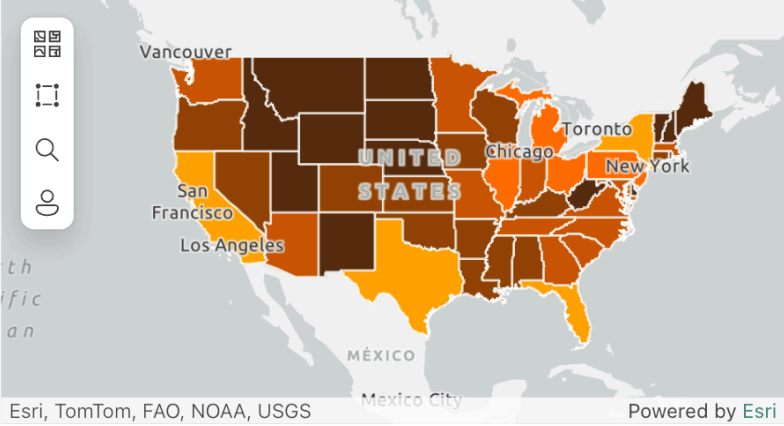
2.32bn

Average Medicare Payments

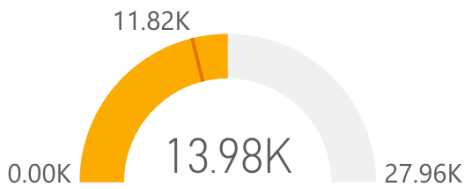
2.74bn

Average Total Payments

Sum of Average Total Payments and Sum of Average Total Payments by Provider State



Average of Average Total Payments and Average of Average Medicare Payments



Provider State

AK	FL	LA	NC	OK	VA
AL	GA	MA	ND	OR	VT
AR	HI	MD	NE	PA	WA
AZ	IA	ME	NH	RI	WI
CA	ID	MI	NJ	SC	WV
CO	IL	MN	NM	SD	WY
CT	IN	MO	NV	TN	
DC	KS	MS	NY	TX	
DE	KY	MT	OH	UT	