

PIZZA SHOP
ANALYSIS

Pizza Name
All

Category
All

Size
All

1/1/2015 12/31/2015

Overview

Correlation and
Frequency

Single and
Multiple Order

\$818K

TOTAL REVENUE

50K

TOTAL QUANTITY

21K

TOTAL ORDER

2.32

AVG PIZZA PER ORDER

\$38.31

AVG ORDER VALUE

Total Revenue by Month



Total Revenue by DayOfWeek

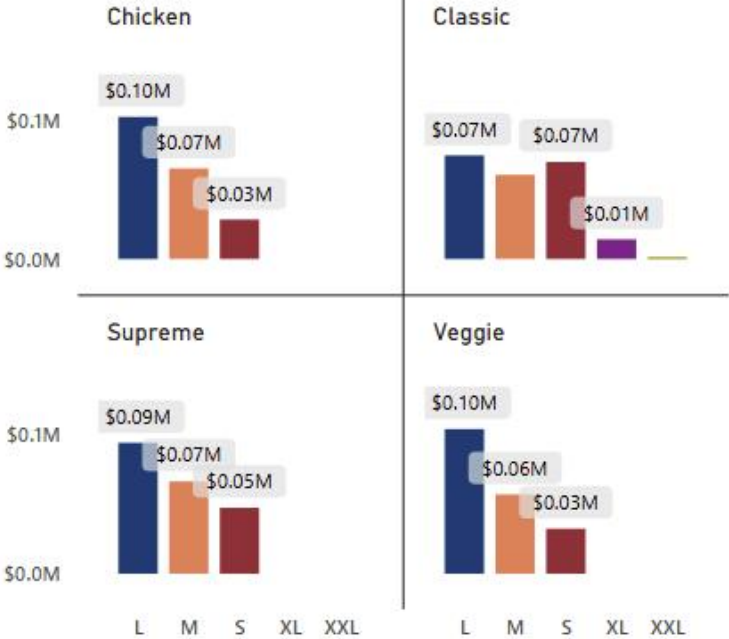


Total Quantity

Total Revenue

Total Order

Size and Category by Metrics



Pizza Name by Quantity and Revenue

Name	Pizza_id	Category	Size	Total Quantity	Total Revenue
The Greek Pizza	the_greek_xxl	Classic	XXL	28	\$1,007
The Green Garden Pizza	green_garden_l	Veggie	L	95	\$1,924
The Chicken Alfredo Pizza	ckn_alfredo_s	Chicken	S	96	\$1,224
The Calabrese Pizza	calabrese_s	Supreme	S	99	\$1,213
The Mexicana Pizza	mexicana_s	Veggie	S	162	\$1,944
The Chicken Alfredo Pizza	ckn_alfredo_l	Chicken	L	188	\$3,901
The Italian Vegetables Pizza	ital_veggie_l	Veggie	L	190	\$3,990
The Italian Supreme Pizza	ital_supr_s	Supreme	S	196	\$2,450

PIZZA SHOP
ANALYSIS

Pizza Name
All

Category
All

Size
All

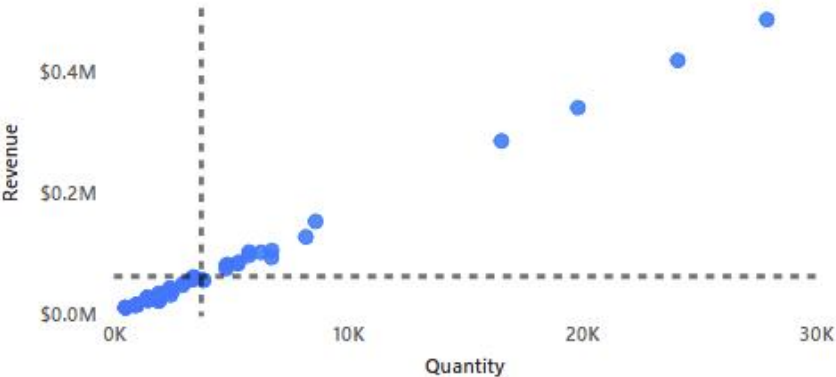
1/1/2015 12/31/2015

Overview

Correlation and
Frequency

Single and
Multiple Order

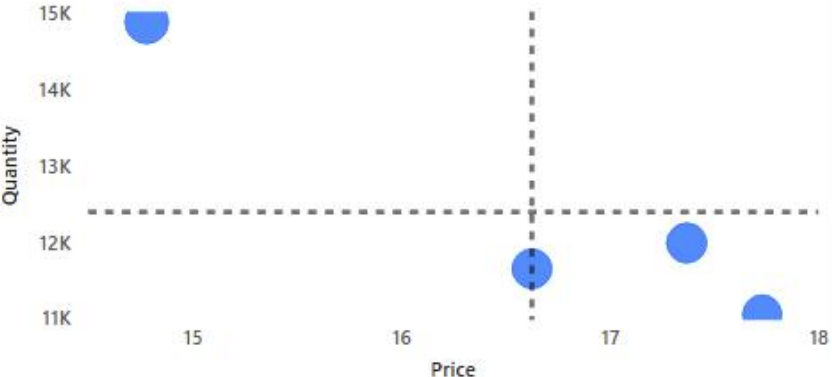
Quantity and Revenue by Ingredients



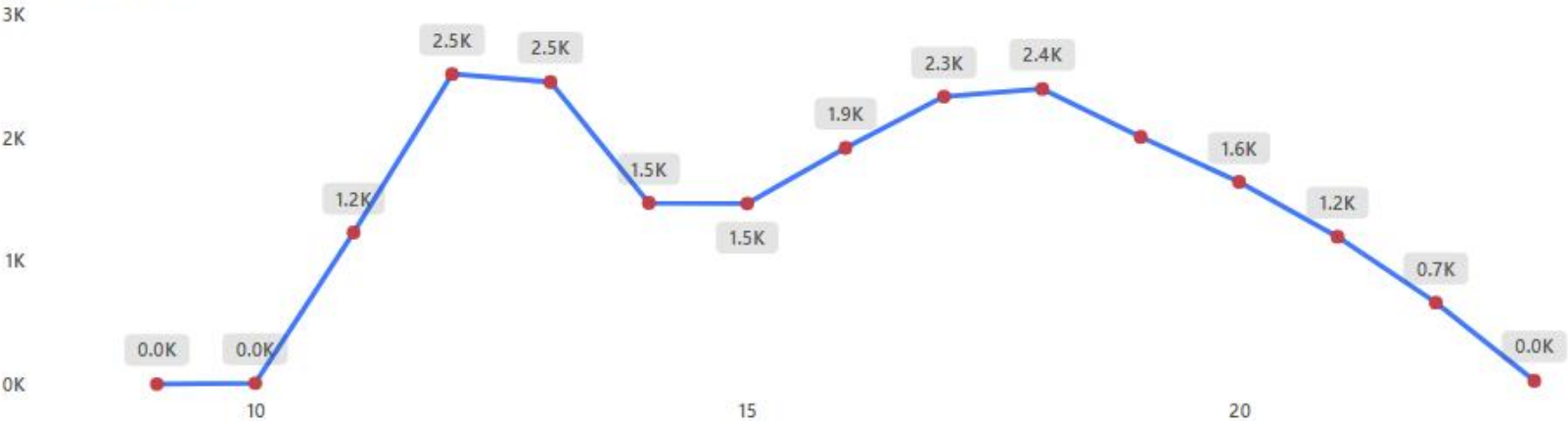
1.00
Quantity and Revenue
correlation for Ingredients

-0.95
Price and Quantity
correlation for Category

Price, Quantity and Order by Category



Total Order by Hour



23.34
Average Time (Minute)
Between Order

PIZZA SHOP ANALYSIS

Pizza Name

All

Category

All

Size

All

1/1/2015

12/31/2015

Overview

Correlation and
Frequency

Single and
Multiple Order

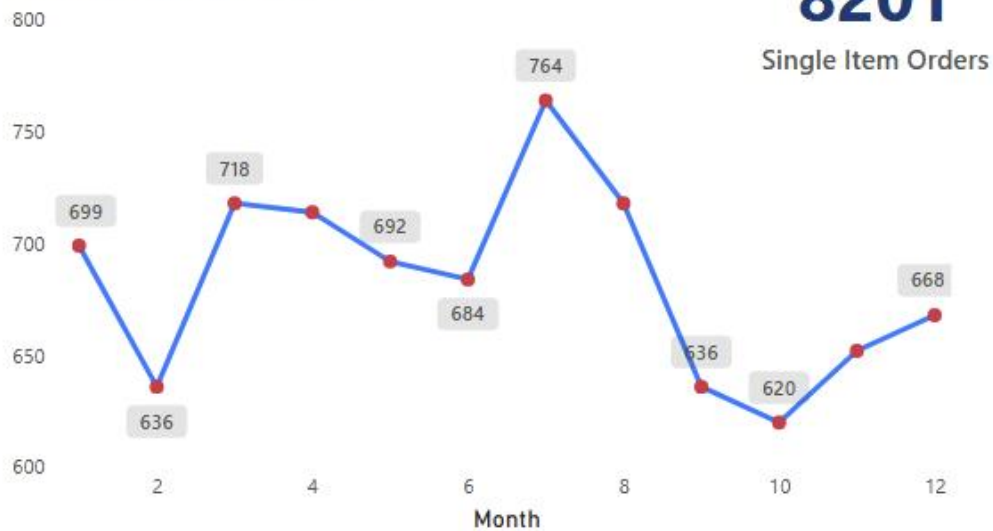
Single Item and Multiple Item Order Distribution



Single Item and Multiple Item by Category



Single Item Orders by Month



Multiple Item Orders by Month

