

Overall Response Time Summary

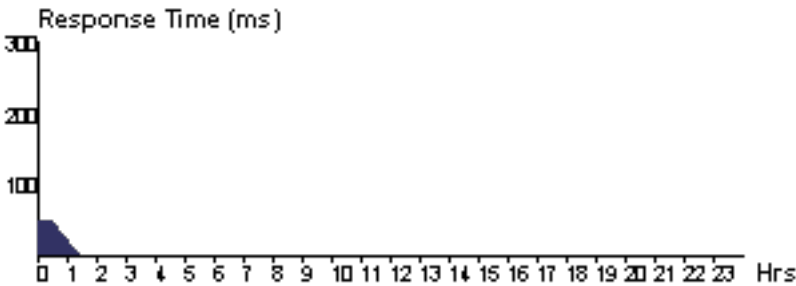
	Avg (ms)	Min (ms)	Max (ms)
Overall response time:	172.73	39.05	370.27
Data Center processing time:	8.27	0.13	33.21

Response Time by Region

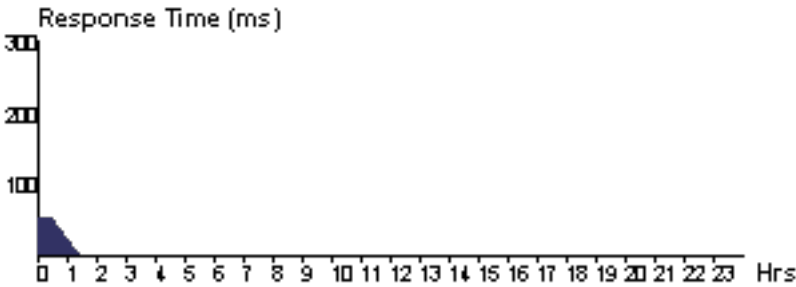
Userbase	Avg (ms)	Min (ms)	Max (ms)
UB1	51.38	40.27	64.01
UB2	55.81	39.05	69.63
UB3	51.36	40.26	64.01
UB4	301.18	224.77	370.27
UB5	303.31	241.26	355.26
UB6	210.70	143.26	264.21

User Base Hourly Response Times

UB1

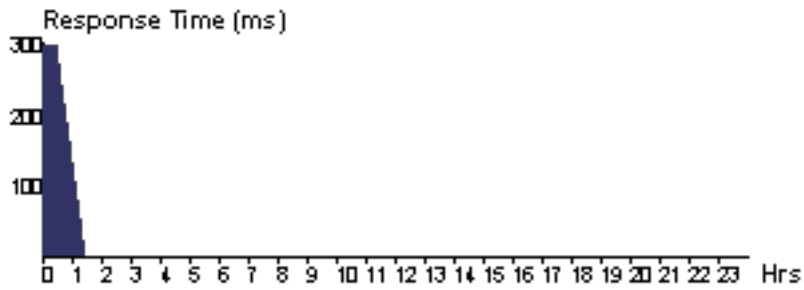
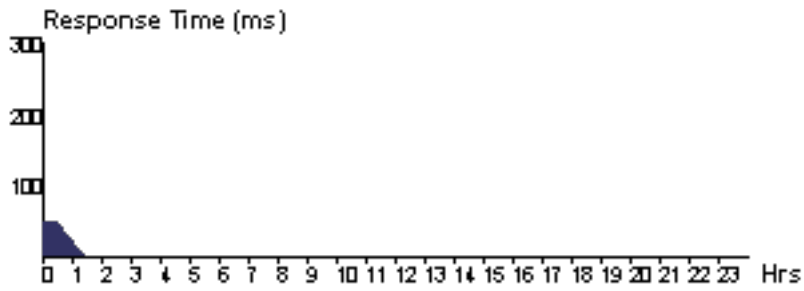


UB2

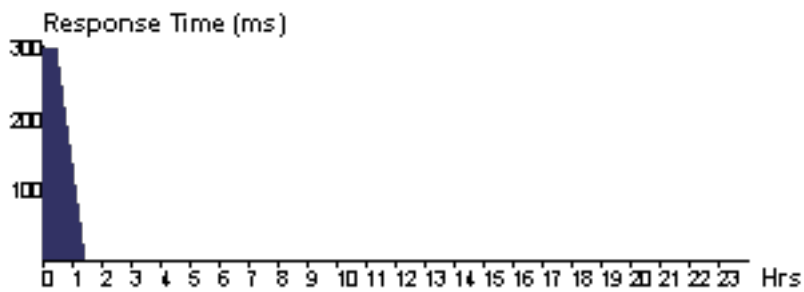


UB3

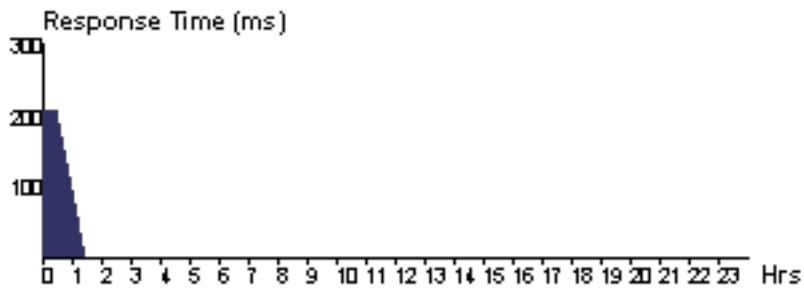
UB4



UB5



UB6



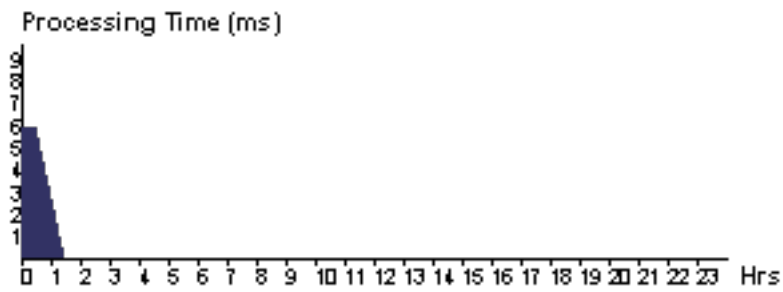
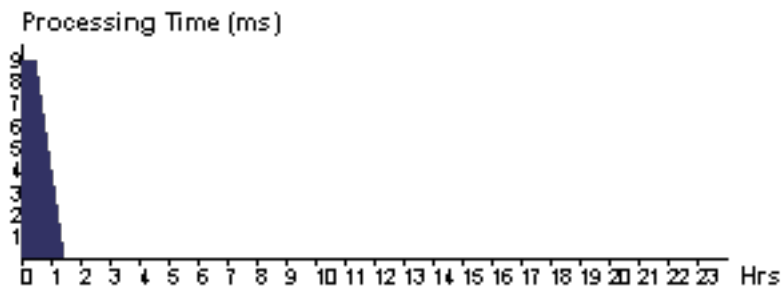
## Data Center Request Servicing Times

Data Center	Avg (ms)	Min (ms)	Max (ms)
DC1	9.61	0.21	33.21
DC2	6.28	0.69	13.81
DC3	1.51	0.13	2.75

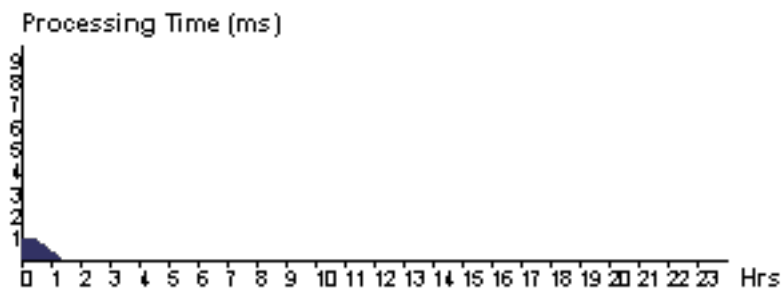
## Data Center Hourly Average Processing Times

DC1

DC2

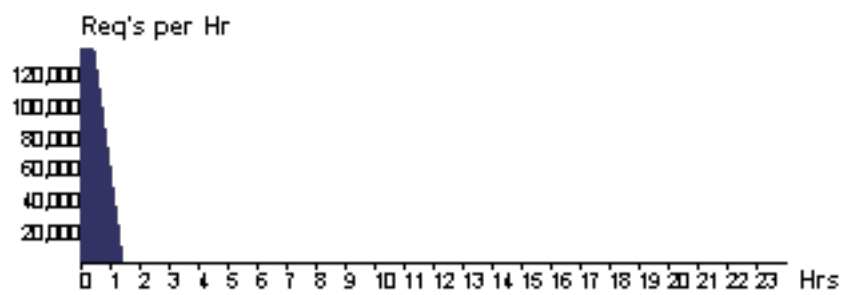


DC3

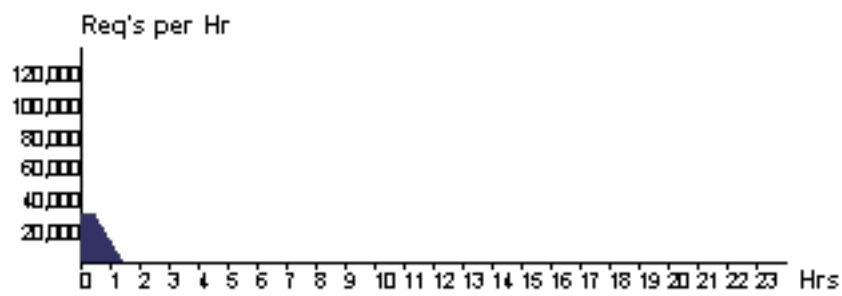


Data Center Hourly Loading

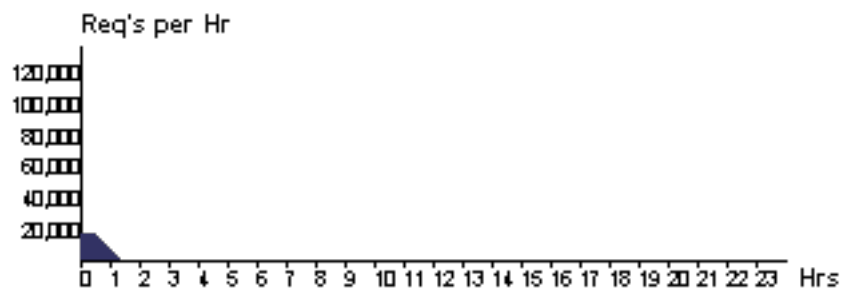
DC1



DC2



DC3



## Cost

Total Virtual Machine Cost (\$):	1.51
Total Data Transfer Cost (\$):	1.95
Grand Total: (\$)	3.45

Data Center	VM Cost \$	Data Transfer Cost \$	Total \$
DC2	0.50	0.32	0.83
DC1	0.50	1.43	1.94
DC3	0.50	0.19	0.69