

Filter By City

All

Filter By Room Type

All

Revenue

1.69bn



0.00

DSRN

2.53K



0.00

RevPar

7.34K



0.00

Realisation

70.14%



0.00

ADR

12.70K



0.00

Occupancy %

57.79%

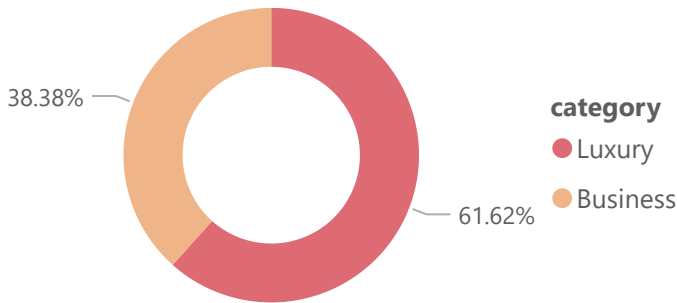


0.00

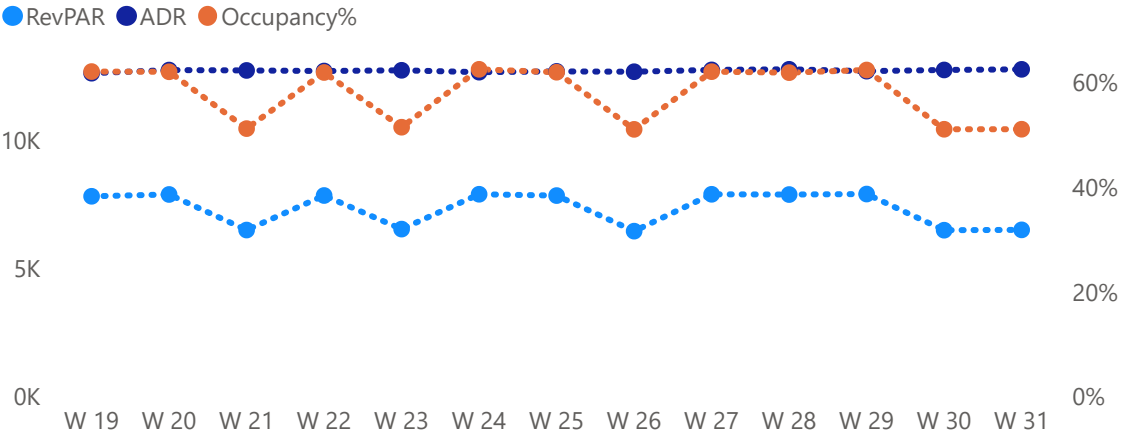
% Values in bottom are Week on Week Change

day_type	RevPAR	Occupancy%	ADR	Realisations%
Weekday	7,082.53	55.85%	12,682.41	69.94%
Weekend	7,971.63	62.64%	12,725.49	70.59%
Total	7,336.56	57.79%	12,695.75	70.14%

% Revenue by category



Trend by Key Metrics



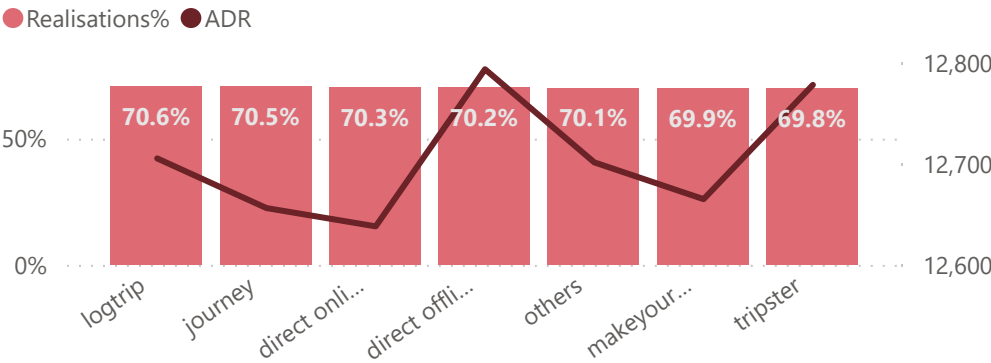
Property by Key Mtric

property_id	property_name	city	Revenue	RevPAR	Occupancy%	ADR	DSRN	DBRN	DURN	Realisations%	Cancellation%	Avg Rating
16558	Atliq Grands	Delhi	36M	7,525	65.81%	11,436	52.00	34.22	23.96	70.01%	25.08%	4.25
16559	Atliq Exotica	Mumbai	117M	10,629	65.85%	16,141	121.00	79.68	56.09	70.39%	24.63%	4.32
16560	Atliq City	Delhi	54M	6,281	53.61%	11,714	95.00	50.93	36.26	71.20%	24.03%	3.01
16561	Atliq Blu	Delhi	57M	8,612	65.66%	13,115	73.00	47.93	33.48	69.85%	25.56%	4.28
16562	Atliq Bay	Delhi	56M	6,254	53.40%	11,712	98.00	52.33	36.29	69.34%	25.24%	3.07
16563	Atliq Palace	Delhi	88M	8,269	66.25%	12,480	117.00	77.52	54.27	70.02%	25.19%	4.27
17558	Atliq Grands	Mumbai	74M	7,953	53.60%	14,839	102.00	54.67	38.22	69.91%	25.67%	3.05
17559	Atliq Exotica	Mumbai	93M	10,107	66.09%	15,293	101.00	66.75	47.26	70.81%	24.04%	4.32
17560	Atliq City	Mumbai	87M	7,763	53.07%	14,629	123.00	65.27	45.37	69.51%	25.12%	3.04
17561	Atliq Blu	Mumbai	73M	9,447	66.19%	14,271	85.00	56.26	39.46	70.14%	24.41%	4.30
17562	Atliq Bay	Mumbai	51M	6,803	44.86%	15,167	83.00	37.23	25.91	69.60%	25.44%	2.37
17563	Atliq Palace	Mumbai	100M	10,592	66.13%	16,016	104.00	68.78	48.60	70.67%	24.38%	4.29
17564	Atliq Seasons	Mumbai	65M	7,397	44.57%	16,597	97.00	43.23	30.52	70.59%	24.81%	2.30
18558	Atliq Grands	Hyderabad	46M	5,514	53.38%	10,331	91.00	48.57	33.87	69.73%	25.07%	3.06
18559	Atliq Exotica	Mumbai	47M	4,864	44.57%	8,444	100.00	57.05	40.06	70.57%	24.33%	3.03
Total			1688M	7,337	57.79%	12,696	2,528.00	1,460.87	1,024.64	70.14%	24.84%	3.62

<

>

Realisations% and ADR by booking_platform



RevPAR-Revenue per available room | DSRN - Daily sellable room nights | ADR - Average Daily Rate | DBRN - Daily Booked Room Nights | DURN - Daily Utilized Room Nights