



d01

Recursion and higher-order functions

42 staff pedago@staff.42.fr
nate alafouas@student.42.fr

Abstract: This is the subject for d01 of the OCaml pool.

Contents

I	Ocaml piscine, general rules	2
II	Day-specific rules	4
III	Foreword	6
IV	Exercise 00: Eat, sleep, X, repeat.	7
V	Exercise 01: Say what again?	8
VI	Exercise 02: On that day, mankind received a grim reminder.	9
VII	Exercise 03: Let's do some weird Japanese stuff.	11
VIII	Exercise 04: BWAAAAAAAAAAAAH!	12
IX	Exercise 05: Bazinga!	13
X	Exercise 06: It goes round and round...	15
XI	Exercise 07: ...until it stops.	16
XII	Exercise 08: Some sums sum some.	17
XIII	Exercise 09: Have some German pie!	18

Chapter I

Ocaml piscine, general rules

- Every output goes to the standard output, and will be ended by a newline, unless specified otherwise.
- The imposed filenames must be followed to the letter, as well as class names, function names and method names, etc.
- Unless otherwise explicitly stated, the keywords `open`, `for` and `while` are forbidden. Their use will be flagged as cheating, no questions asked.
- Turn-in directories are `ex00/`, `ex01/`, ..., `exn/`.
- You must read the examples thoroughly. They can contain requirements that are not obvious in the exercise's description.
- Since you are allowed to use the `OCaml` syntaxes you learned about since the beginning of the piscine, you are not allowed to use any additional syntaxes, modules and libraries unless explicitly stated otherwise.
- The exercises must be done in order. The graduation will stop at the first failed exercise. Yes, the old school way.
- Read each exercise FULLY before starting it ! Really, do it.
- The compiler to use is `ocaml-opt`. When you are required to turn in a function, you must also include anything necessary to compile a full executable. That executable should display some tests that prove that you've done the exercise right.
- Remember that the special token `;;` is only used to end an expression in the interpreter. Thus, it must never appear in any file you turn in. Anyway, the interpreter is a powerful ally, learn to use it at its best as soon as possible !
- The subject can be modified up to 4h before the final turn-in time.
- In case you're wondering, no coding style is enforced during the `OCaml` piscine. You can use any style you like, no restrictions. But remember that a code your peer-

evaluator can't read is a code she or he can't grade. As usual, big functions is a weak style.

- You will NOT be graded by a program, unless explicitly stated in the subject. Therefore, you are afforded a certain amount of freedom in how you choose to do the exercises. Anyway, some piscine day might explicitly cancel this rule, and you will have to respect directions and outputs perfectly.
- Only the requested files must be turned in and thus present on the repository during the peer-evaluation.
- Even if the subject of an exercise is short, it's worth spending some time on it to be absolutely sure you understand what's expected of you, and that you did it in the best possible way.
- By Odin, by Thor ! Use your brain !!!

Chapter II

Day-specific rules

- Unless otherwise specified, you are **NOT** required to implement your functions with tail recursion.
- But if your function has to be implemented with tail recursion, it obviously means that it has some performance requirements. As such, functions which run slower than $O(n)$ (linear time) will get no points.
- Some of the exercises require heavy calculations, which means it's okay if some of your functions are slow.
- For the same reason, you cannot have points deducted if your code causes a stack overflow.
- However, any infinite recursion means no points for the exercise.
- Any use of `while` and/or `for` is cheating, no questions asked.
- Unless otherwise specified, the exercises you turn in must fit in **ONE (1)** top-level `let` definition. Use nested definitions and be clever.
- Today's exercises make you write one (or several) functions, but you are required to turn in a **full** working program for each exercise. That means each file you turn in must include one `let` definition for the exercise you're solving and a `let ()` definition to define a full program with sufficient examples to prove that you have solved the exercise correctly. The examples I'm giving you in the subject usually aren't sufficient. If there's no example to prove a feature is working, the feature is considered non-functional.
- Unless otherwise specified, you cannot use any function from the standard library to solve your exercise. However, you are free to use whatever function you want and see fit to use in the `let ()` definition for your examples. As long as you don't have to compile an external library, you can use it.
- Though they are also functions, all operators are allowed. Operators are surrounded with parentheses in the Pervasives module's documentation.

- Do use your brains. **PLEASE**. For your own sake, think before you make an idiot out of yourself on the forum.

Chapter III

Foreword


Look at the picture before reading this title.



Please note that “I got stuck in an infinite loop while reading the foreword” is not a valid excuse not to do the exercises. You will be bitchslapped if you try to use that excuse, because you tried to be funny. And you are not.

Chapter IV

Exercise 00: Eat, sleep, X, repeat.

	Exercise 00
It turns out everything is about X. I love X. Don't you?	
Turn-in directory : <i>ex00/</i>	
Files to turn in : repeat_x.ml	
Allowed functions : (^)	
Remarks : n/a	

You will write a function named `repeat_x`, which takes an `int` argument named `n` and returns a string containing the character 'x' repeated `n` times.

Obviously, your function's type will be `int -> string`.


If the argument given to the function is negative, the function must return "Error".

Example:

```
# repeat_x (-1);;
- : string = "Error"
# repeat_x 0;;
- : string = ""
# repeat_x 1;;
- : string = "x"
# repeat_x 2;;
- : string = "xx"
# repeat_x 5;;
- : string = "xxxxx"
```


Chapter V

Exercise 01: Say what again?

	Exercise 01
I dare you, I double dare you.	
Turn-in directory : <i>ex01/</i>	
Files to turn in : <code>repeat_string.ml</code>	
Allowed functions : None	
Remarks : n/a	

You will write a function named `repeat_string` which takes two arguments:

- A string named `str`
- An integer named `n`

The function will, of course, return `str` repeated `n` times. It must be possible to omit `str`, and if you do so your function must behave like `repeat_x` as stated in the previous exercise. Your function's type will be `?str:string -> int -> string`.


If the argument given to the function is negative, the function must behave like `repeat_x` as stated in the previous exercise.

Example:

```
# repeat_string (-1);;
- : string = "Error"
# repeat_string 0;;
- : string = ""
# repeat_string ~str:"Toto" 1;;
- : string = "Toto"
# repeat_string 2;;
- : string = "xx"
# repeat_string ~str:"a" 5;;
- : string = "aaaaa"
# repeat_string ~str:"what" 3;;
- : string = "whatwhatwhat"
```

Chapter VI

Exercise 02: On that day, mankind received a grim reminder.

	Exercise 02
A tribute to a person named Ackermann. Not the one from Attack on Titan, nor Hackerman the greatest hacker of all times, sadly.	
Turn-in directory : <i>ex02/</i>	
Files to turn in : ackermann.ml	
Allowed functions : None	
Remarks : n/a	

You will write a function named **ackermann**, which will be an implementation of the Ackermann function. The Ackermann function is defined as follows:

$$A(m, n) = \begin{cases} n + 1 & \text{if } m = 0 \\ A(m - 1, 1) & \text{if } m > 0 \text{ and } n = 0 \\ A(m - 1, A(m, n - 1)) & \text{if } m > 0 \text{ and } n > 0 \end{cases}$$

If any argument given to the function is negative, the function must return -1. Obviously, your function's type will be `int -> int -> int`. Don't forget to look up who Wilhelm Ackermann is and why this function is important in the history of computer science.

Example:


```
# ackermann (-1) 7;;
- : int = -1
# ackermann 0 0;;
- : int = 1
# ackermann 2 3;;
- : int = 9
# ackermann 4 1;; (* This may take a while. Don't worry. *)
- : int = 65533
```



This function is very heavy to compute and will cause a stack overflow if given unreasonable input. Remember, this is expected.

Chapter VII

Exercise 03: Let's do some weird Japanese stuff.

	Exercise 03
A tribute to Mr. Takeuchi. Not the one from Type-MOON, sadly.	
Turn-in directory : <i>ex03/</i>	
Files to turn in : tak.ml	
Allowed functions : None	
Remarks : n/a	

You will write a function named **tak**, which will be an implementation of the Tak function.

The Tak function is defined as follows:

$$tak(x, y, z) = \begin{cases} tak(tak(x - 1, y, z), tak(y - 1, z, x), tak(z - 1, x, y)) & \text{if } y < x \\ z & \text{otherwise} \end{cases}$$


Obviously, your function's type will be `int -> int -> int -> int`. Don't forget to look up who Takeuchi Ikuo is and why this function is important in the history of computer science.

Example:

```
# tak 1 2 3;;
- : int = 3
# tak 5 23 7;;
- : int = 7
# tak 9 1 0;;
- : int = 1
# tak 1 1 1;;
- : int = 1
# tak 0 42 0;;
- : int = 0
# tak 23498 98734 98776;;
- : int = 98776
```

Chapter VIII

Exercise 04: BWAAAAAAAAAAAH!

	Exercise 04
A tribute to Fibonacci. Not the pasta, sadly.	
Turn-in directory : <i>ex04/</i>	
Files to turn in : <code>fibonacci.ml</code>	
Allowed functions : <code>None</code>	
Remarks : <code>n/a</code>	

You will write a function named `fibonacci`, which will be an implementation of the Fibonacci sequence. However, your implementation will be tail-recursive. **No tail recursion, no points.** The Fibonacci sequence is defined as follows:

$$F(n) = \begin{cases} 0 & \text{if } n = 0 \\ 1 & \text{if } n = 1 \\ F(n-2) + F(n-1) & \text{if } n > 1 \end{cases}$$

If given a negative argument, your function will return `-1`. Obviously, your function's type will be `int -> int`. It's okay not to know about Fibonacci, but you should at least look up why this sequence is important in the history and mathematics and art, and what kind of number it generates, and what the fuck rabbits have to do with all that.


```
# fibonacci (-42);;
- : int = -1
# fibonacci 1;;
- : int = 1
# fibonacci 3;;
- : int = 2
# fibonacci 6;;
- : int = 8
```



Remember that if your function uses more than one top-level `let` definition, you will get no points from this exercise. Also the function must be tail recursive.

Chapter IX

Exercise 05: Bazinga!

	Exercise 05
A tribute to Mr. Hofstadter. Not Leonard, sadly.	
Turn-in directory : <i>ex05/</i>	
Files to turn in : <code>hofstadter_mf.ml</code>	
Allowed functions : <code>None</code>	
Remarks : <code>n/a</code>	

You will write two functions named `hfs_f` and `hfs_m`, which will be an implementation of the Hofstadter Female and Male sequences. The Hofstadter Female and Male sequences are defined as follows:

$$F(n) = \begin{cases} 1 & \text{if } n = 0 \\ n - M(F(n-1)) & \text{if } n > 0 \end{cases} \quad M(n) = \begin{cases} 0 & \text{if } n = 0 \\ n - F(M(n-1)) & \text{if } n > 0 \end{cases}$$

If given a negative argument, your functions must return `-1`. In case you could not guess, the type of your functions will be `int -> int`. Of course, don't forget to look up who Douglas Hofstadter is, and watch an episode of The Big Bang Theory if you never have.


```
# hfs_m 0;;
- : int = 0
# hfs_f 0;;
- : int = 1
# hfs_m 4;;
- : int = 2
# hfs_f 4;;
- : int = 3
```



Obviously, each sequence must be implemented only once. Implementing them more than once means you have failed the exercise.

Chapter X

Exercise 06: It goes round and round...

	Exercise 06
Merry-go-round	
Turn-in directory : <i>ex06/</i>	
Files to turn in : <i>iter.ml</i>	
Allowed functions : <i>None</i>	
Remarks : <i>n/a</i>	

You will write a function which takes three arguments: a function of type `int -> int`, a start argument and a number of iterations. This function is really simple:

$$iter(f, x, n) = \begin{cases} x & \text{if } n = 0 \\ f(x) & \text{if } n = 1 \\ f(f(x)) & \text{if } n = 2 \\ \dots \text{and so on.} \end{cases}$$

This time I'm not giving you the exact function definition; I could, but then the exercise would be too easy and you haven't been thinking hard enough today.


If `n` is negative, your function will return `-1`. Its type will be `(int -> int) -> int -> int -> int`.

Example:

```
# iter (fun x -> x * x) 2 4;;
- : int = 65536
# iter (fun x -> x * 2) 2 4;;
- : int = 32
```


Chapter XI

Exercise 07: ...until it stops.

	Exercise 07
Everything that has a beginning has an end, Mr Anderson.	
Turn-in directory : <i>ex07/</i>	
Files to turn in : converges.ml	
Allowed functions : None	
Remarks : n/a	

You will write a function named **converges** which takes the same arguments as **iter** but returns **true** if the function reaches a fixed point in the number of iterations given to **converges** and false otherwise. Its type will be `('a -> 'a) -> 'a -> int -> bool`.

A fixed point is an x for which $x = f(x)$. If you want more information, well, look it up.

Example:


```
# converges (( * ) 2) 2 5;;
- : bool = false
# converges (fun x -> x / 2) 2 3;;
- : bool = true
# converges (fun x -> x / 2) 2 2;;
- : bool = true
```



What is 'a? Wait for Victor to explain that to you tomorrow. Remember to pronounce "alpha", not "quote a". Nobody would understand and you would sound stupid.

Chapter XII

Exercise 08: Some sums sum some.

	Exercise 08
A tribute to a sum. Not Sum 41, sadly.	
Turn-in directory : <i>ex08/</i>	
Files to turn in : ft_sum.ml	
Allowed functions : None	
Remarks : n/a	

Starting from now we're going to do some maths, for a change. You've seen some math before in your life, right? We're going to do a summation function, named **ft_sum**, which works like Σ . If you don't know what the big scary symbol which looks like an E is, it's called a *sigma* and you can look it up. Your function will select the following arguments:

1. An expression to add: since its value usually depends on the index, that means it will be a function taking the index as parameter,
2. The index's lower bound of summation,
3. The index's upper bound of summation.

Your function's type will be: `(int -> float) -> int -> int -> float`, and it will be **tail-recursive**. No tail recursion, no points. For example, the following expression:


$$\sum_{i=1}^{10} i^2$$

Will be computed using your function as:

```
# ft_sum (fun i -> float_of_int (i * i)) 1 10;;  
- : float = 385.
```

Chapter XIII

Exercise 09: Have some German pie!

	Exercise 09
Ach ja have some pie!	
Turn-in directory : <i>ex09/</i>	
Files to turn in : <i>leibniz_pi.ml</i>	
Allowed functions : <i>atan</i>	
Remarks : <i>n/a</i>	

Now that you can do a summation, we're going to use your skills to compute π . To do that we'll be using Leibniz's formula, which is fairly easy to understand:

$$\pi = 4 \times \sum_{i=0}^{\infty} \frac{(-1)^i}{2i+1}$$

I saw you freak before even **trying** to read the formula ! Come on, do it ! it is **NOT** difficult, you just don't believe in yourself enough.

Of course you can't really go to infinity, only Chuck Norris can, and he did twice. That means we'll stop when we'll reach a minimal delta. A delta is a gap between your computed value and π 's real value. To compute your delta, the reference value to use is: $\pi = 4 \times \arctan 1$.

Your function will return the number of iterations needed to reach a minimum delta, which will be given to your function as argument. If the given delta is negative, your function will return -1. Its type will be `float -> int`, and it will be named `leibniz_pi`. Your function **must** be tail-recursive. No tail recursion, no points.

Enough for a day. You can grab a drink and chill.